EUCLIDEAN DISTANCE GEOMETRY AND APPLICATIONS

LEO LIBERTI*, CARLILE LAVOR†, NELSON MACULAN‡, AND ANTONIO MUCHERINO§

Abstract. Euclidean distance geometry is the study of Euclidean geometry based on the concept of distance. This is useful in several applications where the input data consists of an incomplete set of distances, and the output is a set of points in Euclidean space that realizes the given distances. We survey some of the theory of Euclidean distance geometry and some of its most important applications, including molecular conformation, localization of sensor networks and statics.

Key words. Matrix completion, bar-and-joint framework, graph rigidity, inverse problem, protein conformation, sensor network.

AMS subject classifications. 51K05, 51F15, 92E10, 68R10, 68M10, 90B18, 90C26, 52C25, 70B15, 91C15.

1. Introduction. In 1928, Menger gave a characterization of several geometric concepts (e.g. congruence, set convexity) in terms of distances [159]. The results found by Menger, and eventually completed and presented by Blumenthal [30], originated a body of knowledge which goes under the name of *Distance Geometry* (DG). This survey paper is concerned with what we believe to be the fundamental problem in DG:

DISTANCE GEOMETRY PROBLEM (DGP). Given an integer K > 0 and a simple undirected graph G = (V, E) whose edges are weighted by a nonnegative function $d: E \to \mathbb{R}_+$, determine whether there is a function $x: V \to \mathbb{R}^K$ such that:

$$\forall \{u, v\} \in E \quad ||x(u) - x(v)|| = d(\{u, v\}). \tag{1.1}$$

Throughout this survey, we shall write x(v) as x_v and $d(\{u,v\})$ as d_{uv} or d(u,v); moreover, norms $\|\cdot\|$ will be Euclidean unless marked otherwise (see [61] for an account of existing distances).

Given the vast extent of this field, we make no claim nor attempt to exhaustiveness. This survey is intended to give the reader an idea of what we believe to be the most important concepts of DG, keeping in mind our own particular applicationoriented slant (i.e. molecular conformation).

The function x satisfying (1.1) is also called a *realization* of G in \mathbb{R}^K . If H is a subgraph of G and \bar{x} is a realization of H, then \bar{x} is a *partial* realization of G. If G is a given graph, then we sometimes indicate its vertex set by V(G) and its edge set by E(G).

We remark that, for Blumenthal, the fundamental problem of DG was what he called the "subset problem" [30, Ch. IV §36, p.91], i.e. finding necessary and sufficient conditions to decide whether a given matrix is a distance matrix (see Sect. 1.1.3). Specifically, for Euclidean distances, necessary conditions were (implicitly) found by Cayley [41], who proved that five points in \mathbb{R}^3 , four points on a plane and three points on a line will have zero Cayley-Menger determinant (see Sect. 2). Some sufficient

^{*}LIX, École Polytechnique, 91128 Palaiseau, France. E-mail: liberti@lix.polytechnique.fr.

[†]Dept. of Applied Math. (IMECC-UNICAMP), University of Campinas, 13081-970, Campinas - SP, Brazil. E-mail: clavor@ime.unicamp.br.

[‡]Federal University of Rio de Janeiro (COPPE-UFRJ), C.P. 68511, 21945-970, Rio de Janeiro - RJ, Brazil. E-mail: maculan@cos.ufrj.br.

[§]IRISA, Univ. of Rennes I, France. E-mail: antonio.mucherino@irisa.fr.

conditions were found by Menger [160], who proved that it suffices to verify that all $(K+3) \times (K+3)$ square submatrices of the given matrix are distance matrices (see [30, Thm. 38.1]; other necessary and sufficient conditions are given in Thm. 2.1). The most prominent difference is that a distance matrix essentially represents a *complete* weighted graph, whereas the DGP does not impose any structure on G. The first explicit mention we found of the DGP as defined above dates 1978:

The positioning problem arises when it is necessary to locate a set of geographically distributed objects using measurements of the distances between some object pairs. (Yemini, [241])

The explicit mention that only some object pairs have known distance makes the crucial transition from classical DG lore to the DGP. In the year following his 1978 paper, Yemini wrote another paper on the computational complexity of some problems in graph rigidity [242], which introduced the position-location problem as the problem of determining the coordinates of a set of objects in space from a sparse set of distances. This was in contrast with typical structural rigidity results of the time, whose main focus was the determination of the rigidity of given frameworks (see [232] and references therein). Meanwhile, Saxe had published a paper in the same year [196] where the DGP was introduced as the K-embeddability problem and shown to be strongly \mathbf{NP} -complete when K=1 and strongly \mathbf{NP} -hard for general K>1.

The interest of the DGP resides in the wealth of its applications (molecular conformation, wireless sensor networks, statics, data visualization and robotics among others), as well as in the beauty of the related mathematical theory. Our exposition will take the standpoint of a specific application which we have studied for a number of years, namely the determination of protein structure using Nuclear Magnetic Resonance (NMR) data. Two of the pioneers in this application of DG are Crippen and Havel [54]. A discussion about the relationship between DG and real-world problems in computational chemistry is presented in [53].

NMR data is usually presented in current DG literature as consisting of a graph whose edges are weighted with intervals, which represent distance measurements with errors. This, however, is already the result of data manipulation carried out by the NMR specialists. The actual situation is more complex: the NMR machinery outputs some frequency readings for distance values related to pairs of atom types. Formally, one could imagine the NMR machinery as a black box whose input is a set of distinct atom type pairs $\{a,b\}$ (e.g. $\{H,H\}$, $\{C,H\}$ and so on), and whose output is a set of triplets $(\{a,b\},d,q)$. Their meaning is that q pairs of atoms of type a, b were observed to have (interval) distance d within the molecule being analysed. The chemical knowledge about a protein also includes other information, such as covalent bond and angles, certain torsion angles, and so on (see [197] for definitions of these chemical terms). Armed with this knowledge, NMR specialists are able to output an interval weighted graph which represents the molecule with a subset of its uncertain distances (this process, however, often yields errors, so that a certain percentage of interval distances might be outright wrong [18]). The problem of finding a protein structure given all practically available information about the protein is not formally defined, but we name it anyway, as the Protein Structure from RAW DATA (PSRD) for future reference. Several DGP variants discussed in this survey are abstract models for the PSRD.

The rest of this survey paper is organized as follows. Sect. 1.1 introduces the mathematical notation and basic definitions. Sect. 1.2-1.3 present a taxonomy of problems in DG, which we hope will be useful in order for the reader not to get lost in

the scores of acronyms we use. Sect. 2 presents the main fundamental mathematical results in DG. Sect. 3 discusses applications to molecular conformation, with a special focus to proteins. Sect. 4 surveys engineering applications of DG: mainly wireless sensor networks and statics, with some notes on data visualization and robotics.

- 1.1. Notation and definitions. In this section, we give a list of the basic mathematical definitions employed in this paper. We focus on graphs, orders, matrices, realizations and rigidity. This section may be skipped on a first reading, and referred to later on if needed.
- 1.1.1. Graphs. The main objects being studied in this survey are weighted graphs. Most of the definitions below can be found on any standard textbook on graph theory [62]. We remark that we only employ graph theoretical notions to define paths (most definitions of paths involve an order on the vertices).
 - 1. A simple undirected graph G is a couple (V, E) where V is the set of vertices and E is a set of unordered pairs $\{u, v\}$ of vertices, called edges. For $U \subseteq V$, we let $E[U] = \{\{u, v\} \in E \mid u, v \in U\}$ be the set of edges induced by U.
 - 2. H = (U, F) is a subgraph of G if $U \subseteq V$ and $F \subseteq E[U]$. The subgraph H of G is induced by U (denoted H = G[U]) if F = E[U].
 - 3. A graph G = (V, E) is complete (or a clique on V) if $E = \{\{u, v\} \mid u, v \in V \land u \neq v\}$.
 - 4. Given a graph G = (V, E) and a vertex $v \in V$, we let $N_G(v) = \{u \in V \mid \{u, v\} \in E\}$ be the neighbourhood of v and $\delta_G(v) = \{\{u, w\} \in E \mid u = v\}$ be the star of v in G. If no ambiguity arises, we simply write N(v) and $\delta(v)$.
 - 5. We extend N_G and δ_G to subsets of vertices: given a graph G = (V, E) and $U \subseteq V$, we let $N_G(U) = \bigcup_{v \in U} N_G(v)$ be the neighbourhood of U and $\delta_G(U) = \bigcup_{v \in U} \delta_G(v)$ be the cutset induced by U in G. A cutset $\delta(U)$ is proper if $U \neq \emptyset$ and $U \neq V$. If no ambiguity arises, we write N(U) and $\delta(U)$.
 - 6. A graph G = (V, E) is connected if no proper cutset is empty.
 - 7. Given a graph G = (V, E) and $s, t \in V$, a simple path H with endpoints s, t is a connected subgraph H = (V', E') of G such that $s, t \in V'$, $|N_H(s)| = |N_H(t)| = 1$, and $|N_H(v)| = 2$ for all $v \in V' \setminus \{s, t\}$.
 - 8. A graph G = (V, E) is a *simple cycle* if it is connected and for all $v \in V$ we have |N(v)| = 2.
 - 9. Given a simple cycle C = (V', E') in a graph G = (V, E), a chord of C in G is a pair $\{u, v\}$ such that $u, v \in V'$ and $\{u, v\} \in E \setminus E'$.
 - 10. A graph G = (V, E) is *chordal* if every simple cycle C = (V', E') with |E'| > 3 has a chord.
 - 11. Given a graph G = (V, E), $\{u, v\} \in E$ and $z \notin V$, the graph G' = (V', E') such that $V' = (V \cup \{z\}) \setminus \{u, v\}$ and $E' = (E \cup \{\{w, z\} \mid w \in N_G(u) \cup N_G(v)\}) \setminus \{\{u, v\}\}$ is the edge contraction of G w.r.t. $\{u, v\}$.
 - 12. Given a graph G = (V, E), a minor of G is any graph obtained from G by repeated edge contraction, edge deletion and vertex deletion operations.
 - 13. Unless otherwise specified, we let n = |V| and m = |E|.
- **1.1.2.** Orders. At first sight, realizing weighted graphs in Euclidean spaces involves a continuous search. If the graph has certain properties, such as for example rigidity, then the number of embeddings is finite (see Sect. 3.3) and the search becomes combinatorial. This offers numerical advantages in efficiency of reliability. Since rigidity is hard to determine *a priori*, one often requires stricter conditions which are easier to verify. Most such conditions have to do with the existence of a vertex order hav-

ing special topological properties. If such orders can be defined in the input graph, the corresponding realization algorithms usually embed each vertex in turn, following the order. These orders are sometimes inherent to the application (e.g. in molecular conformation we might choose to look at the backbone order), but are more often determined, either theoretically for an infinite class of problem instances (see Sect. 3.5), or else algorithmically for a given instance (see Sect. 3.3.3).

The names of the orders listed below refer to acronyms that indicate the problems they originate from; the acronyms themselves will be explained in Sect. 1.2. Orders are defined with respect to a graph and sometimes an integer (which will turn out to be the dimension of the embedding space).

- 1. For any positive integer $p \in \mathbb{N}$, we let $[p] = \{1, \dots, p\}$.
- 2. For a set V, a total order < on V, and $v \in V$, we let $\gamma(v) = \{u \in V \mid u < v\}$ be the set of predecessors of v w.r.t. <, and let $\rho(v) = |\gamma(v)| + 1$ be the rank of v in <. We also define $\eta(v) = \{u \in V \mid v < u\}$ to be the set of successors of v w.r.t. <.
- 3. The notation $N(v) \cap \gamma(v)$ indicates the set of adjacent predecessors of a vertex v; $N(v) \cap \eta(v)$ indicates the set of adjacent successors of v.
- 4. It is easy to show that if G = (V, E) is a simple path then there is an order < on V such that for all $\{u, v\} \in E$ we have $\rho(u) = \rho(v) 1$, and that the vertices of minimum and maximum rank in < are the endpoints of the path.
- 5. A perfect elimination order (PEO) on G = (V, E) is an order on V such that, for each $v \in V$, $G[N(v) \cap \eta(v)]$ is a clique in G (see Fig. 1.1).

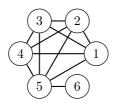


Fig. 1.1. A graph with a PEO order on $V\colon N(1)\cap \eta(1)=\{2,3,4,5\},\ N(2)\cap \eta(2)=\{3,4,5\},\ N(3)\cap \eta(3)=\{4,5\},\ N(4)\cap \eta(4)=\{5\},\ N(5)\cap \eta(5)=\{6\},\ N(6)\cap \eta(6)=\varnothing$ are all cliques.

6. A DVOP order on G = (V, E) w.r.t. an integer $K \in [n]$ is an order on V where (a) the first K vertices induce a clique in G and (b) each $v \in V$ of rank $\rho(v) > K$ has $|N(v) \cap \gamma(v)| \ge K$ (see Fig. 1.2).

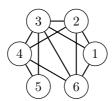


Fig. 1.2. A graph with a DVOP order on V (for K = 2): $\{1,2\}$ induces a clique, $N(v) \cap \gamma(v) = \{v-1,v-2\}$ for all $v \in \{3,4,5\}$, and $N(6) \cap \gamma(6) = \{1,2,3,4\}$.

- 7. A Henneberg type I order is a DVOP order where each v with $\rho(v) > K$ has $|N(v) \cap \gamma(v)| = K$ (see Fig. 1.3).
- 8. A K-trilateration (or K-trilaterative) order is a DVOP order where (a) the first K+1 vertices induce a clique in G and (b) each v with $\rho(v) > K+1$ has $|N(v) \cap \gamma(v)| \ge K+1$ (see Fig. 1.4).

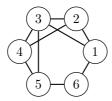


Fig. 1.3. A graph with a Henneberg type I order on V (for K = 2): $\{1, 2\}$ induces a clique, $N(v) \cap \gamma(v) = \{v - 1, v - 2\}$ for all $v \in \{3, 4, 5\}$, and $N(6) \cap \gamma(6) = \{1, 5\}$.

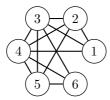


Fig. 1.4. A graph with a 2-trilaterative order on $V: \{1,2,3\}$ induces a clique, $N(v) \cap \gamma(v) = \{v-1,v-2,v-3\}$ for all $v \in \{4,5,6\}$.

9. A *DDGP order* is a DVOP order where for each v with $\rho(v) > K$ there exists $U_v \subseteq N(v) \cap \gamma(v)$ with $|U_v| = K$ and $G[U_v]$ a clique in G (see Fig. 1.5).

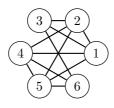


Fig. 1.5. A graph with a DDGP order on V (for K = 2): $U_3 = U_4 = U_5 = \{1, 2\}$, $U_6 = \{3, 4\}$.

10. A "DMDGP order is a DVOP order where, for each v with $\rho(v) > K$, there exists $U_v \subseteq N(v) \cap \gamma(v)$ with (a) $|U_v| = K$, (b) $G[U_v]$ a clique in G, (c) $\forall u \in U_v \ (\rho(v) - K - 1 \le \rho(u) \le \rho(v) - 1)$ (see Fig. 1.6).

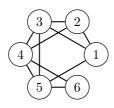


FIG. 1.6. A graph with a $^{\mathsf{K}}DMDGP$ order on V (for K=2): $U_3=\{1,2\},\ U_4=\{2,3\},\ U_5=\{3,4\},\ U_6=\{4,5\}.$

Directly from the definitions, it is clear that:

- "DMDGP orders are also DDGP orders;
- DDGP, K-trilateration and Henneberg type I orders are also DVOP orders;
- *DMDGP orders on graphs with a minimal number of edges are inverse PEOs where each clique of adjacent successors has size *K*;

• K-trilateration orders on graphs with a minimal number of edges are inverse PEOs where each clique of adjacent successors has size K + 1.

Furthermore, it is easy to show that DDGP, K-trilateration and Henneberg type I orders have a non-empty symmetric difference, and that there are PEO instances not corresponding to any inverse ${}^{\kappa}DMDGP$ or K-trilateration orders.

- 1.1.3. Matrices. The incidence and adjacency structures of graphs can be well represented using matrices. For this reason, DG problems on graphs can also be seen as problems on matrices.
 - 1. A distance space is a pair (X,d) where $X \subseteq \mathbb{R}^K$ and $d: X \times X \to \mathbb{R}_+$ is a distance function (i.e. a metric on X, which by definition must be a nonnegative, symmetric function $X \times X \to \mathbb{R}_+$ satisfying the triangular inequality $d(x,z) \leq d(x,y) + d(y,z)$ for any $x,y,z \in X$ and such that d(x,x) = 0 for all $x \in X$).
 - 2. A distance matrix for a finite distance space $(X = \{x_1, \dots, x_n\}, d)$ is the $n \times n$ square matrix $D = (d_{uv})$ where for all $u, v \leq |X|$ we have $d_{uv} = d(x_u, x_v)$.
 - 3. A partial matrix on a field \mathbb{F} is a pair (A, S) where $A = (a_{ij})$ is an $m \times n$ matrix on \mathbb{F} and S is a set of pairs (i, j) with $i \leq m$ and $j \leq n$; the completion of a partial matrix is a pair (α, B) , where $\alpha : S \to \mathbb{F}$ and $B = (b_{ij})$ is an $m \times n$ matrix on \mathbb{F} , such that $\forall (i, j) \in S$ $(b_{ij} = a_{ij})$ and $\forall (i, j) \notin S$ $(b_{ij} = a_{ij})$.
 - 4. An $n \times n$ matrix $D = (d_{ij})$ is a Euclidean distance matrix if there exists an integer K > 0 and a set $X = \{x_1, \ldots, x_n\} \subseteq \mathbb{R}^K$ such that for all $i, j \leq n$ we have $d_{ij} = ||x_i x_j||$.
 - 5. An $n \times n$ symmetric matrix $A = (a_{ij})$ is positive semidefinite if all its eigenvalues are nonnegative.
 - 6. Given two $n \times n$ matrices $A = (a_{ij})$, $B = (b_{ij})$, the Hadamard product $C = A \circ B$ is the $n \times n$ matrix $C = (c_{ij})$ where $c_{ij} = a_{ij}b_{ij}$ for all $i, j \leq n$.
 - 7. Given two $n \times n$ matrices $A = (a_{ij})$, $B = (b_{ij})$, the Frobenius (inner) product $C = A \bullet B$ is defined as $\operatorname{trace}(A^{\top}B) = \sum_{i,j \leq n} a_{ij}b_{ij}$.
- 1.1.4. Realizations and rigidity. The definitions below give enough information to define the concept of rigid graph, but there are several definitions concerning rigidity concepts. For a more extensive discussion, see Sect. 4.2.
 - 1. Given a graph G = (V, E) and a manifold $M \subseteq \mathbb{R}^K$, a function $x : G \to M$ is an *embedding* of G in M if: (i) x maps V to a set of n points in M; (ii) x maps E to a set of m simple arcs (i.e. homeomorphic images of [0,1]) in M; (iii) for each $\{u,v\} \in E$, the endpoints of the simple arc x_{uv} are x_u and x_v . We remark that the restriction of x to V can also be seen as a vector in \mathbb{R}^{nK} or as an $K \times n$ real matrix.
 - 2. An embedding such that $M = \mathbb{R}^K$ and the simple arcs are line segments is called a *realization* of the graph in \mathbb{R}^K . A realization is *valid* if it satisfies Eq. (1.1). In practice we neglect the action of x on E (because it is naturally induced by the action of x on V, since the arcs are line segments in \mathbb{R}^K) and only denote realizations as functions $x: V \to \mathbb{R}^K$.
 - 3. Two realizations x, y of a graph G = (V, E) are congruent if for every $u, v \in V$ we have $||x_u x_v|| = ||y_u y_v||$. If x, y are not congruent then they are incongruent. If R is a rotation, translation or reflection and $Rx = (Rx_1, \ldots, Rx_n)$, then Rx is congruent to x [30].
 - 4. A framework in \mathbb{R}^K is a pair (G, x) where x is a realization of G in \mathbb{R}^K .
 - 5. A displacement of a framework (G, x) is a continuous function $y : [0, 1] \to \mathbb{R}^{nK}$ such that: (i) y(0) = x; (ii) y(t) is a valid realization of G for all $t \in [0, 1]$.

- 6. A *flexing* of a framework (G, x) is a displacement y of x such that y(t) is incongruent to x for any $t \in (0, 1]$.
- 7. A framework is *flexible* if it has a flexing, otherwise it is *rigid*.
- 8. Let (G, x) be a framework. Consider the linear system $R\alpha = 0$, where R is the $m \times nK$ matrix each $\{u, v\}$ -th row of which has exactly 2K nonzero entries $x_{ui} x_{vi}$ and $x_{vi} x_{ui}$ (for $\{u, v\} \in E$ and $i \leq K$), and $\alpha \in \mathbb{R}^{nK}$ is a vector of indeterminates. The framework is infinitesimally rigid if the only solutions of $R\alpha = 0$ are translations or rotations [216], and infinitesimally flexible otherwise. By [82, Thm. 4.1], infinitesimal rigidity implies rigidity.
- 9. By [96, Thm. 2.1], if a graph has a unique infinitesimally rigid framework, then almost all its frameworks are rigid. Thus, it makes sense to define a rigid graph as a graph having an infinitesimally rigid framework. The notion of a graph being rigid independently of the framework assigned to it is also known as generic rigidity [48].

A few remarks on the concept of embedding and congruence, which are of paramount importance throughout this survey, are in order. The definition of an embedding (Item 1) is similar to that of a topological embedding. The latter, however, also satisfies other properties: no graph vertex is embedded in the interior of any simple arc ($\forall v \in V, \{u, w\} \in E \ (x_v \notin x_{uw}^\circ)$, where S° is the interior of the set S), and no two simple arcs intersect ($\forall \{u, v\} \neq \{v, z\} \in E \ (x_{uv}^\circ \cap x_{vz}^\circ = \varnothing)$). The graph embedding problem on a given manifold, in the topological sense, is the problem of finding a topological embedding for a graph in the manifold: the constraints are not given by the distances, but rather by the requirement that no two edges must be mapped to intersecting simple arcs. Garey and Johnson list a variant of this problem as the open problem Graph Genus [80, OPEN3]. The problem was subsequently shown to be NP-complete by Thomassen in 1989 [219].

The definition of congruence concerns pairs of points: two distinct pairs of points $\{x_1, x_2\}$ and $\{y_1, y_2\}$ are congruent if the distance between x_1 and x_2 is equal to the distance between y_1 and y_2 . This definition is extended to sets of points X, Y in a natural way: X and Y are congruent if there is a surjective function $f: X \to Y$ such that each pair $\{x_1, x_2\} \subseteq X$ is congruent to $\{f(x_1), f(x_2)\}$. Set congruence implies that f is actually a bijection; moreover, it is an equivalence relation [30, Ch. II §12].

1.2. A taxonomy of problems in distance geometry. Given the broad scope of the presented material (and the considerable number of acronyms attached to problem variants), we believe that the reader will appreciate this introductory taxonomy, which defines the problems we shall discuss in the rest of this paper. Fig. 1.7 and Table 1.1 contain a graphical depiction of the logical/topical existing relations between problems. Although some of our terminology has changed from past papers, we are now attempting to standardize the problem names in a consistent manner.

We sometimes emphasize problem variants where the dimension K is "fixed". This is common in theoretical computer science: it simply means that K is a given constant which is not part of the problem input. The reason why this is important is that the worst-case complexity expression for the corresponding solution algorithms decreases. For example, in Sect. 3.3.3 we give an $O(n^{K+3})$ algorithm for a problem parametrized on K. This is exponential time whenever K is part of the input, but it becomes polynomial when K is a fixed constant.

1. DISTANCE GEOMETRY PROBLEM (DGP) [30, Ch. IV §36-42], [128]: given an integer K>0 and a nonnegatively weighted simple undirected graph, find a realization in \mathbb{R}^K such that Euclidean distances between pairs of points are

Acronym	FULL NAME
Distance Geometry	
DGP	Distance Geometry Problem [30]
MDGP	Molecular DGP (in 3 dimensions) [54]
DDGP	Discretizable DGP [121]
DDGP_K	DDGP in fixed dimension [167]
$^{K}\mathrm{DMDGP}$	Discretizable MDGP (a.k.a. GDMDGP [151])
DMDGP_K	DMDGP in fixed dimension [146]
DMDGP	$DMDGP_K$ with $K = 3$ [127]
iDGP	interval DGP [54]
i MDGP	interval MDGP [163]
$i \mathrm{DMDGP}$	interval DMDGP [129]
Vertex orders	
DVOP	Discretization Vertex Order Problem [121]
K-TRILAT	K-Trilateration order problem [73]
Applications	
PSRD	Protein Structure from Raw Data
MDS	Multi-Dimensional Scaling [59]
WSNL	Wireless Sensor Network Localization [241]
IKP	Inverse Kinematic Problem [220]
Mathematics	
GRP	Graph Rigidity Problem [242]
MCP	Matrix Completion Problem [119]
EDM	Euclidean Distance Matrix problem [30]
EDMCP	Euclidean Distance MCP [117]
PSD	Positive Semi-Definite determination [118]
PSDMCP	Positive Semi-Definite MCP [117]
Table 1.1	

Distance geometry problems and their acronyms.

equal to the edge weights (formal definition in Sect. 1). We denote by DGP_K the subclass of DGP instances for a fixed K.

- 2. Protein Structure from Raw Data (PSRD): we do not mean this as a formal decision problem, but rather as a practical problem, i.e. given all possible raw data concerning a protein, find the protein structure in space. Notice that the "raw data" might contain raw output from the NMR machinery, covalent bonds and angles, a subset of torsion angles, information about the secondary structure of the protein, information about the potential energy function and so on [197] (discussed above).
- 3. Molecular Distance Geometry Problem (MDGP) [54, $\S1.3$], [147]: same as DGP₃ (discussed in Sect. 3.2).
- 4. DISCRETIZABLE DISTANCE GEOMETRY PROBLEM (DDGP) [121]: subset of DGP instances for which a vertex order is given such that: (a) a realization for the first K vertices is also given; (b) each vertex v of rank > K has $\geq K$ adjacent predecessors (discussed in Sect. 3.3.4).
- 5. DISCRETIZABLE DISTANCE GEOMETRY PROBLEM with a fixed number of dimensions (DDGP_K) [167]: subset of DDGP for which the dimension of the embedding space is fixed to a constant value K (discussed in Sect. 3.3.4). The case K=3 was specifically discussed in [167].
- 6. DISCRETIZATION VERTEX ORDER PROBLEM (DVOP) [121]: given an integer

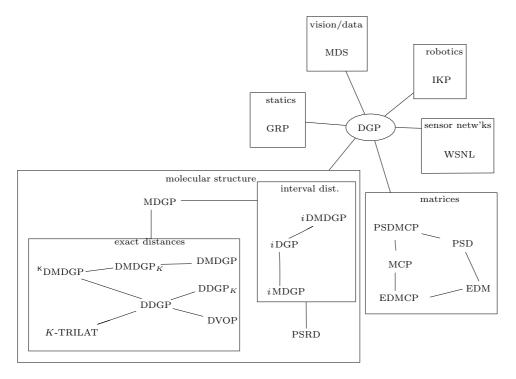


Fig. 1.7. Classification of distance geometry problems.

K > 0 and a simple undirected graph, find a vertex order such that the first K vertices induce a clique and each vertex of rank > K has $\ge K$ adjacent predecessors (discussed in Sect. 3.3.3).

- 7. K-Trilateration order problem (K-Trilat) [73]: like the DVOP, with "K" replaced by "K + 1" (discussed in Sect. 3.3).
- 8. DISCRETIZABLE MOLECULAR DISTANCE GEOMETRY PROBLEM (KDMDGP) [151]: subset of DDGP instances for which the K immediate predecessors of v are adjacent to v (discussed in Sect. 3.3).
- 9. DISCRETIZABLE MOLECULAR DISTANCE GEOMETRY PROBLEM in fixed dimension (DMDGP_K) [150]: subset of ^KDMDGP for which the dimension of the embedding space is fixed to a constant value K (discussed in Sect. 3.3).
- 10. DISCRETIZABLE MOLECULAR DISTANCE GEOMETRY PROBLEM (DMDGP) [127]: the DMDGP $_K$ with K=3 (discussed in Sect. 3.3).
- 11. INTERVAL DISTANCE GEOMETRY PROBLEM (*i*DGP) [54, 128]: given an integer K > 0 and a simple undirected graph whose edges are weighted with intervals, find a realization in \mathbb{R}^K such that Euclidean distances between pairs of points belong to the edge intervals (discussed in Sect. 3.4).
- 12. INTERVAL MOLECULAR DISTANCE GEOMETRY PROBLEM (*i*MDGP) [163, 128]: the *i*DGP with K=3 (discussed in Sect. 3.4).
- 13. INTERVAL DISCRETIZABLE MOLECULAR DISTANCE GEOMETRY PROBLEM (*i*DMDGP) [174]: given: (i) an integer K > 0; (ii) a simple undirected graph whose edges can be partitioned in three sets E_N, E_S, E_I such that edges in E_N are weighted with nonnegative scalars, edges in E_S are weighted with finite sets of nonnegative scalars, and edges in E_I are weighted with intervals; (iii)

- a vertex order such that each vertex v of rank > K has at least K immediate predecessors which are adjacent to v using only edges in $E_N \cup E_S$, find a realization in \mathbb{R}^3 such that Euclidean distances between pairs of points are equal to the edge weights (for edges in E_N), or belong to the edge set (for edges in E_S), or belong to the edge interval (for edges in E_I) (discussed in Sect. 3.4).
- 14. WIRELESS SENSOR NETWORK LOCALIZATION problem (WSNL) [241, 195, 73]: like the DGP, but with a subset A of vertices (called *anchors*) whose position in \mathbb{R}^K is known a priori (discussed in Sect. 4.1). The practically interesting variants have K fixed to 2 or 3.
- 15. Inverse Kinematic Problem (IKP) [220]: subset of WSNL instances such that the graph is a simple path whose endpoints are anchors (discussed in Sect. 4.3.2).
- 16. MULTI-DIMENSIONAL SCALING problem (MDS) [59]: given a set X of vectors, find a set Y of smaller dimensional vectors (with |X| = |Y|) such that the distance between the i-th and j-th vector of Y approximates the distance of the corresponding pair of vectors of X (discussed in Sect. 4.3.1).
- 17. Graph Rigidity Problem (GRP) [242, 117]: given a simple undirected graph, find an integer K' > 0 such that the graph is (generically) rigid in \mathbb{R}^K for all $K \geq K'$ (discussed in Sect. 4.2).
- 18. MATRIX COMPLETION PROBLEM (MCP) [119]: given a square "partial matrix" (i.e. a matrix with some missing entries) and a matrix property P, determine whether there exists a completion of the partial matrix that satisfies P (discussed in Sect. 2).
- 19. EUCLIDEAN DISTANCE MATRIX problem (EDM) [30]: determine whether a given matrix is a Euclidean distance matrix (discussed in Sect. 2).
- 20. EUCLIDEAN DISTANCE MATRIX COMPLETION PROBLEM (EDMCP) [117, 118, 100]: subset of MCP instances with P corresponding to "Euclidean distance matrix for a set of points in \mathbb{R}^K for some K" (discussed in Sect. 2).
- 21. Positive Semi-Definite determination (PSD) [118]: determine whether a given matrix is positive semi-definite (discussed in Sect. 2).
- 22. Positive Semi-Definite Matrix Completion Problem (PSDMCP) [117, 118, 100]: subset of MCP instances with P corresponding to "positive semi-definite matrix" (discussed in Sect. 2).
- 1.3. DGP variants by inclusion. The research carried out by the authors of this survey focuses mostly on the subset of problems in the *Distance Geometry* category mentioned in Fig. 1.7. These problems, seen as sets of instances, are related by the inclusionwise lattice shown in Fig. 1.8.
- 2. The mathematics of distance geometry. This section will briefly discuss some fundamental mathematical notions related to DG. As is well known, DG has strong connections to matrix analysis, semidefinite programming, convex geometry and graph rigidity [57]. On the other hand, the fact that Gödel discussed extensions to differentiable manifolds is perhaps less known (Sect. 2.2), as well as perhaps the exterior algebra formalization (Sect. 2.3).

Given a set $\mathcal{U} = \{p_0, \dots, p_K\}$ of K+1 points in $\subseteq \mathbb{R}^K$, the volume of the K-simplex defined by the points in \mathcal{U} is given by the so-called Cayley-Menger formula

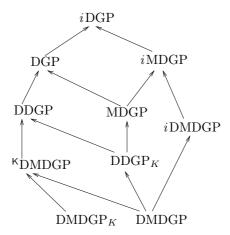


Fig. 1.8. Inclusionwise lattice of DGP variants (arrows mean \subset).

[159, 160, 30]:

$$\Delta_K(\mathcal{U}) = \sqrt{\frac{(-1)^{K+1}}{2^K (K!)^2}} \mathsf{CM}(\mathcal{U}), \tag{2.1}$$

where $CM(\mathcal{U})$ is the Cayley-Menger determinant [159, 160, 30]:

$$\mathsf{CM}(\mathcal{U}) = \left| \begin{array}{ccccc} 0 & 1 & 1 & \dots & 1 \\ 1 & 0 & d_{01}^2 & \dots & d_{0K}^2 \\ 1 & d_{01}^2 & 0 & \dots & d_{1K}^2 \\ \vdots & \vdots & \vdots & \ddots & \vdots \\ 1 & d_{0K}^2 & d_{1K}^2 & \dots & 0 \end{array} \right|, \tag{2.2}$$

with $d_{uv} = ||p_u - p_v||$ for all $u, v \in \{0, ..., K\}$. The Cayley-Menger determinant is proportional to the quantity known as the *oriented volume* [54] (sometimes also called the *signed volume*), which plays an important role in the theory of oriented matroids [29]. Opposite signed values of simplex volumes correspond to the two possible orientations of a simplex keeping one of its facets fixed (see e.g. the two positions for vertex 4 in Fig. 3.6, center). In [240], a generalization of DG is proposed to solve spatial constraints, using an extension of the Cayley-Menger determinant.

2.1. The Euclidean Distance Matrix problem. Cayley-Menger determinants were used in [30] to give necessary and sufficient conditions for the EDM problem, i.e. determining whether for a given $n \times n$ matrix $D = (d_{ij})$ there exists an integer K and a set $\{p_1, \ldots, p_n\}$ of points of \mathbb{R}^K such that $d_{ij} = ||p_i - p_j||$ for all $i, j \leq n$. Necessary and sufficient conditions for a matrix to be a Euclidean distance matrix are given in [207].

THEOREM 2.1 (Thm. 4 in [207]). A $n \times n$ distance matrix D is embeddable in \mathbb{R}^K but not in \mathbb{R}^{K-1} if and only if: (i) there is a principal $(K+1) \times (K+1)$ submatrix R of D with nonzero Cayley-Menger determinant; (ii) for $\mu \in \{1,2\}$, every principal $(K+\mu) \times (K+\mu)$ submatrix of D containing R has zero Cayley-Menger determinant. In other words, the two conditions of this theorem state that there must be a K-simplex S of reference with nonzero volume in \mathbb{R}^K , and all (K+1)- and (K+2)-simplices containing S as a face must be contained in \mathbb{R}^K .

2.2. Differentiable manifolds. Condition (ii) in Thm. 2.1 fails to hold in the cases of (curved) manifolds. Gödel showed that, for K=3, the condition can be updated as follows (paper 1933h in [75]): for any quadruplet \mathcal{U}_n of point sequences p_u^n (for $u \in \{0, ..., 3\}$) converging to a single non-degenerate point p_0 , the following holds:

$$\lim_{n\to\infty} \frac{\mathsf{CM}(\mathcal{U}_n)}{\sum\limits_{u\le v} \|p_u^n - p_v^n\|^6} = 0.$$

In a related note, Gödel also showed that if $\mathcal{U} = \{p_0, \dots, p_3\}$ with $\mathsf{CM}(\mathcal{U}) \neq 0$, then the distance matrix over \mathcal{U} can be realized on the surface of a 2-sphere where the distances between the points are the lengths of the arcs on the spherical surface (paper 1933b in [75]). This observation establishes a relationship between DG and the Kissing Number Problem [114] and, more in general, to coding theory [49]. The specializations of the "subset problem" (see p. 1) and the DGP to kissing arrangements of spheres in space is studied from a theoretical point of view in [42].

2.3. Exterior algebras. Cayley-Menger determinants are exterior products [11]. The set of all possible exterior products of a vector space forms an *exterior algebra*, which is a special type of Clifford algebra [43]; specifically, exterior algebras are tensor algebras modulo the ideal generated by x^2 . The fact that any square element of the algebra is zero implies $0 = (x+y)^2 = x^2 + xy + yx + y^2 = xy + yx$, and hence xy = -yx. Accordingly, exterior algebras are used in the study of alternating multilinear forms. The paper [68] gives an in-depth view of the connection between DG and Clifford algebras.

In the setting of distance geometry, we define the product of vectors $x_1, \ldots, x_n \in \mathbb{R}^K$ (for $n \geq K$) by the corresponding Cayley-Menger determinant on $\mathcal{U} = \{x_0, \ldots, x_n\}$ where x_0 is the origin. It is clear that, if $x_i = x_j$ for some $i \neq j$, then the corresponding n-simplex is degenerate and certainly has volume 0 in \mathbb{R}^K (even if n = K), hence $\mathsf{CM}(\mathcal{U}) = 0$. Equivalently, if a product $\prod_i x_i$ can be written as $x_j^2 \prod_{i \neq j} x_i$, then it be-

longs to the ideal $\langle x^2 \rangle$ and is replaced by 0 in the exterior algebra. This immediately implies that the Cayley-Menger determinant is an alternating form.

Abstract relationships between an exterior algebra and its corresponding vector space are specialized to relationships between Cayley-Menger determinants and vectors in \mathbb{R}^K . Thus, for example, one can derive a well-known result in linear algebra: x_1,\ldots,x_K are linearly independent if and only if $\mathsf{CM}(\mathcal{U}) \neq 0$ where $\mathcal{U} = \{x_0,\ldots,x_K\}$ with x_0 being the origin [11, 43]. A more interesting example consists in deriving certain invariants expressed in *Plücker coordinates* [43]: given a basis x_1,\ldots,x_K of \mathbb{R}^K and a basis y_1,\ldots,y_h of \mathbb{R}^h where $h \leq K$, it can be shown that for any subset S of $\{1,\ldots,K\}$ of size h there exist constants α_S such that $\sum_S \alpha_S \prod_{i \in S} x_i = \prod_{i \leq h} y_i$. In

our setting, product vectors correspond to Cayley-Menger determinants derived from the given points x_1, \ldots, x_K and an origin x_0 . It turns out that the ratios of various α_S 's are invariant over different bases y'_1, \ldots, y'_h of \mathbb{R}^h , which allows their employment as a convenient coordinate system for \mathbb{R}^h . Invariants related to the Plücker coordinates are exploited in [54] to find realizations of chirotopes (orientations of vector configurations [29]).

2.4. Bideterminants. For sets of more than K+1 points, the determination of the relative orientation of each K-simplex in function of a K-simplex of reference (see e.g. Fig. 3.10, center and right) is important. Such relative orientations are

given by the Cayley-Menger bideterminant of two K-simplices $\mathcal{U} = \{p_0, \dots, p_K\}$ and $\mathcal{V} = \{q_0, \dots, q_K\}$, with $d_{ij} = ||p_i - q_j||$:

$$\mathsf{CM}(\mathcal{U}, \mathcal{V}) = \left| \begin{array}{cccc} 0 & 1 & \dots & 1 \\ 1 & d_{00}^2 & \dots & d_{0K}^2 \\ 1 & d_{10}^2 & \dots & d_{1K}^2 \\ \vdots & \vdots & \ddots & \vdots \\ 1 & d_{K0}^2 & \dots & d_{KK}^2 \end{array} \right|. \tag{2.3}$$

These bideterminants allow, for example, the determination of stereoisometries in chemistry [29].

2.5. Positive semidefinite and Euclidean distance matrices. Schoenberg proved in [198] that there is a one-to-one relationship between Euclidean distance matrices and positive semidefinite matrices. Let $D=(d_{ij})$ be an $(n+1)\times(n+1)$ matrix and $A=(a_{ij})$ be the $(n+1)\times(n+1)$ matrix given by $a_{ij}=\frac{1}{2}(d_{0i}^2+d_{0j}^2-d_{ij}^2)$. The bijection given by Thm. 2.2 below can be exploited to show that solving the

The bijection given by Thm. 2.2 below can be exploited to show that solving the PSD and the EDM is essentially the same thing [206].

THEOREM 2.2 (Thm. 1 in [206]). A necessary and sufficient condition for the matrix D to be a Euclidean distance matrix with respect to a set $\mathcal{U} = \{p_0, \ldots, p_n\}$ of points in \mathbb{R}^K but not in \mathbb{R}^{K-1} is that the quadratic form $x^{\top}Ax$ (where A is given above) is positive semidefinite of rank K. Schoenberg's theorem was cast in a very compact and elegant form in [58]:

$$\mathbb{EDM} = \mathbb{S}_h \cap (\mathbb{S}_c^{\perp} - \mathbb{S}_+), \tag{2.4}$$

where \mathbb{EDM} is the set of $n \times n$ Euclidean distance matrices, \mathbb{S} is the set of $n \times n$ symmetric matrices, \mathbb{S}_h is the projection of \mathbb{S} on the subspace of matrices having zero diagonal, \mathbb{S}_c is the kernel of the matrix map $Y \to Y\mathbf{1}$ (with $\mathbf{1}$ the all-one n-vector), \mathbb{S}_c^{\perp} is the orthogonal complement of \mathbb{S}_c , and \mathbb{S}_+ is the set of symmetric positive semidefinite $n \times n$ matrices. The matrix representation in (2.4) was exploited in the Alternating Projection Algorithm (APA) discussed in Sect. 3.4.4.

2.6. Matrix completion problems. Given an appropriate property P applicable to square matrices, the Matrix Completion Problem (MCP) schema asks whether, given an $n \times n$ partial matrix A', this can be completed to a matrix A such that P(A) holds. MCPs are naturally formulated in terms of graphs: given a weighted graph G = (V, E, a'), with $a' : E \to \mathbb{R}$, is there a complete graph K on V (possibly with loops) with an edge weight function a such that $a_{uv} = a'_{uv}$ for all $\{u, v\} \in E$? This problem schema is parametrized over the only unspecified question: how do we define a_{uv} for all $\{u, v\}$ that are not in E? In two specializations mentioned below, a is completed so that the whole matrix is a distance matrix and/or a positive semidefinite matrix.

MCPs are an interesting class of inverse problems which find applications in the analysis of data, such as for example the reconstruction of 3D images from several 2D projections on random planes in cryo-electron microscopy [205]. When P(A) is the (informal) statement "A has low rank", there is an interesting application is to recommender systems: voters submit rankings for a few items, and consistent rankings for all items are required. Since few factors are believed to impact user's preferences, the data matrix is expected to have low rank [204].

Two celebrated specializations of this problem schema are the Euclidean Distance MCP (EDMCP) and the Positive Semidefinite MCP (PSDMCP). These two problems

have a strong link by virtue of Thm. 2.2, and, in fact, there is a bijection between EDMCP and PSDMCP instances [117]. MCP variants where a'_{ij} is an interval and the condition (i) is replaced by $a_{ij} \in a'_{ij}$ also exist (see e.g. [100], where a modification of the EDMCP in this sense is given).

2.6.1. Positive semidefinite completion. Laurent [118] remarks that the PS-DMCP is an instance of the Semidefinite Programming (SDP) feasibility problem: given integral $n \times n$ symmetric matrices Q_0, \ldots, Q_m , determine whether there exist scalars z_1, \ldots, z_m satisfying $Q_0 + \sum_{i \leq m} z_i Q_i \succeq 0$. Thus, by Thm. 2.2, the EDMCP can

be seen as an instance of the SDP feasibility problem too. The complexity status of this problem is currently unknown, and in particular it is not even known whether this problem is in **NP**. The same holds for the PSDMCP, and of hence also for the EDMCP. If one allows ε -approximate solutions, however, the situation changes. The following SDP formulation correctly models the PSDMCP:

$$\max \left\{ \begin{array}{cccc} \max & \sum a_{ij} & & \\ & (i,j) \not \in E & & \\ & A = (a_{ij}) & \succeq & 0 \\ \forall i \in V & a_{ii} & = & a'_{ii} \\ \forall \{i,j\} \in E & a_{ij} & = & a'_{ij}. \end{array} \right\}$$

Accordingly, SDP-based formulations and techniques are common in DG (see e.g. Sect. 4.1.2).

Polynomial cases of the PSDMCP are discussed in [117, 118] (and citations therein). These include chordal graphs, graphs without K_4 minors, and graphs without certain induced subgraphs (e.g. wheels W_n with $n \geq 5$). Specifically, in [118] it is shown that if a graph G is such that adding m edges makes it chordal, then the PSDMCP is polynomial on G for fixed m. All these results naturally extend to the EDMCP.

Another interesting question is, aside from actually solving the problem, to determine conditions on the given partial matrix to bound the cardinality of the solution set (specifically, the cases of one or finitely many solutions are addressed). This question is addressed in [100], where explicit bounds on the number of non-diagonal entries of A' are found in order to ensure uniqueness or finiteness of the solution set.

2.6.2. Euclidean distance completion. The EDMCP differs from the DGP in that the dimension K of the embedding space is not provided as part of the input. An upper bound to the minimum possible K that is better than the trivial one $(K \le n)$ was given in [13] as:

$$K \le \frac{\sqrt{8|E|+1}-1}{2}.\tag{2.5}$$

Because of Thm. 2.2, the EDMCP inherits many of the properties of the PSDMCP. We believe that Menger was the first to explicitly state a case of EDMCP in the literature: in [159, p. 121] (also see [160, p. 738]) he refers to the matrices appearing in Cayley-Menger determinants with one missing entry. These, incidentally, are also used in the dual Branch-and-Prune (BP) algorithm (see Sect. 3.3.6.1).

As mentioned in Sect. 2.6.1, the EDMCP can be solved in polynomial time on chordal graphs G = (V, E) [92, 117]. This is because a graph is chordal if and only if it has a *perfect elimination order* (PEO) [63], i.e. a vertex order on V such that, for

all $v \in V$, the set of adjacent successors $N(v) \cap \eta(v)$ is a clique in G. PEOs can be found in O(|V| + |E|) [188], and can be used to construct a sequence of graphs $G = (V, E) = G_0, G_1, \ldots, G_s$ where G_s is a clique on V and $E(G_i) = E(G_{i-1}) \cup \{\{u, v\}\}$, where u is the maximum ranking vertex in the PEO of G_{i-1} such that there exists $v \in \eta(u)$ with $\{u, v\} \notin E(G_{i-1})$. Assigning to $\{u, v\}$ the weight $d_{uv} = \sqrt{d_{1u}^2 + d_{1v}^2}$ guarantees that the weighted (complete) adjacency matrix of G_s is a distance matrix completion of the weighted adjacency matrix of G, as required [92]. This result is introduced in [92] (for the PSDMCP rather than the EDMCP) and summarized in [117].

- 3. Molecular Conformation. According to the authors' personal interest, this is the largest section in the present survey. DG is mainly (but not exclusively [31]) used in molecular conformation as a model of an inverse problem connected to the interpretation of NMR data. We survey continuous search methods, then focus on discrete search methods, then discuss the extension to interval distances, and finally present recent results specific to the NMR application.
- **3.1. Test instances.** The methods described in this section have been empirically tested according to different instance sets and on different computational testbeds, so a comparison is difficult. In general, researchers in this area try to provide a "realistic" setting; the most common choices are the following.
 - Geometrical instances: instances are generated randomly from a geometrical model that is also found in nature, such as grids [162], see Fig. 3.1.

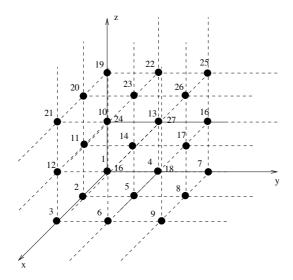


Fig. 3.1. A Moré-Wu $3 \times 3 \times 3$ cubic instance, with its 3D realization (similar to a crystal).

- Random instances: instances are generated randomly from a physical model that is close to reality, such as [120, 145], see Fig. 3.2.
- Dense PDB instances: real protein conformations (or backbones) are downloaded from the Protein Data Bank (PDB) [19], and then, for each residue, all within-residue distances as well as all distances between each residue and its two neighbours are generated [163, 3, 4], see Fig. 3.3.

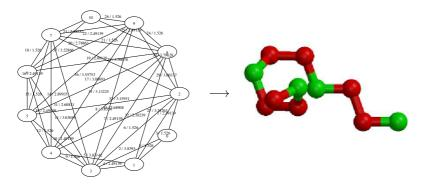


Fig. 3.2. A Lavor instance with 7 vertices and 11 edges, graph and 3D realization (similar to a protein backbone).

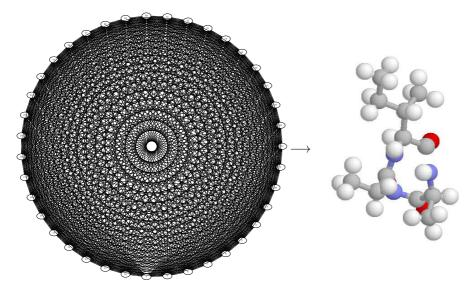


Fig. 3.3. A fragment of 2er1 with all within-residue and contiguous residue distances, and one of two possible solutions.

• Sparse PDB instances: real protein conformations (or backbones) are downloaded from the Protein Data Bank (PDB) [19], and then all distances within a given threshold are generated [88, 127], see Fig. 3.4.

When the target application is the analysis of NMR data, as in the present case, the best test setting is provided by sparse PDB instances, as NMR can only measure distances up to a given threshold. Random instances are only useful when the underlying physical model is meaningful (as is the case in [120]). Geometrical instance could be useful in specific cases, e.g. the analysis of crystals. The problem with dense PDB instances is that, using the notions given in Sect. 3.3 and the fact that a residue contains more than 3 atoms, it is easy to show that the backbone order on these protein instances induces a 3-trilateration order in \mathbb{R}^3 (see Sect. 4.1.1). Since graphs with such orders can be realized in polynomial time [73], they do not provide a particularly hard class of test instances. Moreover, since there are actually nine backbone atoms in each set of three consecutive residues, the backbone order is actually a 7-trilateration order. In other words there is a surplus of distances, and the problem is

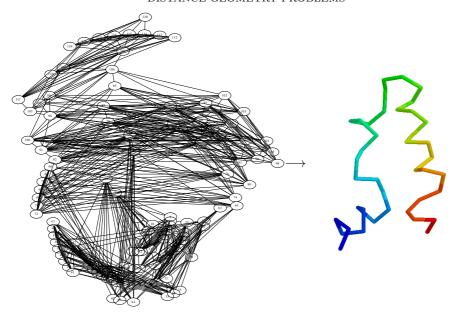


Fig. 3.4. The backbone of the 2erl instance from the PDB, graph and 3D realization.

overdetermined.

Aside from a few early papers (e.g. [123, 144, 145]) we (the authors of this survey) always used test sets consisting mostly of sparse PDB instances. We also occasionally used geometric and (hard) random instances, but never employed "easy" dense PDB instances.

3.1.1. Test result evaluation. The test results always yield: a realization x for the given instance; accuracy measures for x, which quantify either how far is x from being valid, or how far is x from a known optimal solution; and a CPU time taken by the method to output x. Optionally, certain methods (such as the BP algorithm, see Sect. 3.3.5) might also yield a whole set of valid realizations. Different methods are usually compared according to their accuracy and speed.

There are three popular accuracy measures. The penalty is the evaluation of the function defined in (3.3) for a given realization x. The Largest Distance Error (LDE) is a scaled, averaged and square-rooted version of the penalty, given by $\frac{1}{|E|}\sum_{\{u,v\}\in E}\frac{|||x_u-x_v||-d_{uv}|}{d_{uv}}$. The Root Mean Square Deviation (RMSD) is a difference measure for sets of points in Euclidean space having the same center of mass. Specifically, if x,y are embeddings of G=(V,E), then RMSD $(x,y)=\min_T\|y-Tx\|$, where T varies over all rotations and translations in \mathbb{R}^K . Accordingly, if y is the known optimal configuration of a given protein, different realizations of the same protein yield different RMSD values. Evidently, RMSD is a meaningful accuracy measure only for test sets where the optimal conformations are already known (such as PDB instances).

3.2. The Molecular Distance Geometry Problem. The MDGP is the same as DGP₃. The name "molecular" indicates that the problem originates from the study of molecular structures.

The relationship between molecules and graphs is probably the deepest one existing between chemistry and discrete mathematics: a wonderful account thereof is given in [21, Ch. 4]. Molecules were initially identified by $atomic\ formulæ$ (such as H_2O) which indicate the relative amounts of atoms in each molecule. When chemists started to realize that some compounds with the same atomic formula have different physical properties, they sought the answer in the way the same amounts of atoms were linked to each other through chemical bonds. Displaying this type of information required more than an atomic formula, and, accordingly, several ways to represent molecules using diagrams were independently invented. The one which is still essentially in use today, consisting in a set of atom symbols linked by segments, is originally described in [36]. The very origin of the word "graph" is due to the representation of molecules [213].

The function of molecules rests on their chemical composition and three-dimensional shape in space (also called *structure* or *conformation*). As mentioned in Sect. 1, NMR experiments can be used to determine a subset of short Euclidean distances between atoms in a molecule. These, in turn, can be used to determine its structure, i.e. the relative positions of atoms in \mathbb{R}^3 . The MDGP provides the simplest model for this inverse problem: V models the set of atoms, E the set of atom pairs for which a distance is avaiable, and the function $d: E \to \mathbb{R}_+$ assigns distance values to each pair, so that G = (V, E) is the graph of the molecule. Assuming the input data is correct, the set X of solutions of the MDGP on G will yield all the structures of the molecule which are compatible with the observed distances.

In this section we review the existing methods for solving the MDGP with exact distances on general molecule graphs.

3.2.1. General-purpose approaches. Finding a solution of the set of nonlinear equations (1.1) poses several numerical difficulties. Recent (unpublished) tests performed by the authors of this survey determined that tiny, randomly generated weighted graph instances with fewer than 10 vertices could not be solved using Octave's nonlinear equation solver fsolve [70]. Spatial Branch-and-Bound (sBB) codes such as COUENNE [15] could solve instances with $|V| \in \{2,3,4\}$ but no larger in reasonable CPU times: attaining feasibility of local iterates with respect to the nonlinear manifold defined by (1.1) is a serious computational challenge. This motivates the following formulation using Mathematical Programming (MP):

$$\min_{x \in \mathbb{R}^K} \sum_{\{u,v\} \in E} (\|x_u - x_v\|^2 - d_{uv}^2)^2.$$
(3.1)

The Global Optimization (GO) problem (3.1) aims to minimize the squared infeasibility of points in \mathbb{R}^K with respect to the manifold (1.1). Both terms in the squared difference are themselves squared in order to decrease floating point errors (NaN occurrences) while evaluating the objective function of (3.1) when $||x_u - x_v||$ is very close to 0. We remark that (3.1) is an unconstrained nonconvex Nonlinear Program (NLP) whose objective function is a nonnegative polynomial of fourth degree, with the property that $x \in X$ if and only if the evaluation of the objective function at x yields 0.

In [123], we tested formulation (3.1) and some variants thereof with three GO solvers: a Multi-Level Single Linkage (MLSL) multi-start method [115], a Variable Neighbourhood Search (VNS) meta-heuristic for nonconvex NLPs [141], and an early implementation of sBB [152, 139, 142] (the only solver in the set that guarantees global optimality of the solution to within a given $\varepsilon > 0$ tolerance). We found that it was possible to solve artificially generated, but realistic protein instances [120] with

up to 30 atoms using the sBB solver, whereas the two stochastic heuristics could scale up to 50 atoms, with VNS yielding the best performance.

3.2.2. Smoothing based methods. A smoothing of a multivariate multimodal function f(x) is a family of functions $F_{\lambda}(x)$ such that $F_{0}(x) = f(x)$ for all $x \in \mathbb{R}^{K}$ and $F_{\lambda}(x)$ has a decreasing number of local optima as λ increases. Eventually F_{λ} becomes convex, or at least invex [16], and its optimum x^{λ} can be found using a single run of a local NLP solver. A homotopy continuation algorithm then traces the sequence x^{λ} in reverse as $\lambda \to 0$, by locally optimizing $F_{\lambda-\Delta\lambda}(x)$ for a given step $\Delta\lambda$ with x^{λ} as a starting point, hoping to identify the global optimum x^{*} of the original function f(x) [108]. Since the reverse tracing is based on a local optimization step, rather than a global one, global optima in the smoothing sometimes fail to be traced to gobal optima in the original function.

Of course the intuitive geometrical meaning of F_{λ} with respect to f really depends on what kind of smoothing operator we employ. It was shown in [145, Thm. 2.1] that the smoothing $\langle f \rangle_{\lambda}$ of Eq. (3.4) decreases the squares of the distance values, so that eventually they become negative:¹ this implies that the problematic nonconvex terms $(\|x_u - x_v\|^2 - d_{uv}^2)^2$ become convex. The higher the value of λ , the more nonconvex terms become convex. Those terms (indexed on u, v) that remain nonconvex have a smaller value for d_{uv}^2 . Thus λ can be seen as a sliding rule controlling the convexity/nonconvexity of any number of terms via the size and sign of the d_{uv}^2 values. The upshot of this is that $\langle f \rangle_{\lambda}$ clusters closer vertices, and shortens the distance to farther vertices: in other words, this smoothing provides a "zoomed-out view" of the realization.

A smoothing operator based on the many-dimensional diffusion equation $\Delta F = \frac{\partial F}{\partial \lambda}$, where Δ is the Laplacian $\sum_{i \leq n} \partial^2/\partial x_i^2$, is derived in [108] as the Fourier-Poisson formula

$$F_{\lambda}(x) = \frac{1}{\pi^{n/2} \lambda^n} \int_{\mathbb{D}^n} f(y) e^{-\frac{||y-x||^2}{\lambda^2}} dy, \tag{3.2}$$

also called *Gaussian transform* in [162]. The Gaussian transform with the homotopy method provides a successful methodology for optimizing the objective function:

$$f(x) = \sum_{\{u,v\} \in E} (\|x_u - x_v\|^2 - d_{uv}^2)^2,$$
(3.3)

where $x \in \mathbb{R}^3$. More information on continuation and smoothing-based methods applied to the *i*MDGP can be found in Sect. 3.4.

In [162], it is shown that the closed form of the Gaussian transform applied to (3.3) is:

$$\langle f \rangle_{\lambda} = f(x) + 10\lambda^2 \sum_{\{u,v\} \in E} (\|x_u - x_v\|^2 - 6d_{uv}^2 \lambda^2) + 15\lambda^4 |E|.$$
 (3.4)

Based on this, a continuation method is proposed and successfully tested on a set of cubical grids. The implementation of this method, DGSOL, is one of the few MDGP solution codes that are freely available (source included): see http://www.mcs.anl.gov/~more/dgsol/. DGSOL has several advantages: it is efficient, effective

¹By mentioning negative squares we do not invoke complex numbers here: we merely mean to say that the values assigned to the symbols denoted by d_{uv}^2 eventually become negative.

for small to medium-sized instances, and, more importantly, can naturally be extended to solve $i \, \mathrm{MDGP}$ instances (which replace the real edge weights with intervals). The one disadvantage we found with DGSOL is that it does not scale well to large-sized instances: although the method is reasonably fast even on large instances, the solution quality decreases. On large instances, DGSOL often finds infeasibilities that denote not just an offset from an optimal solution, but a completely wrong conformation (see Fig. 3.5).

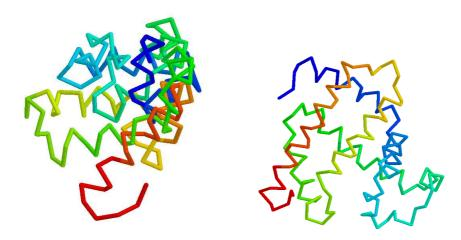


Fig. 3.5. Comparison of a wrong molecular conformation for 1mbn found by DGSOL (left) with the correct one found by the BP Alg. 1 (right). Because of the local optimization step, DGSOL traced a smoothed global optimum to a strictly local optimum of the original function.

In [3, 4] an exact reformulation of a Gaussian transform of (3.1) as a difference of convex (d.c.) functions is proposed, and then solved using a method similar to DGSOL, but where the local NLP solution is carried out by a different algorithm, called DCA. Although the method does not guarantee global optimality, there are empirical indications that the DCA works well in that sense. This method has been tested on three sets of data: the artificial data from Moré and Wu [162] (with up to 4096 atoms), 16 proteins in the PDB [19] (from 146 up to 4189 atoms), and the data from Hendrickson [97] (from 63 up to 777 atoms).

In [145], VNS and DGSOL were combined into a heuristic method called *Double VNS with Smoothing* (DVS). DVS consists in running VNS twice: first on a smoothed version $\langle f \rangle_{\lambda}$ of the objective function f(x) of (3.1), and then on the original function f(x) with tightened ranges. The rationale behind DVS is that $\langle f \rangle_{\lambda}$ is easier to solve, and the homotopy defined by λ should increase the probability that the global optimum x^{λ} of $\langle f \rangle_{\lambda}$ is close to the global optimum x^* of f(x). The range tightening that allows VNS to be more efficient in locating x^* is based on a "Gaussian transform calculus" that gives explicit formulæ that relate $\langle f \rangle_{\lambda}$ to f(x) whenever λ and d change. These formulæ are then used to identify smaller ranges for x^* . DVS is more accurate but slower than DGSOL.

It is worth remarking that both DGSOL and the DCA methods were tested using (easy) dense PDB instances, whereas the DVS was tested using geometric and random instances (see Sect. 3.1).

3.2.3. Geometric build-up methods. In [67], a combinatorial method called *qeometric build-up* (GB) algorithm is proposed to solve the MDGP on sufficiently

dense graphs. A subgraph H of G, initially chosen to only consist of four vertices, is given together with a valid realization \bar{x} . The algorithm proceeds iteratively by finding x_v for each vertex $v \in V(G) \setminus V(H)$. When x_v is determined, v and v are removed from v and added to v. For this to work, at every iteration two conditions must hold:

- 1. $|\delta_H(v)| \ge 4$;
- 2. at least one subgraph H' of H, with $V(H') = \{u_1, u_2, u_3, u_4\}$ and $|\delta_{H'}(v)| = 4$, must be such that the realization \bar{x} restricted to H' is non-coplanar.

These conditions ensure that the position x_v can be determined using triangulation. More specifically, let $\bar{x}|_{H'} = \{x_{u_i} \mid i \leq 4\} \subseteq \mathbb{R}^3$. Then x_v is a solution of the following system:

$$||x_v - x_{u_1}|| = d_{vu_1},$$

$$||x_v - x_{u_2}|| = d_{vu_2},$$

$$||x_v - x_{u_3}|| = d_{vu_3},$$

$$||x_v - x_{u_4}|| = d_{vu_4}.$$

Squaring both sides of these equations, we have:

$$\begin{aligned} ||x_{v}||^{2} - 2x_{v}^{\top}x_{u_{1}} + ||x_{u_{1}}||^{2} &= d_{vu_{1}}^{2}, \\ ||x_{v}||^{2} - 2x_{v}^{\top}x_{u_{2}} + ||x_{u_{2}}||^{2} &= d_{vu_{2}}^{2}, \\ ||x_{v}||^{2} - 2x_{v}^{\top}x_{u_{3}} + ||x_{u_{3}}||^{2} &= d_{vu_{3}}^{2}, \\ ||x_{v}||^{2} - 2x_{v}^{\top}x_{u_{4}} + ||x_{u_{4}}||^{2} &= d_{vu_{4}}^{2}. \end{aligned}$$

By subtracting one of the above equations from the others, one obtains a linear system that can be used to determine x_v . For example, subtracting the first equation from the others, we obtain

$$Ax = b, (3.5)$$

where

$$A = -2 \begin{pmatrix} (x_{u_1} - x_{u_2})^\top \\ (x_{u_1} - x_{u_3})^\top \\ (x_{u_1} - x_{u_4})^\top \end{pmatrix}$$

and

$$b = \begin{pmatrix} (d_{vu_1}^2 - d_{vu_2}^2) - (||x_{u_1}||^2 - ||x_{u_2}||^2) \\ (d_{vu_1}^2 - d_{vu_3}^2) - (||x_{u_1}||^2 - ||x_{u_3}||^2) \\ (d_{vu_1}^2 - d_{vu_4}^2) - (||x_{u_1}||^2 - ||x_{u_4}||^2) \end{pmatrix}.$$

Since $x_{u_1}, x_{u_2}, x_{u_3}, x_{u_4}$ are non-coplanar, (3.5) has a unique solution.

The GB is very sensitive to numerical errors [67]. In [235], Wu and Wu propose an updated GB algorithm where the accumulated errors can be controlled. Their algorithm was tested on a set of sparse PDB instances consisting of 10 proteins with 404 up to 4201 atoms. The results yielded RMSD measures ranging from $O(10^{-8})$ to $O(10^{-13})$. It is interesting to remark that if G is a complete graph and $d_{uv} \in \mathbb{Q}_+$ for all $\{u,v\} \in E$, this approach solves the MDGP in linear time O(n) [66]. A more complete treatment of MDGP instances satisfying the K-dimensional generalization of

conditions 1-2 above is given in [73, 9] in the framework of the WSNL and K-TRILAT problems.

An extension of the GB that is able to deal with sparser graphs (more precisely, $\delta_H(v) \geq 3$) is given in [39]; another extension along the same lines is given in [236]. We remark that the set of graphs such that $\delta_H(v) \geq 3$ and the condition 2. above hold are precisely the instances of the DDGP such that K=3 (see Sect. 3.3.4): this problem is discussed extensively in [167]. The main conceptual difference between these GB extensions and the Branch-and-Prune (BP) algorithm for the DDGP [167] (see Sect. 3.3 below) is that BP exploits a given order on V (see Sect. 1.1.2). Since the GB extensions do not make use of this order, they are heuristic algorithms: if $\delta_H(v) < 3$ at iteration v, then the GB stops, but there is no guarantee that a different choice of "next vertex" might not have carried the GB to termination. A very recent review on methods based on the GB approach and on the formulation of other DGPs with inexact distances is given in [227]. The BP algorithm (Alg. 1) marks a striking difference insofar as the knowledge of the order guarantees the exactness of the algorithm.

3.2.4. Graph decomposition methods. Graph decomposition methods are mixed-combinatorial algorithms based on graph decomposition: the input graph G =(V, E) is partitioned or covered by subgraphs H, each of which is realized independently (the local phase). Finally, the realizations of the subgraphs are "stitched together" using mathematical programming techniques (the global phase). The global phase is equivalent to applying MDGP techniques to the minor G' of G obtained by contracting each subgraph H to a single vertex. The nice feature of these methods is that the local phase is amenable to efficient yet exact solutions. For example, if H is uniquely realizable, then it is likely to be realizable in polynomial time. More precisely, a graph H is uniquely realizable if it has exactly one valid realization in \mathbb{R}^K modulo rotations and translations, see Sect. 4.1.1. A graph H is uniquely localizable if it is uniquely realizable and there is no K' > K such that H also has a valid realization affinely spanning $\mathbb{R}^{K'}$. It was shown in [209] that uniquely localizable graphs are realizable in polynomial time (see Sect. 4.1.2). On the other hand, no graph decomposition algorithm currently makes a claim to overall exactness: in order to make them practically useful, several heuristic steps must also be employed.

In ABBIE [97], both local and global phases are solved using local NLP solution techniques. Once a realization for all subgraphs H is known, the coordinates of the vertex set V_H of H can be expressed relatively to the coordinates of a single vertex in V_H ; this corresponds to a starting point for the realization of the minor G'. ABBIE was the first graph decomposition algorithm for the DGP, and was able to realize sparse PDB instances with up to 124 amino acids, a considerable feat in 1995.

In DISCO [138], V is covered by appropriately-sized subgraphs sharing at least K vertices. The local phase is solved using an SDP formulation similar to the one given in [27]. The local phase is solved using the positions of common vertices: these are aligned, and the corresponding subgraph is then rotated, reflected and translated accordingly.

In [26], G is covered by appropriate subgraphs H which are determined using a swap-based heuristic from an initial covering. Both local and global phases are solved using the SDP formulation in [27]. A version of this algorithm targeting the WSNL (see Sect. 4.1) was proposed in [25]: the difference is that, since the positions of some vertices is known $a\ priori$, the subgraphs H are clusters formed around these vertices (see Sect. 4.1.2).

In [111], the subgraphs include one or more (K+1)-cliques. The local phase is very efficient, as cliques can be realized in linear time [207, 66]. The global phase is solved using an SDP formulation proposed in [2] (also see Sect. 4.1.2).

A very recent method called 3D-ASAP [56], designed to be scalable, distributable and robust with respect to data noise, employs either a weak form of unique localizability (for exact distances) or spectral graph partitioning (for noisy distance data) to identify clusters. The local phase is solved using either local NLP or SDP based techniques (whose solutions are refined using appropriate heuristics), whilst the global phase reduces to a 3D synchronization problem, i.e. finding rotations in the special orthogonal group $SO(3,\mathbb{R})$, reflections in \mathbb{Z}_2 and translations in \mathbb{R}^3 such that two similar distance spaces have the best possible alignment in \mathbb{R}^3 . This is addressed using a 3D extension of a spectral technique introduced in [203]. A somewhat simpler version of the same algorithm tailored for the case K=2 (with the WSNL as motivating application, see Sect. 4.1) is discussed in [55].

3.3. Discretizability. Some DGP instances can be solved using mixed-combinatorial algorithms such as GB-based (Sect. 3.2.3) and graph decomposition based (Sect. 3.2.4) methods. Combinatorial methods offer several advantages with respect to continuous ones, for example accuracy and efficiency. In this section, we shall give an in-depth view of discretizability of the DGP, and discuss at length an exact combinatorial algorithm for finding *all solutions* to those DGP instances which can be discretized.

We let X be the set of all valid realizations in \mathbb{R}^K of a given weighted graph G=(V,E,d) modulo rotations and translations (i.e. if $x\in X$ then no other valid realization y for which there exists a rotation or translation operator T with y=Tx is in X). We remark that we allow reflections for technical reasons: much of the theory of discretizability is based on partial reflections, and since any reflection is also a partial (improper) reflection, disallowing reflections would complicate notation later on. In practice, the DGP system (1.1) can be reduced modulo translations by fixing a vertex v_1 to $x_{v_1}=(0,\ldots,0)$ and modulo rotations by fixing an appropriate set of components out of the realizations of the other K-1 vertices $\{v_2,\ldots,v_K\}$ to values which are consistent with the distances in the subgraph of G induced by $\{v_i \mid 1 \leq i \leq K\}$.

Assuming $X \neq \emptyset$, every $x \in X$ is a solution of the polynomial system:

$$\forall \{u, v\} \in E \quad \|x_u - x_v\|^2 = d_{uv}^2, \tag{3.6}$$

and as such it has either finite or uncountable cardinality (this follows from a fundamental result on the structure of semi-algebraic sets [17, Thm. 2.2.1], also see [161]). This feature is strongly related to graph rigidity (see Sect. 1.1.4 and 4.2.2): specifically, |X| is finite for a rigid graph, and almost all non-rigid graphs yield uncountable cardinalities for X whenever X is non-empty. If we know that G is rigid, then |X| is finite, and a posteriori, we only need to look for a finite number of realizations in \mathbb{R}^K : a combinatorial search is better suited than a continuous one.

When K=2, it is instructive to inspect a graphical representation of the situation (Fig. 3.6). The framework for the graph $(\{1,2,3,4\},\{\{1,2\},\{1,3\},\{2,3\},\{2,4\}\})$ shown in Fig. 3.6 (left) is flexible: any of the uncountably many positions for vertex 4 (shown by the dashed arrow) yield a valid realization of the graph. If we add the edge $\{1,4\}$ there are exactly two positions for vertex 4 (Fig. 3.6, center), and if we also add $\{3,4\}$ there is only one possible position (Fig. 3.6, right). Accordingly, if we can only use one distance d_{24} to realize x_4 in Fig. 3.6 (left) X is uncountable, but

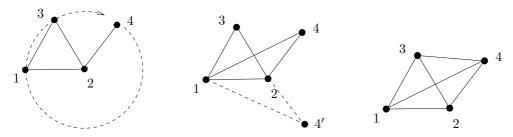


Fig. 3.6. A flexible framework (left), a rigid graph (center), and a uniquely localizable (rigid) graph (right).

if we can use K=2 distances (Fig. 3.6, center) or K+1=3 distances (Fig. 3.6, right) then |X| becomes finite. The GB algorithm [67] and the triangulation method in [73] exploit the situation shown in Fig. 3.6 (right); the difference between these two methods is that the latter exploits a vertex order given a priori which ensures that a solution could be found for every realizable graph.

The core of the work that the authors of this survey have been carrying out (with the help of several colleagues) since 2005 is focused on the situation shown in Fig. 3.6 (center): we do not have one position to realize the next vertex v in the given order, but (in almost all cases) two: x_v^0, x_v^1 , so that the graph is rigid but not uniquely so. In order to disregard translations and rotations, we assume a realization \bar{x} of the first K vertices is given as part of the input. This means that there will be two possible positions for x_{K+1} , four for x_{K+2} , and so on. All in all, $|X| = 2^{n-K}$. The situation becomes more interesting if we consider additional edges in the graph, which sometimes make one or both of x_v^0, x_v^1 infeasible with respect to Eq. (1.1). A natural methodology to exploit this situation is to follow the binary branching process whenever possible, pruning a branch x_v^ℓ ($\ell \in \{0,1\}$) only when there is an additional edge $\{u,v\}$ whose associated distance d_{uv} is incompatible with the position x_v^ℓ . We call this methodology Branch-and-Prune (BP).

Our motivation for studying non-uniquely rigid graphs arises from protein conformation: realizing the protein backbone in \mathbb{R}^3 is possibly the most difficult step to realizing the whole protein (arranging the side chains can be seen as a subproblem [192, 191]). As discussed in the rest of this section, protein backbones conveniently also supply a natural atomic ordering, which can be exploited in various ways to produce a vertex order that will guarantee exactness of the BP. The edges necessary to pruning are supplied by NMR experiments. A definite advantage of the BP is that it offers a theoretical guarantee of finding *all* realizations in X, instead of just *one* as most other methods do.

3.3.1. Rigid geometry hypothesis and molecular graphs. Discretizability of the search space turns out to be possible only if the molecule is rigid in physical space, which fails to be the case in practice. In order to realistically model the flexing of a molecule in space, it is necessary to consider the bond-stretching and bond-bending effects, which increase the number of variables of the problem and also the computational effort to solve it. However, it is common in molecular conformational calculations to assume that all bond lengths and bond angles are fixed at their equilibrium values, which is known as the *rigid-geometry hypothesis* [81].

It follows that for each pair of atomic bonds, say $\{u, v\}$, $\{v, w\}$, the covalent bond lengths d_{uv} , d_{vw} are known, as well as the angle between them. With this information,

it is possible to compute the remaining distance d_{uw} . Every weighted graph G representing bonds (and their lengths) in a molecule can therefore be trivially completed with weighted edges $\{u, w\}$ whenever there is a path with two edges connecting u and w. Such a completion, denoted G^2 , is called a molecular graph [104]. We remark that all graphs that the BP can realize are molecular, but not vice versa.

3.3.2. Sphere intersections and probability. For a center $c \in \mathbb{R}^K$ and a radius $r \in \mathbb{R}_+$, we denote by $S^{K-1}(c,r)$ the sphere centered at c with radius r in \mathbb{R}^K . The intersection of K spheres in \mathbb{R}^K might contain zero, one, two or uncountably many points depending on the position of the centers x_1, \ldots, x_K and the lengths $d_{1,K+1}, \ldots, d_{K,K+1}$ of the radii [50]. Call $P = \bigcap_{i \leq K} S^{K-1}(x_i, d_{i,K+1})$ be the intersection of these K spheres and $U^- = \{x_i \mid i \leq K\}$. If dim aff $(U^-) < K - 1$ then |P| is uncountable [121, Lemma 3] (see Fig. 3.7). Otherwise, if dim aff $(U^-) = K - 1$, then $|P| \in \{0,1,2\}$ [121, Lemmata 1-2]. We also remark that the condition dim aff $(U^-) < K$

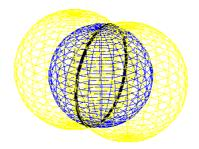


Fig. 3.7. When three sphere centers are collinear in 3D, a non-empty sphere intersection (the thick circle) has uncountable cardinality.

K-1 corresponds to requiring that $CM(\mathcal{U}^-)=0$. See [180] for a detailed treatment of sphere intersections in molecular modelling.

Now assume dim aff $(U^-) = K-1$, let x_{K+1} be a given point in P and let $U = U^- \cup \{x_{K+1}\}$. The inequalities $\Delta_K(U) \geq 0$ (see Eq. (2.1)) are called *simplex inequalities* (or *strict* simplex inequalities if $\Delta_K(U) > 0$). We remark that, by definition of the Cayley-Menger determinant, the simplex inequalities are expressed in terms of the squared values d_{uv} of the distance function, rather than the points in U. Accordingly, given a weighted clique $\mathbf{K} = (U, E, d)$ where |U| = K + 1, we can also denote the simplex inequalities as $\Delta_K(U, d) \geq 0$. If the simplex inequalities fail to hold, then the clique cannot be realized in \mathbb{R}^K , and $P = \emptyset$. If $\Delta_K(U, d) = 0$ the simplex has zero volume, which implies that |P| = 1 by [121, Lemma 1]. If the strict simplex inequalities hold, then |P| = 2 by [121, Lemma 2] (see Fig. 3.8). In summary, if $\mathsf{CM}(U^-) = 0$ then P is uncountable, if $\Delta_K(U, d) = 0$ then |P| = 1, and all other cases lead to $|P| \in \{0, 2\}$.

Considering the uniform probability distribution on \mathbb{R}^K , endowed with the Lebesgue measure, the probability of any randomly sampled point belonging to any given set having Lebesgue measure zero is equal to zero. Since both $\{x \in \mathbb{R}^{K^2} \mid \mathsf{CM}(\mathcal{U}^-)\}$ and $\{x \in \mathbb{R}^{K^2} \mid \Delta_K(U,d) = 0\}$ are (strictly) lower dimensional manifolds in \mathbb{R}^{K^2} , they have Lebesgue measure zero. Thus the probability of having |P| = 1 or P uncountable for any given $x \in \mathbb{R}^{K^2}$ is zero. Furthermore, if we assume $P \neq \emptyset$, then |P| = 2 with probability 1. We extend this notion to hold for any given sentence $\mathsf{p}(x)$: the statement " $\forall x \in Y$ ($\mathsf{p}(x)$ with probability 1)" means that the statement

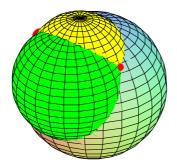


Fig. 3.8. General case for the intersection P of three spheres in \mathbb{R}^3 .

p(x) holds over a subset of Y having the same Lebesgue measure as Y. Typically, this occurs whenever p is a geometrical statement about Euclidean space that fails to hold for strictly lower dimensional manifolds. These situations, such as collinearity causing an uncountable P in Fig. 3.7, are generally described by equations. Notice that an event can occur with probability 1 conditionally to another event happening with probability 0. For example, we shall show in Sect. 3.3.8 that the cardinality of the solution set of YES instances of the $^{\kappa}DMDGP$ is a power of two with probability 1, even though a $^{\kappa}DMDGP$ instance has probability 0 of being a YES instance, when sampled uniformly in the set of all $^{\kappa}DMDGP$ instances.

We remark that our notion of "statement holding with probability 1" is different from the genericity assumption which is used in early works in graph rigidity (see Sect. 4.2 and [48]): a finite set S of real values is generic if the elements of S are algebraically independent over \mathbb{Q} , i.e. there exists no rational polynomial whose set of roots is S. This requirement is sufficient but too stringent for our aims. The notion we propose might be seen as an extension to Graver's own definition of genericity, which he appropriately modified to suit the purpose of combinatorial rigidity: all minors of the complete rigidity matrix must be nontrivial (see Sect. 4.2.2 and [89]).

Lastly, most computer implementations will only employ (a subset of) rational numbers. This means that the genericity assumption based on algebraic independence can only ever work for sets of at most one floating point number (any other being trivially linearly dependent on it), which makes the whole exercise futile (as remarked in [97]). The fact that \mathbb{Q} has Lebesgue measure 0 in \mathbb{R} also makes our notion theoretically void, since it destroys the possibility of sampling in a set of positive Lebesgue measure. But the practical implications of the two notions are different: whereas no two floating points will ever be algebraically independent, it is empirically extremely unlikely that any sampled vector of floating point numbers should belong to a manifold defined by a given set of rational equations. This is one more reason why we prefer our "probability 1" notion to genericity.

3.3.3. The Discretizable Vertex Ordering Problem. The theory of sphere intersections, as described in Sect. 3.3.2, implies that if there exists a vertex order on V such that each vertex v such that $\rho(v) > K$ has exactly K adjacent predecessors, then with probability 1 we have $|X| = 2^{n-K}$. If there are at least K adjacent predecessors, $|X| \leq 2^{n-K}$ as either or both positions x_v^0, x_v^1 for v might be infeasible with respect to some distances. In the rest of this paper, to simplify notation we identify each vertex

 $v \in V$ with its (unique) rank $\rho(v)$, let $V = \{1, \ldots, n\}$, and write, e.g. u - v to mean $\rho(u) - \rho(v)$ or v > K to mean $\rho(v) > K$.

In this section we discuss the problem of identifying an order with the properties above. Formally, the DVOP asks to find a vertex order on V such that $G[\{1,\ldots,K\}]$ is a K-clique and such that $\forall v>K$ ($|N(v)\cap\gamma(v)|\geq K$). We ask that the first K vertices should induce a clique in G because this will allow us to realize the first K vertices uniquely — it is a requirement of discretizable DGPs that a realization should be known for the first K vertices.

The DVOP is **NP**-complete by trivial reduction from K-clique. An exponential time solution algorithm consists in testing each subset of K vertices: if one is a clique, then try to build an order by greedily choosing a next vertex with the largest number of adjacent predecessors, stopping whenever this is smaller than K. This yields an $O(n^{K+3})$ algorithm. If K is a fixed constant, then of course this becomes a polynomial algorithm, showing that the DVOP with fixed K is in **P**. Since DGP applications rarely require a variable K, this is a positive result.

The computational results given in [121] show that solving the DVOP as a preprocessing step sometimes allows the solution of a sparse PDB instance whose backbone order is not a DVOP order. This may happen if the distance threshold used to generate sparse PDB instances is set to values that are lower than usual (e.g. 5.5Å instead of 6Å).

3.3.4. The Discretizable Distance Geometry Problem. The input of the DDGP consists of:

- a simple weighted undirected graph G = (V, E, d);
- an integer K > 0;
- \bullet an order on V such that:
 - for each v > K, the set $N(v) \cap \gamma(v)$ of adjacent predecessors has at least K elements;
 - for each v > K, $N(v) \cap \gamma(v)$ contains a subset U_v of exactly K elements such that:
 - * $G[U_v]$ is a K-clique in G;
 - * strict triangular inequalities $\Delta_{K-1}(U_v, d) > 0$ hold (see Eq. (2.1));
- a valid realization \bar{x} of the first K vertices.

The DDGP asks to decide whether \bar{x} can be extended to a valid realization of G [121]. The DDGP with fixed K is denoted by DDGP_K; the DDGP₃ is discussed in [167].

We remark that any method that computes x_v in function of its adjacent predecessors is able to employ a current realization of the vertices in U_v during the computation of x_v . As a consequence, $\Delta_{K-1}(U_v,d)$ is well defined (during the execution of the algorithm) even though $G[U_v]$ might fail to be a clique in G. Thus, more DGP instances beside those in the DDGP can be solved with a DDGP method of this kind. To date, we failed to find a way to describe such instances a priori. The DDGP is **NP**-hard because it contains the DMDGP (see Sect. 3.3.7 below), and there is a reduction from SUBSET-SUM [80] to the DMDGP [127].

3.3.5. The Branch-and-Prune algorithm. The recursive step of an algorithm for realizing a vertex v given an embedding x' for $G[U_v]$, where U_v is as given in Sect. 3.3.4, is shown in Alg. 1. We recall that $S^{K-1}(y,r)$ denotes the sphere in \mathbb{R}^K centered at y with radius r. By the discretization due to sphere intersections, we note that $|P| \leq 2$. The Branch-and-Prune (BP) algorithm consists in calling $BP(K+1,\bar{x},\varnothing)$. The BP finds the set X of all valid realizations of a DDGP instance graph G=(V,E,d) in \mathbb{R}^K modulo rotations and translations [144, 127, 167]. The

Algorithm 1 BP (v, \bar{x}, X)

```
Require: A vertex v \in V \setminus [K], an embedding x' for G[U_v], a set X.

1: P = \bigcap_{\substack{u \in N(v) \\ u < v}} S^{K-1}(x'_u, d_{uv});

2: for x_v \in P do
           x = (x', x_v)
           if v = n then
  4:
               X \leftarrow X \cup \{x\}
  5:
  6:
           else
  7:
               BP(v+1,x,X)
  8:
           end if
  9: end for
```

structure of its recursive calls is a binary tree (called the BP tree), which contains 2^{n-K} nodes in the worst case; this makes BP a worst-case exponential algorithm. Fig. 3.9 gives an example of a BP tree.

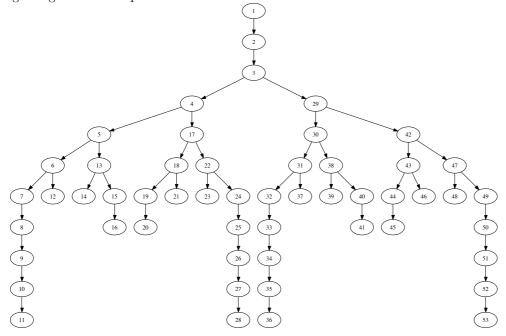


Fig. 3.9. An example of BP tree on the random instance lavor11_7 [120]. Pruning edges (see Sect. 3.3.5.1) are as follows: $N(2) = \{9\}$, $N(3) = N(4) = \{8, 9, 10\}$, $N(5) = \{9, 10\}$, $N(6) = \{10\}$, $N(7) = \{11\}.$

Realizations $x \in X$ can also be represented by sequences $\chi(x) \in \{-1,1\}^n$ such that: (i) $\chi(x)_v = 1$ for all $v \leq K$; (ii) for all v > K, $\chi(x)_v = -1$ if $ax_v < a_0$ and $\chi(x)_v = 1$ if $ax_v \geq a_0$, where $ax = a_0$ is the equation of the hyperplane through $x(U_v) = \{x_u \mid u \in U_v\}$, which is unique with probability 1. The vector $\chi(x)$ is also known as the *chirality* [54] of x (formally, the chirality is defined to be $\chi(x)_v = 0$ if $ax = a_0$, but since this case holds with probability 0, we disregard it).

The BP (Alg. 1) can be run to termination to find all possible valid realizations of G, or stopped after the first leaf node at level n is reached, in order to find just

one valid realization of G. Compared to most continuous search algorithms we tested for DGP variants, the performance of the BP algorithm is impressive from the point of view of both efficiency and reliability, and, to the best of our knowledge, it is currently the only method that is able to find all valid realizations of DDGP graphs. The computational results in [127], obtained using sparse PDB instances as well as hard random instances [120], show that graphs with thousands of vertices and edges can be realized on standard PC hardware from 2007 in fewer than 5 seconds, to an LDE accuracy of at worst $O(10^{-8})$. Complete sets X of incongruent realizations were obtained for 25 sparse PDB instances (generation threshold fixed at 6Å) having sizes ranging from n = 57, m = 476 to n = 3861, m = 35028. All such sets contain exactly one realization with RMSD value of at worst $O(10^{-6})$, together with one or more isomers, all of which have LDE values of at worst $O(10^{-7})$ (and most often $O(10^{-12})$ or less). The cumulative CPU time taken to obtain all these solution sets is 5.87s of user CPU time, with one outlier taking 90% of the total.

3.3.5.1. Pruning devices. We partition E into the sets $E_D = \{\{u,v\} \in E \mid u \in U_v\}$ and $E_P = E \setminus E_D$. We call E_D the discretization edges and E_P the pruning edges. Discretization edges guarantee that a DGP instance is in the DDGP. Pruning edges are used to reduce the BP search space by pruning its tree. In practice, pruning edges might make the set T in Alg. 1 have cardinality 0 or 1 instead of 2, if the distance associated with them is incompatible with the distances of the discretization edges.

The pruning carried out using pruning edges is called *Direct Distance Feasibility* (DDF), and is by far the easiest, most efficient, and most generally useful. Other pruning tests have been defined. A different pruning technique called *Dijkstra Shortest Path* (DSP) was considered in [127, Sect. 4.2], based on the fact that G is a Euclidean network. Specifically, the total weight of a shortest path from u to v provides an upper bound to the Euclidean distance between x_u and x_v , and can therefore be employed to prune positions x_v which are too far from x_u . The DSP was found to be effective in some instances but too often very costly. Other, more effective pruning tests based on chemical observations, including secondary structures provided by NMR data, have been considered in [174].

3.3.6. Dual Branch-and-Prune. There is a close relationship between the DGP_K and the EDMCP (see Sect. 2.6.2) with K fixed: each DGP_K instance G can be transformed in linear time to an EDMCP instance (and vice versa) by just considering the weighted adjacency matrix of G where vertex pairs $\{u,v\} \not\in E$ correspond to entries missing from the matrix. We shall call $\mathscr{M}(G)$ the EDMCP instance corresponding to G and $\mathscr{G}(A)$ the DGP_K instance corresponding to an EDMCP instance A.

As remarked in [182], the completion in \mathbb{R}^3 of a distance (sub)matrix D with the following structure:

$$\begin{pmatrix}
0 & d_{12} & d_{13} & d_{14} & \boxed{\delta} \\
d_{21} & 0 & d_{23} & d_{24} & d_{25} \\
d_{31} & d_{32} & 0 & d_{34} & d_{35} \\
d_{41} & d_{42} & d_{43} & 0 & d_{45} \\
\boxed{\delta} & d_{52} & d_{53} & d_{54} & 0
\end{pmatrix}$$
(3.7)

can be carried out in constant time by solving a quadratic system in the unknown δ derived from setting the Cayley-Menger determinant (Sect. 2) of the distance space (X, d) to zero, where $X = \{x_1, \ldots, x_5\}$ and d is given by Eq. (3.7). This is because

the Cayley-Menger determinant is proportional to the volume of a 4-simplex, which is the (unique, up to congruences) realization of the weighted 5-clique defined by a full distance matrix. Since a simplex on 5 points embedded in \mathbb{R}^3 necessarily has 4-volume equal to zero, it suffices to set the Cayley-Menger determinant of (3.7) to zero to obtain a quadratic equation in δ .

We denote the pair $\{u,v\}$ indexing the unknown distance δ by $\mathbf{e}(D)$, the Cayley-Menger determinant of D by $\mathsf{CM}(D)$, and the corresponding quadratic equation in δ by $\mathsf{CM}(D)(\delta) = 0$. If D is a distance matrix, then $\mathsf{CM}(D)(\delta) = 0$ has real solutions; furthermore, in this case it has two distinct solutions δ^1, δ^2 with probability 1, as remarked in Sect. 3.3. These are two valid values for the missing distance d_{15} . This observation extends to general K, where we consider a (K+1)-simplex realization of a weighted near-clique (defined as a clique with a missing edge) on K+2 vertices.

3.3.6.1. BP in distance space. In this section we discuss a coordinate-free BP variant that takes decisions about distance values on missing edges rather than on realization of vertices in \mathbb{R}^K . We are given a DDGP instance with a graph G=(V,E) and a partial embedding \bar{x} for the subgraph G[[K]] of G induced by the set [K] of the first K vertices. The DDGP order on V guarantees that the vertex of rank K+1 has K adjacent predecessors, hence it is adjacent to all the vertices of rank $V \in [K]$. Thus, G[[K+1]] is a full (K+1)-clique. Consider now the vertex of rank K+2: again, the DDGP order guarantees that it has at least K adjacent predecessors. If it has K+1, then G[[K+2]] is the full (K+2)-clique. Otherwise G[[K+2]] is a near-clique on K+2 vertices with a missing edge $\{u,K+2\}$ for some $u \in [K+1]$. We can therefore use the Cayley-Menger determinant (see Eq. (3.7) for the special case K=3, and Sect. 2 for the general case) to compute two possible values for $d_{u,K+2}$. Because the vertex order always guarantees at least K adjacent predecessors, this procedure can be generalized to vertices of any rank v in $V \setminus [K]$, and so it defines a recursive algorithm which:

- $\bullet\,$ branches whenever a distance can be assigned two different values;
- simply continues to the next rank whenever the subgraph induced by the current K+2 vertices is a full clique;
- prunes all branches whenever the partial distance matrix defined on the current K+2 vertices has no Euclidean completion.

In general, this procedure holds for DDGP instances G whenever there is a vertex order such that each next vertex v is adjacent to K predecessors. This ensures G has a subgraph (containing v and K+1 predecessors) consisting of two (K+1) cliques whose intersection is a K-clique, i.e. a near-clique with one missing edge. There are in general two possible realizations in \mathbb{R}^K for such subgraphs, as shown in Fig. 3.10.

Alg. 2 presents the dual BP. It takes as input a vertex v of rank greater than K+1, a partial matrix A and a set $\mathscr A$ which will eventually contain all the possible completions of the partial matrix given as the problem input. For a given partial matrix A, a vertex v of $\mathscr G(A)$ and an integer $\ell \leq K$, let A_v^ℓ be the $\ell \times \ell$ symmetric submatrix of A including row and column v that has fewest missing components. Whenever A_v^{K+2} has no missing elements, the equation $\mathsf{CM}(A_v^{K+2},\delta)=0$ is either a tautology if A_v^{K+2} is a Euclidean distance matrix, or unsatisfiable in $\mathbb R$ otherwise. In the first case, we define it to have $\delta=d_{uv}$ as a solution, where u is the smallest row/column index of A_v^{K+2} . In the second case, it has no solutions.

Theorem 3.1 ([143]). At the end of Alg. 2, \mathscr{A} contains all possible completions of the input partial matrix.

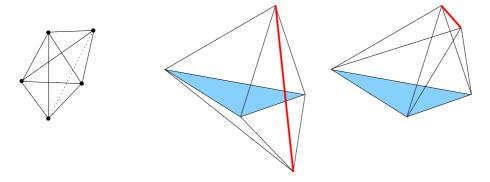


Fig. 3.10. On the left, a near clique on 5 vertices with one missing edge (dotted line). Center and right, its two possible realizations in \mathbb{R}^3 (missing distance shown in red).

Algorithm 2 dBP (v, A, \mathscr{A})

```
Require: A vertex v \in V \setminus [K+1], a partial matrix A, a set \mathscr{A}.
  1: P = \{ \delta \mid \mathsf{CM}(A_v^{K+2}, \delta) = 0 \}
 2: for \delta \in P do
         \{u,v\} \leftarrow \mathsf{e}(A_v^{K+2})
  4:
         if A is complete then
  5:
            \mathscr{A} \leftarrow \mathscr{A} \cup \{A\}
 6:
  7:
         else
             dBP(v+1, A, \mathscr{A})
 8:
         end if
 9:
10: end for
```

The similarity of Alg. 1 and 2 is such that it is very easy to assign dual meanings to the original (otherwise known as primal) BP algorithms. This duality stems from the fact that weighted graphs and partial symmetric matrices are "dual" to each other through the inverse mappings \mathcal{M} and \mathcal{G} . Whereas in the primal BP we decide realizations of the graph, in the dual BP we decide the completions of partial matrices, so realizations and distance matrix completions are dual to each other. The primal BP decides on points $x_v \in \mathbb{R}^K$ to assign to the next vertex v, whereas the dual BP decides on distances δ to assign to the next missing distance incident to v and to a predecessor of v; there are at most two choices of x_v as there are at most two choices for δ ; only one choice of x_v is available whenever v is adjacent to strictly more than K predecessor, and the same happens for δ ; finally, no choices for x_n are available in case the current partial realization cannot be extended to a full realization of the graph, as well as no choices for δ are available in case the current partial matrix cannot be completed to a Euclidean distance matrix. Thus, point vectors and distance values are dual to each other. The same vertex order can be used by both the primal and the dual BP (so the order is self-dual).

There is one clear difference between primal and dual BP: namely, that the dual BP needs an initial (K+1)-clique, whereas the primal BP only needs an initial K-clique. This difference also has a dual interpretation: a complete Euclidean distance matrix corresponds to two (rather than one) realizations, one being the reflection of the other through the hyperplane defined by the first K points (this is the "fourth

level symmetry" referred to in [127, Sect. 2.1] for the case K=3). We remark that this difference is related to the reason why the exact SDP-based polynomial method for realizing uniquely localizable (see Sect. 3.2.4) networks proposed in [209] needs the presence of at least K+1 anchors.

3.3.7. The Discretizable Molecular Distance Geometry Problem. The DMDGP is a subset of instances of the DDGP₃; its generalization to arbitrary K is called ${}^{\mathsf{K}}\mathsf{DMDGP}$. The difference between the DMDGP and the DDGP is that U_v is required to be the set of K immediate (rather than arbitrary) predecessors of v. So, for example, the discretization edges can also be expressed as $E_D = \{\{u,v\} \in E \mid |u-v| \leq K\}$ (see Sect. 3.3.5.1), and $x(U_v) = \{x_{v-K}, \ldots, x_{v-1}\}$. This restriction originates from the practically interesting case of realizing protein backbones with NMR data.

Since such graphs are molecular (see Sect. 3.3.1), they have vertex orders guaranteeing that each vertex v > 3 is adjacent to two immediate predecessors, as shown in Fig. 3.11. The distance $d_{v,v-2}$ is computed using the covalent bond lengths and the

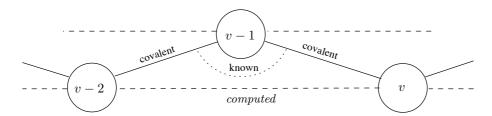


Fig. 3.11. Vertex v is adjacent to its two immediate predecessors.

angle (v-2, v-1, v), which are known because of the rigid geometry hypothesis [81]. In general, this is only enough to guarantee discretizability for K=2. By exploting further protein properties, however, we were able to find a vertex order (different from the natural backbone order) that satisfies the DMDGP definition (see Sect. 3.5.2).

Requiring that all adjacent predecessors of v must be immediate provides sufficient structure to prove several results about the symmetry of the solution set X (Sect. 3.3.8) and about the fixed-parameter tractability of the BP algorithm (Alg. 1) when solving $^{\kappa}$ DMDGPs on protein backbones with NMR data (Sect. 3.3.9). The DMDGP is **NP**-hard by reduction from Subset-Sum [127]. The result can be generalized to the $^{\kappa}$ DMDGP [146].

3.3.7.1. Mathematical programming formulation. For completeness, and convenience of mathematical programming versed readers, we provide here a MP formulation of the DMDGP. We model the choice between x_v^0, x_v^1 by using torsion angles [126]: these are the angles ϕ_v defined for each v>3 by the planes passing through $x_{v-3}, x_{v-2}, x_{v-1}$ and x_{v-2}, x_{v-1}, x_v (Fig. 3.12). More precisely, we suppose that the cosines $c_v = \cos(\phi_v)$ of such angles are also part of the input. In fact, the values for $c: V \setminus \{1, 2, 3\} \to \mathbb{R}$ can be computed using the DMDGP structure of the weighted graph in constant time using [95, Eq. (2.15)]. Conversely, if one is given precise values for the torsion angle cosines, then every quadruplet $(x_{v-3}, x_{v-2}, x_{v-1}, x_v)$ must be a rigid framework (for v>3). We let $\alpha: V \setminus \{1, 2\} \to \mathbb{R}^3$ be the normal vector to the

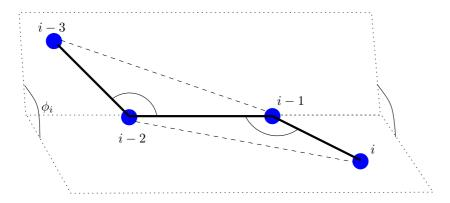


Fig. 3.12. The torsion angle ϕ_i .

plane defined by three consecutive vertices:

$$\forall v \geq 3 \quad \alpha_{v} = \begin{vmatrix} \mathbf{i} & \mathbf{j} & \mathbf{k} \\ x_{v-2,1} - x_{v-1,1} & x_{v-2,2} - x_{v-1,2} & x_{v-2,3} - x_{v-1,3} \\ x_{v,1} - x_{v-1,1} & x_{v,2} - x_{v-1,2} & x_{v,3} - x_{v-1,3} \end{vmatrix}$$

$$= \begin{pmatrix} (x_{v-2,2} - x_{v-1,2})(x_{v,3} - x_{v-1,3}) - (x_{v-2,3} - x_{v-1,3})(x_{v,2} - x_{v-1,2}) \\ (x_{v-2,1} - x_{v-1,1})(x_{v,3} - x_{v-1,3}) - (x_{v-2,3} - x_{v-1,3})(x_{v,1} - x_{v-1,1}) \\ (x_{v-2,1} - x_{v-1,1})(x_{v,2} - x_{v-1,2}) - (x_{v-2,2} - x_{v-1,2})(x_{v,1} - x_{v-1,1}) \end{pmatrix},$$

so that α_v is expressed a function $\alpha_v(x)$ of x and represented as a matrix with entries x_{vk} . Now, for every v > 3, the cosine of the torsion angle ϕ_v is proportional to the scalar product of the normal vectors α_{v-1} and α_v :

$$\forall v > 3 \quad \alpha_{v-1}(x) \cdot \alpha_v(x) = \|\alpha_{v-1}(x)\| \|\alpha_v(x)\| \cos \phi_v.$$

Thus, the following provides a MP formulation for the DMDGP:

$$\min_{x} \sum_{\{u,v\} \in E} (\|x_{u} - x_{v}\|^{2} - d_{uv}^{2})^{2}
\text{s.t.} \quad \forall v > 3 \quad \alpha_{v-1}(x) \cdot \alpha_{v}(x) = \|\alpha_{v-1}(x)\| \|\alpha_{v}(x)\| c_{v}.$$
(3.8)

We remark that generalizations of (3.8) to arbitrary (fixed) K are possible by using Graßmann-Plücker relations [32] (also see [54, Ch. 2]).

3.3.8. Symmetry of the solution set. When we first experimented with the BP on the DMDGP, we observed that |X| was always a power of two. An initial conjecture in this direction was quickly disproved by hand-crafting an instance with 54 solutions derived by the polynomial reduction of the SUBSET-SUM to the DMDGP used in the **NP**-hardness proof of the DMDGP [127]. Notwithstanding, all protein and protein-like instances we tested yielded $|X| = 2^{\ell}$ for some integer ℓ . Years later, we were able to prove that the conjecture holds on "DMDGP instances with probability 1, and also derived an infinite (but countable) class of counterexamples [151]. Aside from explaining our conjecture arising from empirical evidence, our result is also important insofar as it provides the core of a theory of partial reflections for the "DMDGP. References to partial reflections are occasionally found in the DGP literature [96, 209], but our group-theoretical treatment is an extensive addition to the current body of knowledge.

In this section we give an exposition which is more compact and hopefully clearer than the one in [151]. We focus on ${}^{\mathsf{K}}\mathsf{DMDGP}$ and therefore assume that U_v contains the K immediate predecessors of v for each v>K. We also assume G is a YES instance of the ${}^{\mathsf{K}}\mathsf{DMDGP}$, so that |P|=2 with probability 1.

3.3.8.1. The discretization group. Let $G_D=(V,E_D,d)$ be the subgraph of G consisting of the discretization edges, and X_D be the set of realizations of G_D ; since G_D has no pruning edges by definition, the BP search tree for G_D is a full binary tree and $|X_D|=2^{n-K}$. The discretization edges arrange the realizations so that, at level ℓ , there are $2^{\ell-K}$ possible positions for the vertex v with rank ℓ . We assume that |P|=2 (see Alg. 1) at each level v of the BP tree, an event which, in absence of pruning edges, happens with probability 1. Let $P=\{x_v^0,x_v^1\}$ be the two possible realizations of v at a certain recursive call of Alg. 1 at level v of the BP tree; then because P is an intersection of K spheres, x_v^1 is the reflection of x_v^0 through the hyperplane defined by $x(U_v)=\{x_{v-K},\ldots,x_{v-1}\}$. We denote this reflection operator by R_x^v .

Theorem 3.2 (Cor. 4.6 and Thm. 4.9 in [151]). With probability 1, for all v > K and u < v - K there is a set H^{uv} of 2^{v-u-K} real positive values such that for each $x \in X$ we have $||x_v - x_u|| \in H^{uv}$. Furthermore, $\forall x' \in X$, $||x_v - x_u|| = ||x'_v - x_u||$ if and only if $x'_v \in \{x_v, R_x^{u+K}(x_v)\}$. We sketch the proof in Fig. 3.13 for K = 2; the solid circles at levels 3, 4, 5 mark the locus of feasible realizations for vertices at rank 3, 4, 5 in the KDMDGP order. The dashed circles represent the spheres S_{uv}^x (see Alg. 1). Intuitively, two branches from level 1 to level 4 or 5 will have equal segment lengths but different angles between consecutive segments, which will cause the end nodes to be at different distances from the node at level 1. Observe that the number of solid circles at each level is a power of two where the exponent depends on the level index ℓ , and each solid circle contains exactly two realizations (that are reflections of each other) of the same vertex at rank ℓ .

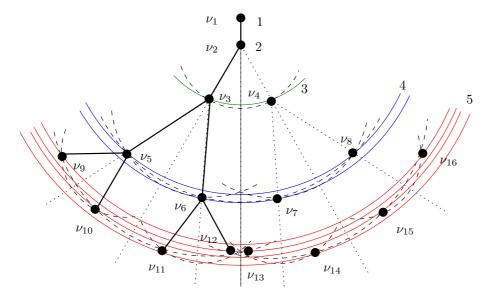


Fig. 3.13. A pruning edge $\{1,4\}$ prunes either ν_6, ν_7 or ν_5, ν_8 .

We now give a basic result on reflections in \mathbb{R}^K . For any nonzero vector $y \in \mathbb{R}^K$ let $\mathcal{R}(y)$ be the reflection operator through the hyperplane passing through the origin

and normal to y. If y is normal to the hyperplane defined by x_{v-K}, \ldots, x_{v-1} , then $\mathcal{R}^y = R^v_x$.

LEMMA 3.3 (Lemma 4.2 in [146]). Let $x \neq y \in \mathbb{R}^K$ and $z \in \mathbb{R}^K$ such that z is not in the hyperplanes through the origin and normal to x, y. Then $\mathcal{R}(x)\mathcal{R}(y)z = \mathcal{R}(\mathcal{R}(x)y)\mathcal{R}(x)z$. Thm. 3.3 provides a commutativity for reflections acting on points

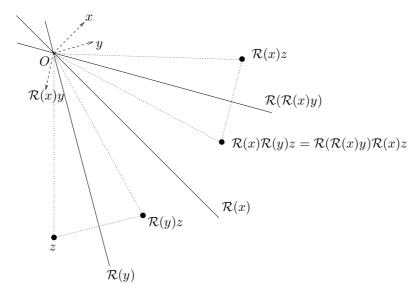


Fig. 3.14. Reflecting through $\mathcal{R}(y)$ first and $\mathcal{R}(x)$ later is equivalent to reflecting through $\mathcal{R}(x)$ first and the reflection of $\mathcal{R}(y)$ through $\mathcal{R}(x)$ later.

and hyperplanes. Fig. 3.14 illustrates the proof for K=2.

For v > K and $x \in X$ we now define partial reflection operators:

$$g_v(x) = (x_1, \dots, x_{v-1}, R_x^v(x_v), \dots, R_x^v(x_n)).$$
 (3.9)

The g_v 's map a realization x to its partial reflection with first branch at v. It is easy to show that the g_v 's are injective with probability 1 and idempotent.

LEMMA 3.4 (Lemma 4.3 in [146]). For $x \in X$ and $u, v \in V$ such that u, v > K, $g_u g_v(x) = g_v g_u(x)$.

We define the discretization group to be the symmetry group $\mathcal{G}_D = \langle g_v \mid v > K \rangle$ generated by the partial reflection operators g_v .

COROLLARY 3.5. With probability 1, \mathcal{G}_D is an Abelian group isomorphic to C_2^{n-K} (the Cartesian product consisting of n-K copies of the cyclic group of order 2). For all v > K let $\gamma_v = (1, \ldots, 1, -1_v, \ldots, -1)$ be the vector consisting of one's in the first v-1 components and -1 in the last components. Then the g_v actions are naturally mapped onto the chirality functions.

LEMMA 3.6 (Lemma 4.5 in [146]). For all $x \in X$, $\chi(g_v(x)) = \chi(x) \circ \gamma_v$, where \circ is the Hadamard product. This follows by definition of g_v and of chirality of a realization. Since, by Alg. 1, each $x \in X$ has a different chirality, for all $x, x' \in X$ there is $g \in \mathcal{G}_D$ such that x' = g(x), i.e. the action of \mathcal{G}_D on X is transitive. By Thm. 3.2, the distances associated to the discretization edges are invariant with respect to the discretization group.

3.3.8.2. The pruning group. Consider a pruning edge $\{u, v\} \in E_P$. By Thm. 3.2, with probability 1 we have $d_{uv} \in H^{uv}$, otherwise G cannot be a YES instance (against

the initial assumption). Also, again by Thm. 3.2, $d_{uv} = ||x_u - x_v|| \neq ||g_w(x)_u - g_w(x)_v||$ for all $w \in \{u + K + 1, \dots, v\}$ (e.g. the distance $\|\nu_1 - \nu_9\|$ in Fig. 3.13 is different from all its reflections $\|\nu_1 - \nu_h\|$, with $h \in \{10, 11, 12\}$, w.r.t. g_4, g_5). We therefore define the pruning group

$$\mathcal{G}_P = \langle g_w \mid w > K \land \forall \{u, v\} \in E_P \ (w \notin \{u + K + 1, \dots, v\}) \rangle.$$

By definition, $\mathcal{G}_P \leq \mathcal{G}_D$ and the distances associated with the pruning edges are invariant with respect to \mathcal{G}_P .

THEOREM 3.7 (Thm. 4.6 in [151]). The action of \mathcal{G}_P on X is transitive with

THEOREM 3.8 (Thm. 4.7 in [146]). With probability 1, $\exists \ell \in \mathbb{N} |X| = 2^{\ell}$. Proof. The argument below holds with probability 1. Since $\mathcal{G}_D \cong C_2^{n-K}$, $|\mathcal{G}_D| = C_2^{n-K}$ 2^{n-K} . Since $\mathcal{G}_P \leq \mathcal{G}_D$, $|\mathcal{G}_P|$ divides the order of $|\mathcal{G}_D|$, which implies that there is an integer ℓ with $|\mathcal{G}_P| = 2^{\ell}$. By Thm. 3.7, the action of \mathcal{G}_P on X only has one orbit, i.e. $\mathcal{G}_P x = X$ for any $x \in X$. By idempotency, for $g, g' \in \mathcal{G}_P$, if gx = g'x then g = g'. This implies $|\mathcal{G}_P x| = |\mathcal{G}_P|$. Thus, for any $x \in X$, $|X| = |\mathcal{G}_P x| = |\mathcal{G}_P| = 2^{\ell}$. \square

3.3.8.3. Practical exploitation of symmetry. These results naturally find a practical application to speed up the BP algorithm. The BP proceeds until a first valid realization is identified. It can be shown that, at that point, a set of generators for the group \mathcal{G}_P are known. These are used to generate all other valid realizations of the input graph, up to rotations and translations [165, 166]. Empirically, this cuts the CPU time to roughly 2/|X| (the factor 2 is due to the fact that the original BP already takes one reflection symmetry into account, see [127, Thm. 2]).

3.3.9. Fixed parameter tractability. As the theory of partial reflections, the proof that the BP is Fixed-Parameter Tractable (FPT) on proteins also stems from empirical evidence. All the CPU time plots versus instance size for the BP algorithm on protein backbones look roughly linear, suggesting that perhaps such instances are a "polynomial case" of the DMDGP. The results that follow provide sufficient conditions for this to be the case. We were able to verify empirically that PDB proteins conform to these conditions. These results are a consequence of the theory in Sect. 3.3.8 insofar as they rely on an exact count of the BP tree nodes at each level. We formalize this in a DAG \mathcal{D}_{uv} that represents the number of valid BP search tree nodes in function of pruning edges between two vertices $u, v \in V$ such that v > K and u < v - K (see Fig. 3.15). The first row in Fig. 3.15 shows different values for the rank of v w.r.t. u; an arc labelled with an integer i implies the existence of a pruning edge $\{u+i,v\}$ (arcs with \vee -expressions replace parallel arcs with different labels). An arc is unlabelled if there is no pruning edge $\{w,v\}$ for any $w \in \{u,\ldots,v-K-1\}$. The vertices of the DAG are arranged vertically by BP search tree level, and are labelled with the number of BP nodes at a given level, which is always a power of two by Thm. 3.8. A path in this DAG represents the set of pruning edges between u and v, and its incident vertices show the number of valid nodes at the corresponding levels. For example, following unlabelled arcs corresponds to no pruning edge between u and v and leads to a full binary BP search tree with 2^{v-K} nodes at level v.

For a given G_D , each possible pruning edge set E_P corresponds to a path spanning all columns in \mathcal{D}_{1n} . Instances with diagonal (Prop. 3.9) or below-diagonal (Prop. 3.10) E_P paths yield BP trees whose width is bounded by $O(2^{v_0})$. Since v_0 is usually small w.r.t. n, the multiplying constant 2^{v_0} is not prohibitively large.

Proposition 3.9 (Prop. 5.1 in [146]). If $\exists v_0 > K$ s.t. $\forall v > v_0 \ \exists u < v - K$ with $\{u,v\}\in E_P$ then the BP search tree width is bounded by 2^{v_0-K} . This corresponds

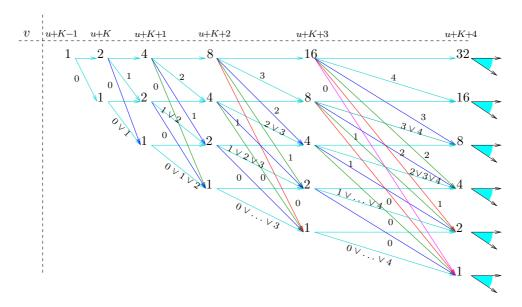


Fig. 3.15. Number of valid BP nodes (vertex label) at level $u + K + \ell$ (column) in function of the pruning edges (path spanning all columns).

to a path $p_0 = (1, 2, \dots, 2^{v_0 - K}, \dots, 2^{v_0 - K})$ that follows unlabelled arcs up to level v_0 and then arcs labelled $v_0 - K - 1$, $v_0 - K - 1 \vee v_0 - K$, and so on, leading to nodes that are all labelled with $2^{v_0 - K}$ (Fig. 3.16, top).

PROPOSITION 3.10 (Prop. 5.2 in [146]). If $\exists v_0 > K$ such that every subsequence s of consecutive vertices $>v_0$ with no incident pruning edge is preceded by a vertex v_s such that $\exists u_s < v_s \ (v_s - u_s \ge |s| \land \{u_s, v_s\} \in E_P)$, then the BP search tree width is bounded by 2^{v_0-K} . This situation corresponds to a below-diagonal path (Fig. 3.16, bottom). In general, for those instances for which the BP search tree width has a $O(2^{v_0} \log n)$ bound, the BP has a worst-case running time $O(2^{v_0} L 2^{\log n}) = O(Ln)$, where L is the complexity of computing T. Since L is typically constant in n [67], for such cases the BP runs in time $O(2^{v_0} n)$. Let $V' = \{v \in V \mid \exists \ell \in \mathbb{N} \ (v = 2^{\ell})\}$.

PROPOSITION 3.11 (Prop. 5.3 in [146]). If $\exists v_0 > K$ s.t. for all $v \in V \setminus V'$ with $v > v_0$ there is u < v - K with $\{u, v\} \in E_P$ then the BP search tree width at level n is bounded by $2^{v_0}n$. This corresponds to a path roughly along the diagonal apart from logarithmically many vertices in V (those in V'), at which levels the BP doubles the number of search nodes (Fig. 3.17). For a pruning edge set E_P as in Prop. 3.11, or yielding a path below it, the BP runs in $O(2^{v_0}n^2)$.

3.3.9.1. Empirical verification. On a set of 45 protein instances from the Protein Data Bank (PDB), 40 satisfy Prop. 3.9, and 5 satisfy Prop. 3.10, all with $v_0 = 4$ [146]. This is consistent with the computational insight [127] that BP empirically displays a polynomial (specifically, linear) complexity on real proteins.

3.3.10. Development of the Branch-and-Prune algorithm. To the best of our knowledge, the first discrete search method for the MDGP that exploits the intersection of three spheres in \mathbb{R}^3 was proposed by three of the co-authors of this survey (CL, LL, NM) in 2005 [122], in the framework of a quantum computing algorithm. Quite independently, the GB algorithm was extended in 2008 [236] to deal with intersections of three rather than four spheres. Interestingly, as remarked in Sect. 3.2.3,

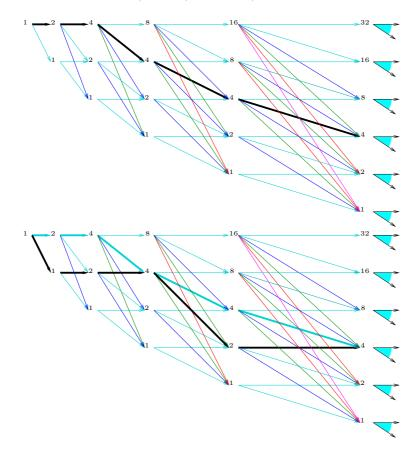


Fig. 3.16. A path p_0 yielding treewidth 4 (top) and another path below p_0 (bottom).

another extension to the same case was proposed by a different research group in the same year [39]. By contrast, the idea of a vertex order used to find realizations iteratively was already present in early works in statics [193, 98] (see Sect. 4.2) and was first properly formalized in [99] (see Sect. 4.2.3).

The crucial idea of combining the intersection of three spheres with a vertex ordering which would offer a theoretical guarantee of exactness occurred in June 2005, when two of the co-authors of this survey (CL, LL) met during an academic visit to Milan. The first version of the BP algorithm was conceived, implemented and computationally validated during the summer of 2005: this work, however, only appeared in 2008 [144] due to various editorial mishaps. Between 2005 and 2008 we kept on working at the theory of the DMDGP; we were able to publish an arXiv technical report in 2006 [124], which was eventually completed in 2009 and published online in 2011 [127]. Remarkably, our own early work on BP and an early version of [236] were both presented at the International Symposium on Mathematical Programming (ISMP) in Rio de Janeiro already in 2006.

Along the years we improved and adapted the original BP [144] to further settings. We precisely defined the DGP subclasses on which it works, and proved it finds *all* realizations in X for these subclasses [124, 130, 127, 167]. We discussed how to determine a good vertex order automatically [121]. We tested and fine-tuned the BP to proteins [173]. We compared it with other methods [176]. We tried to decompose

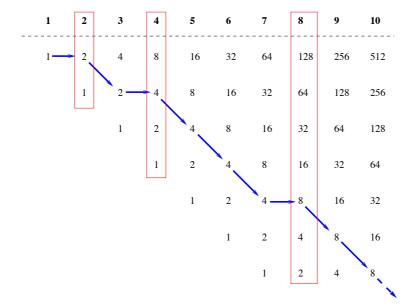


Fig. 3.17. A path yielding treewidth O(n).

the protein backbone in order to reduce the size of the BP trees [179]. We adapted it to work with intervals instead of exact distances [164, 134, 169, 129]. We engineered it to work on distances between atoms of given type (this is an important restriction of NMR experiments) [131, 132, 168, 133, 135]. We generalized it to arbitrary values of K and developed a theory of symmetries in protein backbones [148, 151, 149]. We exploited these symmetries in order to immediately reconstruct all solutions from just one [165, 166]. We showed that the BP is fixed-parameter tractable on proteinlike instances and empirically appears to be polynomial on proteins [150, 146]. We derived a dual BP which works in distance rather than realization space [143]. We put all this together so that it would work on real NMR data [174, 155]. We started working on embedding the side chains [191]. We took some first steps towards applying BP to more general molecular conformation problems involving energy minimization [136]. We provided an open-source [175] implementation and tested some parallel ones [172, 87]. We wrote a number of other surveys [125, 147, 128, 170], but none as extensive as the present one. We also edited a book on the subject of distance geometry and applications [171].

3.4. Interval data. In this section we discuss methods that target an MDGP variant, called iMDGP, which is closer to the real NMR data: edges $\{u,v\} \in E$ are weighted with real intervals $\mathbf{d}_{uv} = [d_{uv}^L, d_{uv}^U]$ instead of real values. These intervals occur in practice because, as all other physical experiments, NMR outputs data with some uncertainty, which can be modelled using intervals. The iMDGP therefore consists in finding $x \in \mathbb{R}^K$ that satisfies the following set of nonlinear inequalities:

$$\forall \{u, v\} \in E \quad d_{uv}^{L} \le ||x_u - x_v|| \le d_{uv}^{U}. \tag{3.10}$$

The MP formulation (3.1) can be adapted to deal with this situation in a number of ways, such as, e.g.:

$$\min_{x} \sum_{\{u,v\} \in E} (\max(d_{uv}^{L} - ||x_{u} - x_{v}||, 0) + \max(||x_{u} - x_{v}|| - d_{uv}^{U}, 0)), \tag{3.11}$$

$$\min_{x} \sum_{\{u,v\} \in E} (\max((d_{uv}^{L})^{2} - ||x_{u} - x_{v}||^{2}, 0) + \max(||x_{u} - x_{v}||^{2} - (d_{uv}^{U})^{2}, 0), \quad (3.12)$$

$$\min_{x} \sum_{\{u,v\} \in E} (\max^{2}((d_{uv}^{L})^{2} - ||x_{u} - x_{v}||^{2}, 0) + \max^{2}(||x_{u} - x_{v}||^{2} - (d_{uv}^{U})^{2}, 0))(3.13)$$

Problem (3.13) is often appropriately modified to avoid bad scaling (which occurs whenever the observed distances differ in the order of magnitude):

$$\min_{x} \sum_{\{u,v\} \in E} (\max^{2}(\frac{(d_{uv}^{L})^{2} - ||x_{u} - x_{v}||^{2}}{(d_{uv}^{L})^{2}}, 0) + \max^{2}(\frac{||x_{u} - x_{v}||^{2} - (d_{uv}^{U})^{2}}{(d_{uv}^{U})^{2}}, 0)).$$
(3.14)

3.4.1. Smoothing-based methods. Several smoothing-based methods (e.g. DG-SOL and DCA, see Sect. 3.2.2) have been trivially adapted to solve (3.13) and/or (3.14).

3.4.1.1. Hyperbolic smoothing. The hyperbolic smoothing described in [210] is specifically suited to the shape of each summand in (3.11), as shown in Fig. 3.18. The actual solution algorithm is very close to the one employed by DGSOL (see

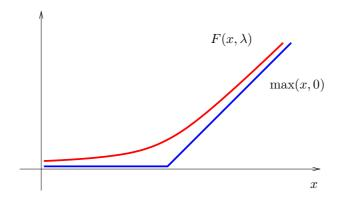


Fig. 3.18. The function $\max(x,0)$ and its hyperbolic smoothing $F(x,\lambda)$.

Sect. 3.2.2). Given the fact that the smoothing is not "general-purpose" (as the Gaussian transform is), but is specific to the problem at hand, the computational results improve. It should be noted, however, that this approach gives best results for near cubic grid arrangements.

3.4.2. The EMBED algorithm. The EMBED algorithm, proposed by Crippen and Havel [54], first completes the missing bounds and refines the given bounds using triangle and tetrangle inequalities. Then, a trial distance matrix D' is randomly generated, and a solution is sought using a matrix decomposition method [30]. Since the distance matrix D' is not necessarily Euclidean [71], the solution may not satisfy (3.10). If this is the case, the final step of the algorithm is to minimize the distance violations using the previous solution as the initial guess. More details can be found in [228, 94].

3.4.3. Monotonic Basin Hopping. A Monotonic Basin Hopping (MBH) algorithm for solving (3.13)-(3.14) is employed in [93]. Let \mathscr{L} be the set of local optima of (3.3) and $\mathscr{N}: \mathbb{R}^3 \to \mathscr{P}(\mathbb{R}^3)$ (where $\mathscr{P}(S)$ denotes the power set of S) be some appropriate neighbourhood structure. A artial order \square on \mathscr{L} is assumed to exist: $x \square y$ implies $y \in \mathscr{N}(x)$ and f(x) > f(y). A funnel is a subset $\mathscr{F} \subseteq \mathscr{L}$ such that for each $x \in \mathscr{F}$ there exists a chain $x = x^0 \square x^1 \square \cdots \square x^t = \min \mathscr{F}$ (the situation is described in Fig. 3.19). The MBH algorithm is as follows. Starting with a current

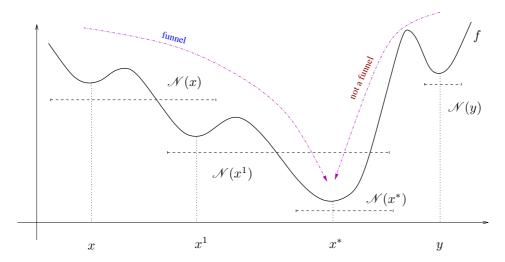


FIG. 3.19. The dashed horizontal lines indicate the extent of the neighbourhoods. The set $\mathscr{F} = \{x, x^1, x^*\}$ is a funnel, because $x \sqsupset x^1 \sqsupset x^* = \min \mathscr{F}$. The set $\{x^*, y\}$ is not a funnel, as $y \notin \mathscr{N}(x^*)$.

solution $x \in \mathcal{F}$, sample a new point $x' \in \mathcal{N}(x)$ and use it as the starting point for a local NLP solver; repeating this sufficiently many times will yield the next optimum x^1 in the funnel. This is repeated until improvements are no longer possible. The MBH is also employed within a population-based metaheuristic called Population Basin Hopping (PBH), which explores several funnels in parallel.

3.4.4. Alternating Projections Algorithm. The Alternating Projection Algorithm (APA) [185] is an application of the more general Successive Projection Methodology (SPM) [91, 223] to the iMDGP. The SPM takes a starting point and projects it alternately on the two convex sets, attempting to reach a point in their intersection (Fig. 3.20).

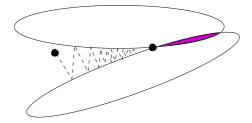


Fig. 3.20. The SPM attempts to find a point in the intersection of two convex sets.

In the APA, the starting point is a given pre-distance matrix $D = (\delta_{uv})$, i.e. an

 $n \times n$ symmetric matrix with non-negative components and zero diagonal. D is generated randomly so that $d_{uv}^L \leq \delta_{uv} \leq d_{uv}^U$ for all $\{u,v\} \in E$ and $\delta_{uv} = 0$ otherwise. By Schoenberg's Theorem 2.2 and Eq. (2.4), if we let $P = I - \frac{1}{n} \mathbf{1} \mathbf{1}^{\top}$ and $A = -\frac{1}{2}PDP$, where I is the $n \times n$ identity matrix and $\mathbf{1}$ is the all-one n-vector, D is a Euclidean distance matrix if and only if A is positive semi-definite. Notice that P is the orthogonal projection operator on the subspace $M = \{x \in \mathbb{R}^n \mid x^{\top} \mathbf{1} = 0\}$ of vectors orthogonal to $\mathbf{1}$, so D is a Euclidean distance matrix if and only if D is negative semidefinite on M [83]. On the other hand, a necessary condition for any matrix to be a Euclidean distance matrix is that it should have zero diagonal. This identifies the two convex sets on which the SPM is run: the set P of matrices which are negative semidefinite on M, and the set P0 of zero-diagonal matrices. The projection operator for P1 is $Q(D) = PU\Lambda^-UP$, where $U\Lambda U$ 1 is the spectral decomposition of D2 and A1 is the nonpositive part of A1, and the projection operator for P2 is Q'(D) = D1 diag(D)2.

Although the convergence proofs for the SPM assumes an infinite number of iterations in the worst case, empirical tests suggest that five iterations of the APA are enough to get satisfactory results. The APA was tested on the bovine pancreatic trypsin inhibitor protein (qlq), which has 588 atoms including side-chains.

3.4.5. The GNOMAD iterative method. The GNOMAD algorithm [234] (see Alg. 3) is a multi-level iterative method, which tries to arrange groups of atoms at the highest level, then determines an appropriate order within each group using the contribution of each atom to the total error, and finally, at the lowest level, performs a set of atom moves within each group in the prescribed order. The method exploits several local NLP searches (in low dimension) at each iteration, as detailed below. The constraints exploited in Step 7 are mostly given by van der Waals distances

Algorithm 3 GNOMAD

```
\{C_1,\ldots,C_\ell\} is a vertex cover for V
   for i \in \{1, ..., \ell\} do
       while termination condition not met do
 3:
         determine an order < on C_i
 4:
         for v \in (C_i, <) do
 5:
            find search direction \Delta_v for x_v (obtained by solving an NLP locally)
 6:
            determine step s_v minimizing constraint infeasibility
 7:
            x_v \leftarrow x_v + s_v \Delta_v
 8:
         end for
 9:
10:
       end while
11: end for
```

[197], which are physically inviolable separation distances between atoms.

3.4.6. Sthochastic Proximity Embedding heuristic. The basic idea of the Stochastic Proximity Embedding (SPE) [239] heuristic is as follows. All the atoms are initially placed randomly into a cube of a given size. Pairs of atoms in E are repeatedly and randomly selected; for each pair $\{u, v\}$, the algorithm checks satisfaction of the corresponding constraint in (3.10). If the constraint is violated, the positions of the two atoms are changed according to explicit formulae in order to improve the current embedding (two examples are shown in Fig. 3.21).

The SPE heuristic is shown in Alg. 4. SPE offers no guarantee to obtain a solution satisfying all constraints in (3.10), however the "success stories" reported in [102] seem to indicate this as a valid methodology.



Fig. 3.21. Local changes to positions according to discrepancy with respect to the corresponding distance.

Algorithm 4 SPE Heuristic

```
while termination condition not met do

Pick \{u, v\} \in E (||x_u - x_v|| \notin d_{uv})

Update \lambda

Let x_u \leftarrow x_u + \lambda(x_u - x_v)

Let x_v \leftarrow x_v + \lambda(x_v - x_u).

end while
```

3.5. NMR data. Nuclear Magnetic Resonance experiments are performed in order to estimate distances between some pairs of atoms forming a given molecule [237]. In solution, the molecule is subjected to a strong external magnetic field, which induces the alignment of the spin magnetic moment of the observed nuclei. The analysis of this process allows the identification of a subset of distances for certain pairs of atoms, mostly those involving hydrogens, as explained in the introduction (p. 2). In proteins, nuclei of carbons and nitrogens are also sometimes considered.

It is important to remark that some NMR signals may fail to be precise, because it is not always possible to distinguish between the atoms of the molecule. We can have this situation, for example, in proteins containing amino acids such as valines and leucines. In such a case, the distance restraints (a term used in proteomics meaning "constraints") involve a "pseudo-atom" that is placed halfway between the two undistinguished atoms [238]. Once the upper bound for the distance has been chosen when considering the pseudo-atom, its value is successively increased in order to obtain an upper bound for the real atoms.

There are also other potential sources of errors that can affect NMR data. If the molecule is not stable in solution, its conformation may change during the NMR experiments, and therefore the obtained information could be inconsistent. Depending on the machine and on the magnetic field, some noise may spoil the quality of the NMR signals from which the intervals are derived. Moreover, due to a phenomenon called "spin diffusion", the NMR signals related to two atoms could also be influenced by neighboring atoms [45]. Thus, the distances provided by NMR are imprecise not only due to noise, but also due to dynamics of the molecule in solution.

Fortunately, for molecules having a known chemical composition, such as proteins, there are a priori known distances that can be considered together with the ones obtained through NMR experiments. If two atoms are chemically bonded, their relative distance is known; this distance is subject to small variations, but it can still be considered as fixed in several applications (see the rigid geometry hypothesis, Sect. 3.3.1). Moreover, the distance between two atoms bonded to a common atom can also be estimated, because they generally form a specific angle that depends upon the kind of involved atoms. Such distances can therefore be considered precise, and provide valuable information for the solution of distance geometry problems (this follows because protein graphs are molecular, see Sect. 3.3.1).

As explained in the introduction, on p. 2, the output of a Nuclear Magnetic

Resonance experiment on a given molecule can be taken to consist of a set of triplets $(\{a,b\},d,q)$, meaning that q pairs of atoms of type a,b were observed to have distance d [18]. It turns out that NMR data can be further manipulated so that it yields a list of pairs $\{u,v\}$ of atoms with a corresponding nonnegative distance d_{uv} . Unfortunately this manipulation is rather error-prone, resulting in interval-type errors, so that the exact inter-atomic distances d_{uv} are in fact contained in given intervals $[d_{uv}^L, d_{uv}^U]$ [18]. For practical reasons, NMR experiments are most often performed on hydrogen atoms [18] (although sometimes carbons and nitrogens are also considered). Other known molecular information includes [197, 65]: the number and type of atoms in the molecules, all the covalent bonds with corresponding Euclidean distances, and all distances between atoms separated by exactly two covalent bonds.

3.5.1. Virtual backbones of hydrogens. In order to address the NMR limitation concerning the lack of data reliability for inter-atomic distances of non-hydrogen atoms, we define atomic orders limited to hydrogens, and disregard the natural backbone order during discretization. Even though we showed that this approach works on a set of artificially generated instances [135], we remarked its limitations when we tried to apply it to real NMR data. These limitations have been addressed by using re-orders (see Sect. 3.5.2).

3.5.2. Re-orders and interval discretization. In [129] we define an atomic ordering which ensures that every atom of rank > 3 is adjacent to its three immediate predecessors by means of either real-valued distances d, or interval distances \bar{d} that arise from geometrical considerations rather than NMR experiments. Specifically, with reference to Fig. 3.12, the distance $d_{i-3,i}$ belongs to a range determined by the uncertainty associated with the torsion angle ϕ_i .

We exploited three protein features to this aim: (i) using hydrogen atoms off the main backbone whenever appropriate, (ii) using the same atom more than once, (iii) remarking that interval distances \bar{d} can be replaced with finite (small) sets D of real-valued distances. Considering these properties, we were able to define a new atomic ordering for which v can be placed in a finite number of positions in the set $\{0,1,2,2|D|\}$, consistently with the known positions of the three immediate predecessors of v. Feature (i) allows us to exploit atoms for which NMR data are available. Feature (ii) allows us to exploit more than just two bond lengths on atoms with valence v0, such as carbons and nitrogens, by defining an order that includes the atom more than once. Since atoms are repeated in the order, we call these orders v129]. Feature (iii) rests on an observation concerning the resolution scope of NMR experimental techniques [178]. Fig. 3.22 shows a re-order for a small protein backbone containing 3 amino acids.

Re-orders (v_1,\ldots,v_p) deserve a further remark. We stressed the importance of strict simplex inequalities in Sect. 3.3.2, but requiring that $v_i=v_j$ for some $i\neq j$ introduces a zero distance $d(v_i,v_j)=0$. If this distance is ever used inappropriately, we might end up with a triangle with a side of zero length, which might in turn imply an infinity of possible positions for the next atom. We recall that, for any v>K, strict simplex inequalities $\Delta_{K-1}(U_v)>0$ in dimension K-1 are necessary to discretization, as they avoid unwanted affine dependencies (see e.g. Fig. 3.7). By contrast, if $\Delta_K(U_v \cup \{v\})>0$ hold, then we have a K-simplex with nonzero volume, which has two possible orientations in \mathbb{R}^K : in other words, the two possible positions for x_v are distinct. If $\Delta_K(U_v \cup \{v\})=0$, however, then there is just one possible position for x_v . Thus, to preserve discretization, zero distances can never occur between pairs v_i, v_j fewer than K atoms apart, but they may occur for |i-j|=K: in this case we shall have no

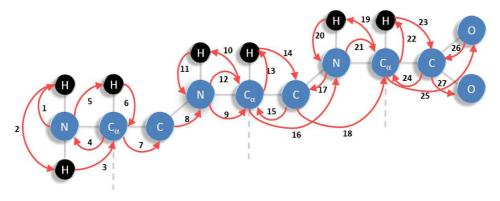


Fig. 3.22. The order used for discretizing MDGPs with interval data.

branching at level $\max(i, j)$.

Re-orders make it possible to only employ non-NMR distances for discretization. More precisely, over each set of three adjacent predecessors, only one is related by an interval distance; this interval, however, is not due to experimental imprecision in NMR, but rather to a molecular property of torsion angles. In particular, we can compute tight lower and upper bounds to these intervals; consequently, they can be discretized without loss of precision [129]. We refer to such intervals as discretizable.

3.5.3. Discrete search with interval distances. The interval BP (iBP) [129] is an extension of the BP algorithm which is able to manage interval data. The main idea is to replace, in the sphere intersections necessary for computing candidate atomic positions, a sphere by a spherical shell. Given a center $c \in \mathbb{R}^K$ and an interval $d = [d^L, d^U]$ the spherical shell centered at c w.r.t. d is $S^{K-1}(c, d^U) \setminus S^{K-1}(c, d^L)$. With K = 3, the intersection of two spheres and a spherical shell gives, with probability one, two disjoint curves in three-dimensional space (Fig. 3.23). The discretization is

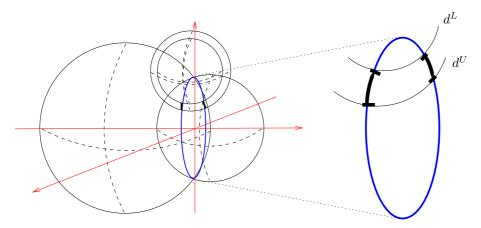


Fig. 3.23. The intersection of two spheres with a spherical shell.

still possible if some sample distances are chosen from the interval associated to the curves [178].

Similarly to the basic BP algorithm, the two main components of iBP are the branching and the pruning phases. In the branching phase, we can have 3 different

situations, depending on the distance d(i-3,i) (see Fig. 3.22). If d(i-3,i)=0, the current atom i already appeared previously in the order, which means that the only feasible position for i is the same as i-3. If d(i-3,i) is a precise distance, then 3 spheres are intersected, and only two positions are found with probability one. Finally, if d(i-3,i) is a discretizable interval $[d^L_{i-3,i}, d^U_{i-3,i}]$, as specified in Sect. 3.5.2, we choose D values from the interval. This yields a choice of 2D candidate atomic solutions for i.

If the discretization order in Fig. 3.22 is employed for solving NMR instances, (precise) distances derived from the chemical composition of proteins are used for performing the discretization, whereas interval distances from NMR experiments are used for pruning purposes only. The consequent search tree is no longer binary: every time a discretizable interval is used for branching, the current node has at most 2D subnodes. The advantage is that the generation of the search tree is not affected by experimental errors caused by the NMR machinery.

In order to discretize instances related to entire protein conformations, it is necessary to identify a discretization order for all side chains for the 20 amino acids that can be involved in the protein synthesis. This is a nontrivial task, because side chains have more complex structures with respect to the part which is common to each amino acid, and they may contain many atoms. However, side chains can be of fundamental importance in the identification of protein conformations, because many distances obtained by NMR experiments may regard hydrogen atoms contained in side chains. First efforts towards extending the BP algorithm so that it can calculate the whole three-dimensional structure of a protein, including its side chains, can be found in [191].

- 4. Engineering applications. In this section, we discuss other well-known applications of distance geometry: wireless networks, statics, data visualization and robotics. In wireless networks, mobile sensors can usually estimate their pairwise distance by measure how much battery they use in order to communicate. These distances are then used to find the positions of each sensor (see Sect. 4.1). Statics is the field of study of the equilibrium of rigid structures (mostly man-made, such as buildings or bridges) under the action of external forces. A well-known model for such structures is the bar-and-joint framework, which is essentially a weighted graph. The main problem is that of deciding whether a given graph, with a given distance function on the edges, is rigid or not. An associated problem is that of deciding whether a given graph models a rigid structure independently of the distance function (see Sect. 4.2).
- 4.1. Wireless sensor networks. The position of wireless mobile sensors (e.g. smartphones, identification badges and so on) is, by its very definition, local to the sensor carrier at any given time. Notwithstanding, in order to be able to properly route communication signals, the network routers must be aware of the sensor positions, and adapt routes, frequencies, and network ID data accordingly. The information available to solve this problem is given by the fact that mobile sensors are always aware of their neighbouring peers (to within a certain radius r from their positions, which we shall assume constant), as well as of the amount of battery charge they use in order to communicate with each other sensor in their neighbourhood. It turns out that this quantity is strongly correlated with the Euclidean distance between the communicating sensors [195]. Moreover, certain network elements, such as routers and wireless repeaters, are fixed, hence their positions are known (such elements are called anchors or beacons). The problem of determining the sensor positions using these data

was deemed as an important one from the very inception of wireless networks [231, 78]. There are several good reasons why Global Positioning System (GPS) enabled devices may not be a valid alternative: they are usually too large, they consume too much power, and they need a line of sight with the satellites, which may not always be the case in practice (think for example of localizing sensors within a building) [195]. This problem is formalized as the WSNL (see Item 14 in the list of Sect. 1.2).

In practice, $K \in \{2,3\}$. The 3D case might occur when a single network is spread over several floors of a building, or whenever a mobile battlefield network is parachuted over a mountainous region. Moreover, because the realization represents a practically existing network, an important question is to determine what amount of data suffices for the graph to have a *unique* realization in \mathbb{R}^K . This marks a striking difference with the application of DG techniques to molecular conformation, where molecules can exist in different isomers.

The earliest connections of WSNL with DG are an SDP formulation [64] for a relaxation of the problem where the Euclidean distance between two sensors is *at most* the corresponding edge weight, and an in-depth theoretical study of the WSNL from the point of view of graph rigidity [73] (see Sect. 4.2).

4.1.1. Unique realizability. In [73, 9], the WSNL is defined to be *solvable* if the given graph has a unique valid realization, a notion which is also known as global rigidity. A graph is *globally rigid* if it has a generic realization x, and for all other realizations x', x is congruent to x'. For example, if a graph has a K-trilateration order, then it is globally rigid: comparing with DVOP orders, where each vertex is adjacent to K predecessors, the additional adjacency makes it possible to identify at most one position in \mathbb{R}^K where the next vertex in the order will be placed, if a position for all predecessors is already known. Any graph possessing a K-trilateration order is called a K-trilateration graph. Such graphs are globally rigid, and can be realized in polynomial time by simply remarking that the BP would never branch on such instances.

A graph G = (V, E) is redundantly rigid if $(V, E \setminus \{e\})$ is rigid for all $e \in E$. It was shown in [103, 48] that G is globally rigid for K=2 if and only if either G is the 2-clique or 3-clique, or G is 3-connected and redundantly rigid. Hendrickson had conjectured in [96] that these conditions would be sufficient for any value of K, but this was disproved by Connelly [47]. He also proved, in [48], that if a generic framework (G,x) has a self-stress (see Sect. 4.2.1) $\omega: E \to \mathbb{R}$ such that the $n \times n$ stress matrix, with (u,v)-th entry $(-\omega_{uv})$ if $\{u,v\}\in E, \sum_{t\in\delta(v)}\omega_{ut}$ if u=v, and 0 otherwise, has rank n-K-1, then (G,x) is globally rigid in any dimension K [48]. This condition was also proved to be necessary in [84]. Some graph properties ensuring global rigidity for $K \in \{2,3\}$ are given in [5]. A related problem, that of choosing a given subset of vertices to take the role of anchors, such that the resulting sensor network is uniquely localizable (see Sect. 3.2.4), is discussed in [76]. Several results on global rigidity (with particular attention to the case K=2) are surveyed in [105]. In particular, it is shown in [105, Thm. 11.3] that Henneberg type II steps (replace an edge $\{u, w\}$ by two edges $\{u, v\}$ and $\{v, w\}$, where v is a new vertex, then add new edges from v to K-1 other vertices different from u, w) are related to global rigidity in a similar way as Henneberg type I steps (see Sect. 4.2.3) are related to rigidity: if a globally rigid graph H is derived from a graph G with at least K+2vertices using a Henneberg type II step in \mathbb{R}^K , then G is also globally rigid.

There is an interesting variant of unique localizability which yields a subclass of DGP instances that can be realized in polynomial time. Recall that the DGP is

strongly NP-hard [196] in general. Moreover, it remains NP-hard even when the input is a unit disk graph (Sect. 4.1.4) [9], and there exists no randomized efficient algorithm even when it is known that the input graph is globally rigid [10]. The problem becomes tractable under the equivalent assumptions of K-unique localizability (a sort of unique localizability for fixed K) [209] and universal rigidity [244] (see Sect. 3.2.4). Specifically, a graph is K-uniquely localizable if: (i) it has a unique realization $x: V \to \mathbb{R}^K$, (ii) it has a unique realization $y^{\ell}: V \to \mathbb{R}^{\ell}$ for all $\ell > K$, and (iii) for all $v \in V, \ell > K$ we have $y_v^{\ell} = (x_v, \mathbf{0})$, where $\mathbf{0}$ is the zero vector in $\mathbb{R}^{\ell-K}$. Anchors play a crucial role in ensuring that the graph should be globally rigid in \mathbb{R}^K : the subgraph induced by the anchors should yield a generic globally rigid framework in \mathbb{R}^K , thus the set of anchors must have at least K+1 elements. Under these assumptions, an exact polynomial algorithm (exploiting the SDP formulation and its dual) for realizing K-uniquely localizable graphs was described in [209].

4.1.2. Semidefinite Programming. Most of the recent methods addressing the WNSL make use of SDP techniques. This is understandable in view of the relationship between DG and SDP via Thm. 2.2, and because PSD completion is actually a special case of the general SDP feasibility problem (see Sect. 2.6.1). We also mention that most SDP methods can target DGP problem variants where the edge weight d maps into bounded intervals, not only reals, and are therefore suitable for applications where distance measurements are not precise.

We believe [106] is the first reference in the literature that proposes an SDP-based method for solving MCPs (specifically, the PSDMCP). In [2], the same approach is adapted to a slightly different EDMCP formulation. Instead of a partial matrix, an $n \times n$ pre-distance matrix A is given, i.e. a matrix with zero diagonal and nonnegative off-diagonal elements. We look for an $n \times n$ Euclidean distance matrix D that minimizes $\|H \circ (A - D)\|_F$, where H is a given matrix of weights, \circ is the Hadamard product, and $\|\cdot\|_F$ is the Frobenius norm ($\|Q\|_F = \sqrt{\sum_{i,j \leq n} q_{ij}^2}$). An optional linear constraint can be used to fix some of the values of D. A reformulation of the constraint "D is a Euclidean distance matrix" to $X \succeq 0$, is derived by means of the statement that D is a Euclidean distance matrix if and only if D is negative semidefinite on the orthogonal complement of the all-one vector [86, 185] (see Sect. 3.4.4). In turn, this is related to Thm. 2.2.

In [34, 64], interestingly, the connection with SDP is not given by Thm. 2.2, but rather because the WSNL variants mentioned in the paper make use of convex norm constraints which are reformulated using Linear Matrix Inequalities (LMI). For example, if there is a direct communication link between two nodes $u, v \in V$, then $||x_u - x_v|| \le r$, where r is a scalar threshold given by the maximum communication range, the inequality can be reformulated to the following LMI:

$$\left(\begin{array}{cc} rI_2 & x_u - x_v \\ (x_u - x_v)^\top & r \end{array}\right) \succeq 0,$$

where I_K is the $K \times K$ identity matrix (with K = 2).

Biswas and Ye proposed in [27] an SDP formulation of the WSNL problem which then gave rise to a series of papers [23, 28, 24, 22, 25, 26] focusing on algorithmic exploitations of their formulation. In the spirit of [140], this can be derived from the "classic" WSNL feasibility formulation below by means of a sequence of basic

reformulations:

$$\forall \{u, v\} \in E \quad (\|x_u - x_v\|_2 = d_{uv})$$

$$\forall u \in A, v \notin A \quad (\{u, v\} \in E \to \|a_u - x_v\| = d_{uv}),$$

where $A \subseteq V$ is the set of anchors whose positions $\{a_u \mid u \in A\} \subseteq \mathbb{R}^K$ are known a priori. Let X be the $K \times n$ decision variable matrix whose v-th column is x_v . The authors remark that:

- for all $u < v \in V$, $||x_u x_v||^2 = e_{uv}^\top X^\top X e_{uv}$, where $e_{uv} = 1$ at component u, -1 at component v, and 0 elsewhere;
- for all $u \in A, v \in V$, $||a_u x_v||^2 = (a_u; e_v)^{\top} [I_K; X]^{\top} [I_K; X] (a_u; e_v)$, where $(a_u; e_v)$ is the column (K + n) vector consisting of a_u on top of e_v , with $e_V = 1$ at component v and 0 elsewhere, and $[I_K; X]$ is the $K \times (K + n)$ matrix consisting of I_K followed by X;
- matrix consisting of I_K followed by X;

 $[I_K; X]^{\top}[I_K; X] = \begin{pmatrix} I_K & X \\ X^{\top} & X^{\top}X \end{pmatrix}$, a $(K+n) \times (K+n)$ matrix denoted by Z:
- the scalar products of decision variable vectors in $X^{\top}X$ (rows of X^{\top} by columns of X) can be linearized, replacing each x_ux_v by y_{uv} , which results in substituting $X^{\top}X$ by an $n \times n$ matrix $Y = (y_{uv})$ such that $Y = X^{\top}X$.

This yields the following formulation of the WSNL:

$$\forall \{u, v\} \in E \quad e_{uv}^{\top} Y e_{uv} = d_{uv}^2$$
$$\forall u \in A, v \notin A \quad (\{u, v\} \in E \to (a_u; e_v)^{\top} Z (a_u; e_v) = d_{uv}^2)$$
$$Y = X^{\top} X.$$

The SDP relaxation of the constraint $Y = X^{\top}X$, which is equivalent to requiring that Y has rank K, consists in replacing it with $Y - X^{\top}X \succeq 0$, which is equivalent to $Z \succeq 0$. The whole SDP can be written in function of the indeterminate matrix Z as follows, using Matlab-like notation to indicate submatrices:

$$Z_{1:K,1:K} = I_K$$
 (4.1)

$$\forall u, v \in V \setminus A \quad (\{u, v\} \in E \to (\mathbf{0}; e_{uv})(\mathbf{0}; e_{uv})^{\top} \bullet Z = d_{uv}^2) \tag{4.2}$$

$$\forall u \in A, v \in V \setminus A \quad (\{u, v\} \in E \to (a_u; e_v)(a_u; e_v)^\top \bullet Z = d_{uv}^2) \tag{4.3}$$

$$Z \succ 0,$$
 (4.4)

where \bullet is the Frobenius product. This formulation was exploited algorithmically in a number of ways. As mentioned in Sect. 4.1.1 and 3.2.4, solving the SDP formulation (4.1)-(4.4) yields a polynomial-time algorithm for the DGP on uniquely localizable graphs (see Sect. 3.2.4). The proof uses the dual SDP formulation to (4.1)-(4.4) in order to show that the interior point method for SDP yields an exact solution [209, Cor. 1] and the fact that the SDP solution on uniquely localizable graphs has rank K [209, Thm. 2]. Another interesting research direction employing (4.1)-(4.4) is the edge-based SDP (ESDP) relaxation [230]: this consists in relaxing (4.4) to only hold on principal submatrices of Z indexed by A. To address the fact that SDP and ESDP formulations are very sensitive to noisy data, a robust version of the ESDP relaxation was discussed in [181] (see Sect. 3.2.4).

Among the methods based on formulation (4.1)-(4.4), [25, 26] are particularly interesting. They address the limited scaling capabilities of SDP solution techniques by

identifying vertex clusters where embedding is easier, and then match those embeddings in space using a modified SDP formulation. The vertex clusters cover V in such a way that neighbouring clusters share some vertices (these are used to "stitch together" the embeddings restricted to each cluster). The clustering technique is based on permuting columns of the distance matrix (d_{ij}) so as to try to pool the nonzeros along the main diagonal. The partial embeddings for each cluster are computed by first solving an SDP relaxation of the quadratic system (3.10) restricted to edges in the cluster, and then applying a local NLP optimization algorithm that uses the optimal SDP solution as a starting point. When the distances have errors, there may not exist any valid embedding satisfying all the distance constraints. In this case, it is likely that the SDP approach (which relaxes these constraints anyhow) will end up yielding an embedding x' which is valid in a higher dimensional space $\mathbb{R}^{K'}$ where K' > K. In such cases, x' is projected onto an embedding x in \mathbb{R}^K . Such projected embeddings usually exhibit clusters of close vertices (none of which satisfies the corresponding distance constraints), due to correct distances in the higher dimensional space being "squeezed" to their orthogonal projection into the lower dimensional space. In order to counter this type of behaviour, a regularization objective $\max \sum_{i,j \in V} ||x_i - x_j||^2$ is added to the feasibility SDP.

In [111, 110], Krislock and Wolkowicz also exploit the SDP formulations of [2] together with vertex clustering techniques in order to improve the scaling abilities of SDP solution methods (also see Sect. 3.2.4). Their facial reduction algorithm identifies cliques in the input graph G and iteratively expands them using a K-trilateration order (see Sect. 3.3). Rather than "stitching together" pieces, as in [26], the theory of facial reduction methods works by considering the SDP relaxation of the whole problem and showing how it can be simplified in presence of one or more cliques (be they intersecting or disjoint). The computational results of [111] show that the facial reduction algorithm scales extremely well (graphs up to 100,000 vertices were embedded in \mathbb{R}^2). A comparison with the BP algorithm (see Sect. 3.3.5) appears in [127, Table 6]. The BP algorithm is less accurate (the most common LDE values are $O(10^{-12})$ for BP and $O(10^{-13})$ for facial reduction) but faster (BP scores between 1% and 10% of the time taken by facial reduction).

4.1.3. Second-order cone programming. A second-order cone programming (SOCP) relaxation of the WSNL was discussed in [224]. The NLP formulation (3.1) is first reformulated as follows:

Next, the constraint $||w_{uv}||^2 = y_{uv}$ is relaxed to $||w_{uv}||^2 \le y_{uv}$. The SOCP relaxation is weaker than the SDP one ((4.1)-(4.4)), but scales much better (4000 vs. 500 vertices). It was abandoned by Tseng in favour of the ESDP [181], which is stronger than the SOCP relaxation but scales similarly.

4.1.4. Unit disk graphs. Unit disk graphs are intersection graphs of equal circles in the plane, i.e. vertices are the circle centers, and there is an edge between two vertices u, v if their Euclidean distance is at most twice the radius. Unit disk graphs provide a good model for broadcast networks, with each center representing a

mobile transmitter/receiver, and the radius representing the range. In [44], it is shown that several standard **NP**-complete graph problems are just as difficult on unit disk graphs as on general graphs, but that the maximum clique problem is polynomial on unit disk graphs (the problem is reduced to finding a maximum independent set in a bipartite graph). In [35], it is shown that even recognizing whether a graph is a unit disk graph is **NP**-hard. A slightly different version of the problem, consisting in determining whether a given weighted graph can be realized in \mathbb{R}^2 as a unit disk graph of given radius, is also **NP**-hard [9]. From the point of view of DG, it is interesting to remark that the DGP, restricted to sufficiently dense unit disk graphs and provided a partial realization is known for a subset of at least K + 1 vertices, can be solved in polynomial time [209]. If the graph is sparse, however, the DGP is still **NP**-hard [10].

The study of unit disk graphs also arises when packing equal spheres in a subset of Euclidean space [49]: the contact graph of the sphere configuration are unit disk graphs.

4.2. Statics. Statics is the study of forces acting on physical systems in static equilibrium. This means that the barycenter of the system undergoes no linear acceleration (we actually assume the barycenter to have zero velocity), and that the system does not rotate. Geometrically, with respect to a frame of reference, the system undergoes no translations and no rotations. The physical systems we are concerned with are bar-and-joint structures, i.e. three-dimensional embodiments of graph frameworks (G,x) where G is a simple weighted undirected graph and x is a valid realization thereof: joints are vertices, bars are edges, and bar lengths are edge weights. The placement of the structure in physical space provides a valid realization of the underlying graph. Because we suppose the structures to be stiff, they cannot undergo reflections, either. In short, the equivalence class of a rigid graph frameworks modulo congruences is a good representation of a structure in static equilibrium. Naturally, the supporting bar-and-joint structures of man-made constructions such as houses, buildings, skyscrapers, bridges and so on must always be in static equilibrium, for otherwise the construction would collapse.

Statics was a field of study ever since humans wanted to have roofs over their heads. The main question is the estimation of reaction forces that man-made structures have to provide in order to remain in static equilibrium under the action of external forces. In 1725, Varignon published a textbook [226] which implemented ideas he had sketched in 1687 about the application of systems of forces to different points of static structures. By the mid-1800s, there was both an algebraic and a graphical method for testing rigidity of structures. Because of the absence of computing machinery, the latter (called *graphical statics*) was preferred to the former [51, 194, 99]. Cremona proposed a graphical axiomatization of arithmetic operations in [52], whose purpose was probably that of giving an implied equivalence between two methods. J.C. Maxwell worked on both methods, publishing his results in 1864: the graphical one in [157], and the algebraic one in [158].

The link between statics and distance geometry is rigidity, which we have seen to be a fundamental idea in the conception of efficient and reliable mixed-combinatorial algorithms for the DGP and its variants. Furthermore, since statics is the most ancient application field related to distance geometry, it contains many of its historical roots and seminal ideas (this is clear when looking at the drawings contained in the tables in the back of the early books mentioned above). Accordingly, in this section we present a summary of rigidity in statics.

4.2.1. Infinitesimal rigidity. Since statics is mainly concerned with the physical three-dimensional world, we fix K=3 for the rest of this section. Consider a function $F: V \to \mathbb{R}^3$ that assigns a force vector $F_v \in \mathbb{R}^3$ to each point $x_v \in \mathbb{R}^3$ of a framework (G, x). If the framework is to be stationary, the total force and torque acting on it must be null to prevent translations (assuming a zero initial velocity of the barycenter) and rotations. This can be written algebraically [189, 216] as:

$$\sum_{v \in V} F_v = 0 \tag{4.6}$$

$$\sum_{v \in V} F_v = 0$$

$$\forall i < j \le K \quad \sum_{v \in V} (F_{vi} x_{vj} - F_{vj} x_{vi}) = 0.$$
(4.6)

A force F satisfying Eq. (4.6)-(4.7) is called an equilibrium force (or equilibrium load). Applied to bar-and-joint structures, equilibrium forces tend to compress or extend the bars without moving the joints in space. Since bars are assumed to be stiff (or equivalently, the graph edge weights are given constants), the corresponding reaction forces at the endpoint of each bar should be equal in magnitude and opposite in sign. We can define these reaction forces by means of an edge weighting $\omega: E \to$ \mathbb{R} representing the amount of force in each bar per unit length (ω is negative for bar tensions and positive for bar compressions). Stiffness of the structure translates algebraically to a balance of equilibrium force and reaction:

$$\forall u \in V \quad F_u + \sum_{v \in N(u)} \omega_{uv}(x_u - x_v) = 0. \tag{4.8}$$

A vector $\omega \in \mathbb{R}^m$ satisfying Eq. (4.8) is called a resolution, or resolving stress, of the equilibrium force F [189]. If F = 0, then ω is a self-stress.

For the following, we introduce (squared) edge functions and displacements. The edge function of a framework (G,x) is a function $\phi: \mathbb{R}^{nK} \to \mathbb{R}^m$ given by $\phi(x) =$ $(\|x_u - x_v\| \mid \{u, v\} \in E)$. We denote the squared edge function $(\|x_u - x_v\|^2 \mid \{u, v\} \in E)$ E) by ϕ^2 . The edge displacement of a framework (G, x), with respect to a displacement y, is a continuous function $\mu:[0,1]\to\mathbb{R}^m$ given by $\mu(t)=(\|y_u(t)-y_v(t)\|\mid\{u,v\}\in$ E). We denote the squared edge displacement $(\|y_u(t) - y_v(t)\|^2 | \{u, v\} \in E)$ by μ^2 .

Eq. (4.8) can also be written as

$$\frac{1}{2} (\mathrm{d}\phi^2)^\top \omega = -F,\tag{4.9}$$

where $d\phi^2$ is the matrix whose $\{u,v\}$ -th row encodes the derivatives of the $\{u,v\}$ -th component of the squared edge function $\phi^2(x)$ with respect to each component x_{vi} of x. Observe that the $\{u,v\}$ -th row of this matrix only has the six nonzero components $2(x_{ui} - x_{vi})$ and $2(x_{vi} - x_{ui})$ for $i \in \{1, 2, 3\}$ (see [189, p. 13]). If we now consider Eq. (4.9) applied to a displacement y(t) of x, differentiate it with respect to t and evaluate it at t=0, we obtain the linear system $\omega A=0$ where $A=\frac{1}{2}\mathrm{d}\phi^2$, i.e. the homogeneous version of Eq. 4.9.

Consider now a squared edge displacement $\mu^2(t)$ with respect to a flexing y of the framework (G, x). By definition of flexing, we have $\mu^2(t) = (d_{uv}^2 \mid \{u, v\} \in E)$ for all $t \in [0,1]$. Differentiating with respect to t, we obtain the scalar product relation $2(y_u(t)-y_v(t))\cdot (\frac{\mathsf{d} y_u(t)}{\mathsf{d} t}-\frac{\mathsf{d} y_v(t)}{\mathsf{d} t})=0$ (because the edge weights d_{uv} are constant with respect to t) for all $\{u,v\}\in E$. Evaluating the derivative at t=0 yields

$$\forall \{u, v\} \in E \quad (x_u - x_v) \cdot (\alpha_u - \alpha_v) = 0, \tag{4.10}$$

where $\alpha: V \to \mathbb{R}^3$ is a map that assigns initial velocities $\alpha_v = \frac{\mathsf{d}_{x_u}}{\mathsf{d}t}|_0$ to each $v \in V$. We remark that the system (4.10) can be written as $A\alpha = 0$ [82, Thm. 3.9]. We therefore have the dual relationship $\omega A = 0 = A\alpha$ between α and ω .

By definition, (G, x) is infinitesimally rigid if α only encodes rotations and translations. The above discussion should give an intuition as to why this is equivalent to stating that every equilibrium force has a resolution (see [82, 189, 216] for a full description). Indeed, infinitesimal rigidity was defined in this dual way by Whiteley [232] (who called it *static rigidity*). The matrix A above is called the *rigidity matrix* of the framework (G, x). Notice that, when a valid realization x is known for G, then even those distances for $\{u, v\} \notin E$ can be computed for G: when the rows of A are indexed by all unordered pairs $\{u, v\}$ we call A the *complete rigidity matrix* of (G, x).

Infinitesimal rigidity is a stricter notion than rigidity: all infinitesimally rigid frameworks are also rigid [82, Thm. 4.1]. Counterexamples to the converse of this statements, i.e. rigid frameworks which are infinitesimally flexible, usually turn out to have some kind of degeneracy: a flat triangle, for example, is rigid but infinitesimally flexible [189, Ex. 4.2]. In general, infinitesimally rigid frameworks in \mathbb{R}^K (for some integer K > 0) might fail to be infinitesimally rigid in higher-dimensional spaces [199].

4.2.2. Graph rigidity. An important practical question to be asked about rigidity is whether certain graphs give rise to infinitesimally rigid frameworks just because of their graph topology, independently of their edge weights. Bar-and-joint frameworks derived from such graphs are extremely useful in architecture and construction engineering. An important concept in answering this question is that of genericity: a realization is generic if all its vertex coordinates are algebraically independent over \mathbb{Q} . Because the algebraic numbers have Lebesgue measure zero in the real numbers, this means that the set of non-generic realizations have Lebesgue measure 0 in the set of all realizations.

Rigidity and infinitesimal rigidity are defined as properties of frameworks, rather than of graphs. It turns out, however, that if a graph possesses a single generic rigid framework, then all its generic frameworks are rigid [7, Cor. 2]. This also holds for infinitesimal rigidity [8]. Moreover, rigidity and infinitesimal rigidity are the same notion over the set of all generic frameworks [8, Sect. 3]. By genericity, this implies that in almost all cases it makes sense to speak of a "rigid graph" (rather than a rigid framework). The Graph Rigidity Problem asks, given a simple undirected graph G, whether it is generically rigid. Notice that the input, in this case, does not involve edge weights. For example, any graph is almost always flexible for large enough values of K unless it is a clique [7, Cor. 4].

We remark as an aside that, although genericity is required for laying the theoretical foundations of graph rigidity (see the proof of [82, Thm. 6.1]), in practice it is too strong. For an edge weighting to be algebraically independent over \mathbb{Q} , at most one edge weight can be rational (or even algebraic). Since computers are usually programmed to only represent rational (or at best algebraic) numbers, no generic realization can be treated exactly in any practical algorithmic implementation. The conceptual requirement that genericity is really meant to convey is that an infinitesimally rigid generic realization will stay rigid even though the edge weighting is perturbed slightly [199]. The definition given in [89] is more explicit in this sense: a realization is generic if all the nontrivial minors of the complete rigidity matrix have nonzero value. Specifically, notice that the polynomials induced by each minor are algebraic relations between the values of the components of each vector in the realization. Naturally, asking for full algebraic independence with respect to any polynomial in \mathbb{Q} guarantees Graver's

definition, but in fact, as Graver points out [90], it is sufficient to enforce algebraic independence with respect to the system of polynomials induced by the nontrivial minors of the rigidity matrix (also see Sect. 3.3.2).

Generic graph rigidity can also be described using the graphic matroid M(G) on G: a set of edges is independent if it does not contain simple cycles. The closure of an edge subset $F \subseteq E$ contains F and all edges which form simple cycles with edges of F. We call the edge set F rigid if its closure is the clique on the vertices incident on F. A graphical matroid M(G) is an abstract rigidity matroid if it satisfies two requirements: (i) if two edge sets are incident to fewer than K common vertices, the closure of their union should be the union of their closures; and (ii) if two edge sets are incident to at least K common vertices, their union should be a rigid edge set [199]. Condition (i) loosely says that if the two edge sets are not "connected enough", then their union should give rise to flexible frameworks in \mathbb{R}^K , as the common vertices can be used as a "hinge" in \mathbb{R}^K around which the two edge sets can rotate. Condition (ii) says that when no such hinges can be found, the union of the two edge sets gives rise to rigid graphs. If the only resolution to the zero equilibrium force is the zero vector, then the complete rigidity matrix has maximum rank (i.e. it has the maximum possible rank over all embeddings in \mathbb{R}^{nK}), and its rows naturally induce a matroid on the complete set of edges $\{\{u,v\} \mid u \neq v \in V\}$, called the rigidity matroid of the framework (G,x). It was shown in [89] that if x is generic, then the rigidity matroid is abstract.

4.2.3. Some classes of rigid graphs. Euler conjectured in 1766 that all graphs given by the edge incidence of any triangulated polyhedral surface are rigid in \mathbb{R}^3 . This conjecture was proven true for special cases but eventually disproved in general. Cauchy proved in 1813 that the conjecture holds for strictly convex polyhedra [40], Alexandrov proved in 1950 that it holds for convex polyhedra [1], and Gluck proved in 1975 that it also almost always holds for any triangulation of a topological sphere [82]. The general conjecture was finally disproved by Connelly in 1977 [46] using a skew octahedron.

This does not mean to say that there are no purely topological characterizations of rigid graphs. In 1911, Henneberg described two local procedures (or "steps") to construct new, larger rigid graphs from given rigid graphs [99] (if a given graph can be "deconstructed" by using the same procedures backwards, then the graph is rigid). The Henneberg type I step is as follows: start with a K-clique and add new vertices adjacent to at least K existing vertices. This defines a vertex order known as Henneberg type I order (see Sect. 1.1.2). The Henneberg type II step is somewhat more involved, and we refer the interested reader to the extensive account of Henneberg and Henneberg-like procedures which can be found in [216]. Here follows a philological note on Henneberg type I orders: although they are always referred to [99], they were actually first defined in a previous book by Henneberg [98, p. 267]. But in fact, a picture with a Henneberg type I order in \mathbb{R}^2 appeared one year earlier, in 1885, in [193, Fig. 30, Pl. XV].

Limited to \mathbb{R}^2 , a characterization of all rigid graphs G in \mathbb{R}^2 was described by Laman in 1970 [116]: |E| = 2|V| - 3 and for every subgraph (V', E') of G, $|E'| \leq 2|V'| - 3$. Equivalent but more easily verifiable conditions were proposed in [153, 186, 215]. Unluckily, such conditions do not hold for \mathbb{R}^3 . For K > 2, no such complete characterization is known as yet; an account of the current conjectures can be found in [233, 104], and a heuristic method was introduced in [208].

4.3. Other applications. DG is not limited to these applications, however. For example, an application to the synchronization of clocks from the measure of

time offsets between pairs of clocks is discussed in [203]. This, incidentally, is the only engineering application of the DGP₁ we are aware of. The solution method involves maximizing a quadratic form subject to normalization constraints; this is relaxed to the maximization of the same quadratic form over a sphere, which is solved by the normalized eigenvector corresponding to the largest eigenvalue. Another application is the localization and control of fleets of autonomous underwater vehicles (AUVs) [12]. This is essentially a time-dependent DGP, as the delays in sound measurements provide an estimate of AUV-to-AUV distance and an indication of how it varies in time. We remark that GPS cannot be used under water, so AUVs must resurface in order to determine their positions precisely. A third application to the quantitative analysis of music and rhythm is discussed in [60].

In the following sections, we briefly discuss two other important engineering applications of DG: data visualization by means of multidimensional scaling, and robotics, specifically inverse kinematic calculations. In the former, we aim to find a projection in the plane or the space which renders the graph visually as close as possible to the higher-dimensional picture (see Sect. 4.3.1). In the latter, the main issue is to study how a robotic arm (or system of robotic arms) moves in space in order to perform certain tasks. Known distances include those from a joint to its neighbouring joints. The main problem is that of assigning coordinate values to the position vector of the farthest joint (see Sect. 4.3.2).

4.3.1. Data visualization. Multidimensional Scaling (MDS) [33, 74] is a visualization tool in data analysis for representing measurements of dissimilarity among pairs of objects as distances between points in a low-dimensional space in such a way that the given dissimilarities are well-approximated by the distances in that space. The choice of dimension is arbitrary, but the most frequently used dimensions are 2 and 3. MDS methods differ mainly according to the distance model, but the most usual model is the Euclidean one (in order to represent correlation measurements, a spherical model can also be used). Other distances, such as the ℓ_1 norm (also called Manhattan distance) are used [6, 225]. The output of MDS provides graphical displays that allow decision makers to discover hidden structures in complex data sets.

MDS techniques have been used primarily in psychology. According to [109], the first important contributions to the theory of MDS are probably [211, 212], but they did not lead to practical methods. The contributions to the MDS methods are due to Thurstonian approach, summarized in chapter 11 of [221], although the real computational breakthrough was due to Shepard [200, 201, 202]. The next important step was given by Kruskal [112, 113], who puts Shepard's ideas on a formal way in terms of optimization of a least squares function. Two important contributions after Shepard-Kruskal works are [38] and [214].

Measurements of dissimilarity among n objects can be represented by a dissimilarity matrix $D=(d_{ij})$ [69]. The goal of MDS is to construct a set of points $x_i \in \mathbb{R}^K$ (for $i \leq n$ and K low, typically $K \in \{2,3\}$) corresponding to those n objects such that pairwise distances approximate pairwise object dissimilarities (also see the APA method in Sect. 3.4.4). MDS is complementary to Principal Component Analysis (PCA) [107, 85], in the following sense. Given a set X of n points in \mathbb{R}^H (with H "high"), PCA finds a K-dimensional subspace of \mathbb{R}^H (with K "small") on which to project X in such a way that the variance of the projection is maximum (essentially, PCA attempts to avoid projections where two distant points are projected very close). PCA might lose some distance information in the projection, but the remaining information is not distorted. MDS identifies a K-dimensional subspace τ of \mathbb{R}^H which

minimizes the discrepancy between the original dissimilarity matrix D of the points in X and the dissimilarity matrix D' obtained by the projection on τ of the points in X. In other words, MDS attempts to represents all distance information in the projection, even if this might mean that the information is distorted.

MDS and PCA methods can be considered classical approaches to a more general problem called Dimensionality Reduction [137], in the domains of computational topology and geometry. However, the nonlinear structures presented in many complex data sets are invisible to MDS and PCA. Two different methods that are able to discover such nonlinearities are Isomap [217] and Laplacian Eigenmaps [14]. The Isomap, motivated by manifold learning [154], tries to preserve the intrinsic geometry of the data by exploring geodesic distances, and the Laplacian Eigenmaps, motivated by spectral graph theory [20], are based on the Laplacian matrix of the graph associated to the problem.

4.3.2. Robotics. Kinematics is the branch of mechanics concerning the geometric analysis of motion. The kinematic analysis of rigid bodies connected by flexible joints has many similarities with the geometric analysis of molecules, when the force effects are ignored.

The fundamental DG problem in robotics is known as the Inverse Kinematic Problem (IKP — see Item 15 in the list of Sect. 1.2). Geometric constructive methods can be applied to solve the IKP [79], but algebraic techniques are more suitable to handle more general instances. Reviews of these techniques in the context of robotics and molecular conformation can be found, for example, in [177, 72, 187]. There are three main classes of methods in this category: those that use algebraic geometry, those based on continuation techniques, and those based on interval analysis.

In general, the solution of the IKP leads to a system of polynomial equations. The methods based on algebraic geometry reduce the polynomial system to a univariate polynomial, where the roots of this polynomial yield all solutions of the original system [156, 37]. Continuation methods, originally developed in [190], start with an initial system, whose solutions are known, and transform it into the system of interest, whose solutions are sought. In [222], using continuation methods, it was shown that the inverse kinematics of the general 6R manipulator (an arm system with six rotatable bonds with fixed lengths and angles [101]) has 16 solutions; more information can be found in [229].

A type of interval method applied to IKP is related to the interval version of the Newton method [184], and others are based on the iterative division of the distance space of the problem [143]. An interesting method in the latter class [218] essentially consists in solving a EDMCP whose entries are intervals (see Sect. 2.6 and 2.6.2). When the distance matrix is complete, the realization of the selected points can be carried out in polynomial time (see e.g. [207, 66]). In order to determine the values for the unknown distances, in [183], a range is initially assigned to the unknowns and their bounds are reduced using a branch-and-prune technique, which iteratively eliminates from the distance space entire regions which cannot contain any solution. This elimination is accomplished by applying conditions derived from the theory of distance geometry. This branch-and-prune technique is different from the BP algorithm discussed in Sect. 3.3 and 3.5, as the search space is continuous in the former and discrete in the latter. Another branch-and-prune scheme for searching continuous space is described in [243]. This is applied to molecular conformational calculations related to computer-assisted drug design.

5. Conclusion. Euclidean distance geometry is an extensive field with major biological, statistics and engineering applications. The foundation of its theory was laid around a century ago by mathematicians such as Cayley, Menger, Schoenberg, Blumenthal and Gödel. Recent extensions, targeting the inverse problem of determining a distance space given a partial distance function, contribute further mathematical as well as applied interest to the field. Because of the breadth and maturity of this field, our survey makes no claim to completeness; furthermore, we admit to a personal bias towards applications to molecular conformation. We strove, however, to give the reader a sufficiently informative account of the most useful, interesting, and beautiful results of Euclidean distance geometry.

Acknowledgments. We are grateful to Jon Lee, Audrey Lee-St. John, Therese Malliavin, Benoît Masson, Michael Nilges and Maxim Sviridenko for co-authoring some of the papers we wrote on different facets of this topic. We are grateful to Leandro Martinez for useful discussions, and to three anonymous referees for carefully checking and improving this paper. We also wish to thank Chiara Bellasio for providing inspiring dishes, a pleasant atmosphere and lots of patience and support during many working sessions in Paris. This work was partially supported by the Brazilian research agencies FAPESP, CNPq, CAPES, and by the French research agency ANR (project n. ANR-10-BINF-03-08 "Bip:Bip").

REFERENCES

- A. ALEXANDROV, Convex Polyhedra (in russian), Gosudarstv. Izdat. Tekhn.-Theor. Lit., Moscow, 1950.
- [2] A. ALFAKIH, A. KHANDANI, AND H. WOLKOWICZ, Solving Euclidean distance matrix completion problems via semidefinite programming, Computational Optimization and Applications, 12 (1999), pp. 13–30.
- [3] L. Hoai An, Solving large scale molecular distance geometry problems by a smoothing technique via the gaussian transform and d.c. programming, Journal of Global Optimization, 27 (2003), pp. 375–397.
- [4] L. Hoai An and P. Tao, Large-scale molecular optimization from distance matrices by a d.c. optimization approach, SIAM Journal on Optimization, 14 (2003), pp. 77–114.
- [5] B. Anderson, P. Belhumeur, T. Eren, D. Goldenberg, S. Morse, W. Whiteley, and R. Yang, Graphical properties of easily localizable sensor networks, Wireless Networks, 15 (2009), pp. 177–191.
- [6] P. Arabie, Was Euclid an unnecessarily sophisticated psychologist?, Psychometrika, 56 (1991), pp. 567–587.
- [7] L. ASIMOW AND B. ROTH, The rigidity of graphs, Transactions of the American Mathematical Society, 245 (1978), pp. 279–289.
- [8] ——, The rigidity of graphs II, Journal of Mathematical Analysis and Applications, 68 (1979), pp. 171–190.
- [9] J. ASPNES, T. EREN, D. GOLDENBERG, S. MORSE, W. WHITELEY, R. YANG, B. ANDERSON, AND P. BELHUMEUR, A theory of network localization, IEEE Transactions on Mobile Computing, 5 (2006), pp. 1663–1678.
- [10] J. ASPNES, D. GOLDENBERG, AND R. YANG, On the computational complexity of sensor network localization, in Algorithmic Aspects of Wireless Sensor Networks, S. Nikoletseas and J. Rolim, eds., vol. 3121 of LNCS, Berlin, 2004, Springer, pp. 32–44.
- [11] L. Auslander and R. Mackenzie, Introduction to Differentiable Manifolds, Dover, New York, 1977.
- [12] A. Bahr, J. Leonard, and M. Fallon, Cooperative localization for autonomous underwater vehicles, International Journal of Robotics Research, 28 (2009), pp. 714–728.
- [13] A. BARVINOK, Problems of distance geometry and convex properties of quadratic maps, Discrete and Computational Geometry, 13 (1995), pp. 189–202.
- [14] M. Belkin and P. Niyogi, Laplacian eigenmaps for dimensionality reduction and data representation, Neural Computation, 15 (2003), pp. 1373–1396.
- [15] P. BELOTTI, J. LEE, L. LIBERTI, F. MARGOT, AND A. WÄCHTER, Branching and bounds

- tightening techniques for non-convex MINLP, Optimization Methods and Software, 24 (2009), pp. 597–634.
- [16] A. BEN-ISRAEL AND B. MOND, What is invexity?, Journal of Australian Mathematical Society B, B28 (1986), pp. 1–9.
- [17] R. Benedetti and J.-J. Risler, Real algebraic and semi-algebraic sets, Hermann, Paris, 1990.
- [18] B. Berger, J. Kleinberg, and T. Leighton, Reconstructing a three-dimensional model with arbitrary errors, Journal of the ACM, 46 (1999), pp. 212–235.
- [19] H. BERMAN, J. WESTBROOK, Z. FENG, G. GILLILAND, T. BHAT, H. WEISSIG, I.N. SHINDYALOV, AND P. BOURNE, The protein data bank, Nucleic Acid Research, 28 (2000), pp. 235–242.
- [20] N. Biggs, Algebraic Graph Theory, Cambridge University Press, Cambridge, 1974.
- [21] N. BIGGS, E. LLOYD, AND R. WILSON, Graph Theory 1736-1936, Oxford University Press, Oxford, 1976.
- [22] P. BISWAS, Semidefinite programming approaches to distance geometry problems, PhD thesis, Stanford University, 2007.
- [23] P. BISWAS, T. LIAN, T. WANG, AND Y. YE, Semidefinite programming based algorithms for sensor network localization, ACM Transactions in Sensor Networks, 2 (2006), pp. 188– 220.
- [24] P. BISWAS, T.-C. LIANG, K.-C. TOH, T.-C. WANG, AND Y. YE, Semidefinite programming approaches for sensor network localization with noisy distance measurements, IEEE Transactions on Automation Science and Engineering, 3 (2006), pp. 360–371.
- [25] P. BISWAS, K.-C. TOH, AND Y. YE, A distributed method for solving semidefinite programs arising from ad hoc wireless sensor network localization, in Multiscale Optimization Methods and Applications, W. Hager, S.-J. Huang, P. Pardalos, and O. Prokopyev, eds., Springer, New York, 2006, pp. 69–82.
- [26] —, A distributed SDP approach for large-scale noisy anchor-free graph realization with applications to molecular conformation, SIAM Journal on Scientific Computing, 30 (2008), pp. 1251–1277.
- [27] P. BISWAS AND Y. YE, Semidefinite programming for ad hoc wireless sensor network localization, in Proceedings of the 3rd international symposium on Information processing in sensor networks (IPSN04), New York, NY, USA, 2004, ACM, pp. 46–54.
- [28] ——, A distributed method for solving semidefinite programs arising from ad hoc wireless sensor network localization, in Multiscale Optimization Methods and Applications, vol. 82, Springer, 2006, pp. 69–84.
- [29] A. BJÖRNER, M. LAS VERGNAS, B. STURMFELS, N. WHITE, AND G. ZIEGLER, Oriented Matroids, Cambridge University Press, Cambridge, 1993.
- [30] L. Blumenthal, Theory and Applications of Distance Geometry, Oxford University Press, Oxford, 1953.
- [31] H. Bohr and S. Brunak, eds., Protein Folds, a Distance Based Approach, CRC, Boca Raton, 1996.
- [32] J. Bokowski and B. Sturmfels, On the coordinatization of oriented matroids, Discrete and Computational Geometry, 1 (1986), pp. 293–306.
- [33] I. Borg and P. Groenen, $Modern\ Multidimensional\ Scaling,$ Springer, New York, second ed., 2010.
- [34] S. BOYD, L. GHAOUI, E. FERON, AND V. BALAKRISHNAN, Linear Matrix Inequalities in System and Control Theory, SIAM, Philadelphia, 1994.
- [35] H. Breu and D. Kirkpatrick, Unit disk graph recognition is NP-hard, Computatinal Geometry, 9 (1998), pp. 3–24.
- [36] A. CRUM BROWN, On the theory of isomeric compounds, Transactions of the Royal Society of Edinburgh, 23 (1864), pp. 707–719.
- [37] J. CANNY AND I. EMIRIS, A subdivision-based algorithm for the sparse resultant, Journal of the ACM, 47 (2000), pp. 417–451.
- [38] J. CARROLL AND J. CHANG, Analysis of individual differences in multidimensional scaling via an n-way generalization of "Eckart-Young" decomposition, Psychometrika, 35 (1970), pp. 283-319.
- [39] R. CARVALHO, C. LAVOR, AND F. PROTTI, Extending the geometric build-up algorithm for the molecular distance geometry problem, Information Processing Letters, 108 (2008), pp. 234–237.
- [40] A.-L. CAUCHY, Sur les polygones et les polyèdres, Journal de l'École Polytechnique, 16 (1813), pp. 87–99.
- [41] A. CAYLEY, A theorem in the geometry of position, Cambridge Mathematical Journal, II (1841), pp. 267–271.

- [42] H. Chen, Distance geometry for kissing balls, Tech. Report 1203.2131v2, arXiv, 2012.
- [43] C. Chevalley, The construction and study of certain important algebras, The Mathematical Society of Japan, Tokyo, 1955.
- [44] B. CLARK, C. COLBURN, AND D. JOHNSON, Unit disk graphs, Discrete Mathematics, 86 (1990), pp. 165–177.
- [45] G. CLORE AND A. GRONENBORN, Determination of three-dimensional structures of proteins and nucleic acids in solution by nuclear magnetic resonance spectroscopy, Critical Reviews in Biochemistry and Molecular Biology, 24 (1989), pp. 479–564.
- [46] R. CONNELLY, A counterexample to the rigidity conjecture for polyhedra, Publications Mathématiques de l'IHES, 47 (1978), pp. 333–338.
- [47] ——, On generic global rigidity, applied geometry and discrete mathematics, in DIMACS Series in Discrete Mathematics and Theoretical Computer Science, vol. 4, American Mathematical Society, Providence, 1991.
- [48] R. Connelly, Generic global rigidity, Discrete Computational Geometry, 33 (2005), pp. 549–563.
- [49] J. Conway and N. Sloane, eds., Sphere Packings, Lattices and Groups, Springer, Berlin, 1993.
- [50] I. COOPE, Reliable computation of the points of intersection of n spheres in \mathbb{R}^n , Australian and New Zealand Industrial and Applied Mathematics Journal, 42 (2000), pp. C461–C477.
- [51] L. CREMONA, Le figure reciproche nella statica grafica, G. Bernardoni, Milano, 1872.
- [52] ——, Elementi di calcolo grafico, Paravia, Torino, 1874.
- [53] G. Crippen, Distance geometry for realistic molecular conformations, in Mucherino et al. [171].
- [54] G. CRIPPEN AND T. HAVEL, Distance Geometry and Molecular Conformation, Wiley, New York, 1988.
- [55] M. CUCURINGU, Y. LIPMAN, AND A. SINGER, Sensor network localization by eigenvector synchronization over the Euclidean group, ACM Transactions on Sensor Networks, (to appear).
- [56] M. CUCURINGU, A. SINGER, AND D. COWBURN, Eigenvector synchronization, graph ridigity and the molecule problem, Tech. Report 1111.3304v3[cs.CE], arXiv, 2012.
- [57] J. DATTORRO, Convex Optimization and Euclidean Distance Geometry, $\mathcal{M}\epsilon\beta$ oo, Palo Alto, 2005.
- [58] ——, Equality relating Euclidean distance cone to positive semidefinite code, Linear Algebra and its Applications, 428 (2008), pp. 2597–2600.
- [59] J. DE LEEUW AND W. HEISER, Theory of multidimensional scaling, in Classification Pattern Recognition and Reduction of Dimensionality, P. Krishnaiah and L. Kanal, eds., vol. 2 of Handbook of Statistics, Elsevier, 1982, pp. 285–316.
- [60] E. Demaine, F. Gomez-Martin, H. Meijer, D. Rappaport, P. Taslakian, G. Toussaint, T. Winograd, and D. Wood, The distance geometry of music, Computational Geometry, 42 (2009), pp. 429–454.
- [61] M. Deza and E. Deza, Encyclopedia of Distances, Springer, Berlin, 2009.
- [62] R. Diestel, Graph Theory, Springer, New York, 2005.
- [63] G. DIRAC, On rigid circuit graphs, Abhandlungen aus dem Mathematischen Seminar der Universität Hamburg, 25 (1961), pp. 71–76.
- [64] L. DOHERTY, K. PISTER, AND L. EL GHAOUI, Convex position estimation in wireless sensor networks, in Twentieth Annual Joint Conference of the IEEE Computer and Communications Societies, vol. 3 of INFOCOM, IEEE, 2001, pp. 1655–1663.
- [65] B. Donald, Algorithms in Structural Molecular Biology, MIT Press, Boston, 2011.
- [66] Q. Dong and Z. Wu, A linear-time algorithm for solving the molecular distance geometry problem with exact inter-atomic distances, Journal of Global Optimization, 22 (2002), pp. 365-375.
- [67] ———, A geometric build-up algorithm for solving the molecular distance geometry problem with sparse distance data, Journal of Global Optimization, 26 (2003), pp. 321–333.
- [68] A. Dress and T. Havel, Distance geometry and geometric algebra, Foundations of Physics, 23 (1993), pp. 1357–1374.
- [69] E. DZHAFAROV AND H. COLONIUS, Reconstructing distances among objects from their discriminability, Psychometrika, 71 (2006), pp. 365–386.
- [70] J. EATON, GNU Octave Manual, Network Theory Limited, 2002.
- [71] C. ECKART AND G. YOUNG, The approximation of one matrix by another of lower rank, Psychometrika, 1 (1936), pp. 211–218.
- [72] I. EMIRIS AND B. MOURRAIN, Computer algebra methods for studying and computing molecular conformations, Algorithmica, 25 (1999), pp. 372–402.

- [73] T. Eren, D. Goldenberg, W. Whiteley, Y. Yang, A. Morse, B. Anderson, and P. Belhumeur, Rigidity, computation, and randomization in network localization, IEEE Infocom Proceedings, (2004), pp. 2673–2684.
- [74] B. EVERITT AND S. RABE-HESKETH, The Analysis of Proximity Data, Arnold, London, 1997.
- [75] S. Feferman, J. Dawson, S. Kleene, G. Moore, R. Solovay, and J. van Heijenoort, eds., Kurt Gödel: Collected Works, vol. I, Oxford University Press, Oxford, 1986.
- [76] Z. FEKETE AND T. JORDÁN, Uniquely localizable networks with few anchors, in Algorithmic Aspects of Wireless Sensor Networks, S. Nikoletseas and J. Rolim, eds., vol. 4240 of LNCS, Berlin, 2006, Springer, pp. 176–183.
- [77] C. FLOUDAS AND P. PARDALOS, eds., Encyclopedia of Optimization, Springer, New York, second ed., 2009.
- [78] G. FORMAN AND J. ZAHORJAN, The challenges of mobile computing, IEEE Computer, 27 (1994), pp. 38–47.
- [79] I. FUDOS AND C. HOFFMANN, A graph-constructive approach to solving systems of geometric constraints, ACM Transactions on Graphics, 16 (1997), pp. 179–216.
- [80] M. GAREY AND D. JOHNSON, Computers and Intractability: a Guide to the Theory of NP-Completeness, Freeman and Company, New York, 1979.
- [81] K. GIBSON AND H. SCHERAGA, Energy minimization of rigid-geometry polypeptides with exactly closed disulfide loops, Journal of Computational Chemistry, 18 (1997), pp. 403–415.
- [82] H. Gluck, Almost all simply connected closed surfaces are rigid, in Geometric Topology, A. Dold and B. Eckmann, eds., vol. 438 of Lecture Notes in Mathematics, Berlin, 1975, Springer, pp. 225–239.
- [83] W. GLUNT, T. HAYDEN, S. HONG, AND J. WELLS, An alternating projection algorithm for computing the nearest Euclidean distance matrix, SIAM Journal on Matrix Analysis and Applications, 11 (1990), pp. 589-600.
- [84] S. GORTLER, A. HEALY, AND D. THURSTON, Characterizing generic global rigidity, American Journal of Mathematics, 132 (2010), pp. 897–939.
- [85] J. GOWER, Some distance properties of latent root and vector methods in multivariate analysis, Biometrika, 53 (1966), pp. 325–338.
- [86] J. GOWER, Euclidean distance geometry, Mathematical Scientist, 7 (1982), pp. 1-14.
- [87] W. GRAMACHO, A. MUCHERINO, C. LAVOR, AND N. MACULAN, A parallel BP algorithm for the discretizable distance geometry problem, in Proceedings of the Workshop on Parallel Computing and Optimization, Shanghai, 2012, IEEE, pp. 1756–1762.
- [88] S. LE GRAND, A. ELOFSSON, AND D. EISENBERG, The effect of distance-cutoff on the performance of the distance matrix error when used as a potential function to drive conformational search, in Bohr and Brunak [31], pp. 105–113.
- [89] J. Graver, Rigidity matroids, SIAM Journal on Discrete Mathematics, 4 (1991), pp. 355-368.
- [90] J. GRAVER, B. SERVATIUS, AND H. SERVATIUS, Combinatorial Rigidity, American Mathematical Society, 1993.
- [91] L. GRIPPO AND M. SCIANDRONE, On the convergence of the block nonlinear Gauss-Seidel method under convex constraints, Operations Research Letters, 26 (2000), pp. 127–136.
- [92] R. GRONE, C. JOHNSON, E. DE SÁ, AND H. WOLKOWICZ, Positive definite completions of partial Hermitian matrices, Linear Algebra and Its Applications, 58 (1984), pp. 109–124.
- [93] A. GROSSO, M. LOCATELLI, AND F. SCHOEN, Solving molecular distance geometry problems by global optimization algorithms, Computational Optimization and Applications, 43 (2009), pp. 23–27.
- [94] T. HAVEL, Metric matrix embedding in protein structure calculations, Magnetic Resonance in Chemistry, 41 (2003), pp. 537–550.
- [95] T. HAVEL, I. KUNTZ, AND G. CRIPPEN, The theory and practice of distance geometry, Bulletin of Mathematical Biology, 45 (1983), pp. 665–720.
- [96] B. HENDRICKSON, Conditions for unique graph realizations, SIAM Journal on Computing, 21 (1992), pp. 65–84.
- [97] ——, The molecule problem: exploiting structure in global optimization, SIAM Journal on Optimization, 5 (1995), pp. 835–857.
- [98] L. Henneberg, Statik der starren Systeme, Bergstræsser, Darmstadt, 1886.
- [99] L. Henneberg, Die Graphische Statik der starren Systeme, Teubner, Leipzig, 1911.
- [100] H.-X. HUANG, Z.-A. LIANG, AND P. PARDALOS, Some properties for the Euclidean distance matrix and positive semidefinite matrix completion problems, Journal of Global Optimization, 25 (2003), pp. 3–21.
- [101] K. Hunt, Kinematic Geometry of Mechanisms, Oxford University Press, Oxford, 1990.
- [102] S. IZRAILEV, F. Zhu, and D. Agrafiotis, A distance geometry heuristic for expanding the range of geometries sampled during conformational search, Journal of Computational

- Chemistry, 26 (2006), pp. 1962-1969.
- [103] B. JACKSON AND T. JORDÁN, Connected rigidity matroids and unique realization of graphs, Journal of Combinatorial Theory, Series B, 94 (2005), pp. 1–29.
- [104] ——, On the rigidity of molecular graphs, Combinatorica, 28 (2008), pp. 645–658.
- [105] ——, Graph theoretic techniques in the analysis of uniquely localizable sensor networks, in Localization Algorithms and Strategies for Wireless Sensor Networks: Monitoring and Surveillance Techniques for Target Tracking, G. Mao and B. Fidan, eds., IGI Global, 2009, pp. 146–173.
- [106] C. JOHNSON, B. KROSCHEL, AND H. WOLKOWICZ, An interior-point method for approximate positive semidefinite completions, Computational Optimization and Applications, 9 (1998), pp. 175–190.
- [107] I. Jolliffe, Principal Component Analysis, Springer, Berlin, 2nd ed., 2010.
- [108] J. KOSTROWICKI AND L. PIELA, Diffusion equation method of global minimization: performance for standard test functions, Journal of Optimization Theory and Applications, 69 (1991), pp. 269–284.
- [109] P. KRISHNAIAH AND L. KANAL, eds., Theory of multidimensional scaling, vol. 2, North-Holand, 1982.
- [110] N. KRISLOCK, Semidefinite Facial Reduction for Low-Rank Euclidean Distance Matrix Completion, PhD thesis, University of Waterloo, 2010.
- [111] N. KRISLOCK AND H. WOLKOWICZ, Explicit sensor network localization using semidefinite representations and facial reductions, SIAM Journal on Optimization, 20 (2010), pp. 2679–2708.
- [112] J. KRUSKAL, Multidimensional scaling by optimizing goodness of fit to a nonmetric hypothesis, Psychometrika, 29 (1964), pp. 1–27.
- [113] ——, Nonmetric multidimensional scaling: a numerical method, Psychometrika, 29 (1964), pp. 115–129.
- [114] S. KUCHERENKO, P. BELOTTI, L. LIBERTI, AND N. MACULAN, New formulations for the kissing number problem, Discrete Applied Mathematics, 155 (2007), pp. 1837–1841.
- [115] S. KUCHERENKO AND YU. SYTSKO, Application of deterministic low-discrepancy sequences in global optimization, Computational Optimization and Applications, 30 (2004), pp. 297– 318
- [116] G. LAMAN, On graphs and rigidity of plane skeletal structures, Journal of Engineering Mathematics, 4 (1970), pp. 331–340.
- [117] M. LAURENT, Cuts, matrix completions and graph rigidity, Mathematical Programming, 79 (1997), pp. 255–283.
- [118] ———, Polynomial instances of the positive semidefinite and Euclidean distance matrix completion problems, SIAM Journal of Matrix Analysis and Applications, 22 (2000), pp. 874–894.
- [119] ——, Matrix completion problems, in Floudas and Pardalos [77], pp. 1967–1975.
- [120] C. LAVOR, On generating instances for the molecular distance geometry problem, in Global Optimization: from Theory to Implementation, L. Liberti and N. Maculan, eds., Springer, Berlin, 2006, pp. 405–414.
- [121] C. LAVOR, J. LEE, A. LEE-ST. JOHN, L. LIBERTI, A. MUCHERINO, AND M. SVIRIDENKO, Discretization orders for distance geometry problems, Optimization Letters, 6 (2012), pp. 783–796.
- [122] C. LAVOR, L. LIBERTI, AND N. MACULAN, Grover's algorithm applied to the molecular distance geometry problem, in Proc. of VII Brazilian Congress of Neural Networks, Natal, Brazil, 2005.
- [123] ——, Computational experience with the molecular distance geometry problem, in Global Optimization: Scientific and Engineering Case Studies, J. Pintér, ed., Springer, Berlin, 2006, pp. 213–225.
- [124] ——, The discretizable molecular distance geometry problem, Tech. Report q-bio/0608012, arXiv, 2006.
- [125] C. LAVOR, L. LIBERTI, AND N. MACULAN, Molecular distance geometry problem, in Floudas and Pardalos [77], pp. 2305–2311.
- [126] ——, A note on "a branch-and-prune algorithm for the molecular distance geometry problem", International Transactions in Operational Research, 18 (2011), pp. 751–752.
- [127] C. LAVOR, L. LIBERTI, N. MACULAN, AND A. MUCHERINO, The discretizable molecular distance geometry problem, Computational Optimization and Applications, 52 (2012), pp. 115–146.
- [128] ——, Recent advances on the discretizable molecular distance geometry problem, European Journal of Operational Research, 219 (2012), pp. 698–706.
- [129] C. LAVOR, L. LIBERTI, AND A. MUCHERINO, The interval Branch-and-Prune algorithm for

- the discretizable molecular distance geometry problem with inexact distances, Journal of Global Optimization, (DOI:10.1007/s10898-011-9799-6).
- [130] C. LAVOR, L. LIBERTI, A. MUCHERINO, AND N. MACULAN, On a discretizable subclass of instances of the molecular distance geometry problem, in Proceedings of the 24th Annual ACM Symposium on Applied Computing, D. Shin, ed., ACM, 2009, pp. 804–805.
- [131] C. LAVOR, A. MUCHERINO, L. LIBERTI, AND N. MACULAN, An artificial backbone of hydrogens for finding the conformation of protein molecules, in Proceedings of the Computational Structural Bioinformatics Workshop, Washington D.C., USA, 2009, IEEE, pp. 152–155.
- [132] ——, Computing artificial backbones of hydrogen atoms in order to discover protein backbones, in Proceedings of the International Multiconference on Computer Science and Information Technology, Mragowo, Poland, 2009, IEEE, pp. 751–756.
- [133] C. LAVOR, A. MUCHERINO, L. LIBERTI, AND N. MACULAN, Discrete approaches for solving molecular distance geometry problems using NMR data, International Journal of Computational Biosciences, 1 (2010), pp. 88–94.
- [134] ——, On the solution of molecular distance geometry problems with interval data, in Proceedings of the International Workshop on Computational Proteomics, Hong Kong, 2010, IEEE, pp. 77–82.
- [135] ———, On the computation of protein backbones by using artificial backbones of hydrogens, Journal of Global Optimization, 50 (2011), pp. 329–344.
- [136] ——, Finding low-energy homopolymer conformations by a discrete approach, in Proceedings of the Global Optimization Workshop, D. Aloise et al., ed., Natal, 2012, UFRN.
- [137] J. LEE AND M. VERLEYSEN, Nonlinear Dimensionality Reduction, Springer, Berlin, 2010.
- [138] N.-H. LEUNG AND K.-C. TOH, An SDP-based divide-and-conquer algorithm for large-scale noisy anchor-free graph realization, SIAM Journal on Scientific Computation, 31 (2009), pp. 4351-4372.
- [139] L. LIBERTI, Reformulation and Convex Relaxation Techniques for Global Optimization, PhD thesis, Imperial College London, UK, Mar. 2004.
- [140] L. Liberti, Reformulations in mathematical programming: Definitions and systematics, RAIRO-RO, 43 (2009), pp. 55–86.
- [141] L. LIBERTI AND M. DRAŽIC, Variable neighbourhood search for the global optimization of constrained NLPs, in Proceedings of GO Workshop, Almeria, Spain, 2005.
- [142] L. LIBERTI AND S. KUCHERENKO, Comparison of deterministic and stochastic approaches to global optimization, Tech. Report 2004.25, DEI, Politecnico di Milano, July 2004.
- [143] L. LIBERTI AND C. LAVOR, On a relationship between graph realizability and distance matrix completion, in Optimization theory, decision making, and operational research applications, A. Migdalas, ed., Proceedings in Mathematics, Berlin, to appear, Springer.
- [144] L. LIBERTI, C. LAVOR, AND N. MACULAN, A branch-and-prune algorithm for the molecular distance geometry problem, International Transactions in Operational Research, 15 (2008), pp. 1–17.
- [145] L. LIBERTI, C. LAVOR, N. MACULAN, AND F. MARINELLI, Double variable neighbourhood search with smoothing for the molecular distance geometry problem, Journal of Global Optimization, 43 (2009), pp. 207–218.
- [146] L. LIBERTI, C. LAVOR, AND A. MUCHERINO, The discretizable molecular distance geometry problem seems easier on proteins, in Mucherino et al. [171].
- [147] L. LIBERTI, C. LAVOR, A. MUCHERINO, AND N. MACULAN, Molecular distance geometry methods: from continuous to discrete, International Transactions in Operational Research, 18 (2010), pp. 33–51.
- [148] L. LIBERTI, B. MASSON, C. LAVOR, J. LEE, AND A. MUCHERINO, On the number of solutions of the discretizable molecular distance geometry problem, Tech. Report 1010.1834v1[cs.DM], arXiv. 2010.
- [149] ——, On the number of realizations of certain Henneberg graphs arising in protein conformation, Discrete Applied Mathematics, (submitted).
- [150] L. LIBERTI, B. MASSON, C. LAVOR, AND A. MUCHERINO, Branch-and-Prune trees with bounded width, in Proceedings of Cologne/Twente Workshop, G. Nicosia and A. Pacifici, eds., Rome, 2011, Università di Roma 2 — Tor Vergata.
- [151] L. LIBERTI, B. MASSON, J. LEE, C. LAVOR, AND A. MUCHERINO, On the number of solutions of the discretizable molecular distance geometry problem, in Combinatorial Optimization, Constraints and Applications (COCOA11), vol. 6831 of LNCS, New York, 2011, Springer, pp. 322–342.
- [152] L. LIBERTI, P. TSIAKIS, B. KEEPING, AND C. PANTELIDES, $oo\mathcal{OPS}$, Centre for Process Systems Engineering, Chemical Engineering Department, Imperial College, London, UK, 2001.
- [153] L. LOVÁSZ AND Y. YEMINI, On generic rigidity in the plane, SIAM Journal on Algebraic and

- Discrete Methods, 3 (1982), pp. 91-98.
- [154] Y. MA AND Y. FU (EDS.), Manifold Learning Theory and Applications, CRC Press, Boca Raton, 2012.
- [155] T. Malliavin, A. Mucherino, and M. Nilges, Distance geometry in structural biology, in Mucherino et al. [171].
- [156] D. MANOCHA AND J. CANNY, Efficient inverse kinematics for general 6r manipulators, IEEE Transactions on Robotics and Automation, 10 (1994), pp. 648–657.
- [157] J. MAXWELL, On reciprocal figures and diagrams of forces, Philosophical Magazine, 27 (1864), pp. 250–261.
- [158] ———, On the calculation of the equilibrium and stiffness of frames, Philosophical Magazine, 27 (1864), pp. 294–299.
- [159] K. Menger, Untersuchungen über allgemeine Metrik, Mathematische Annalen, 100 (1928), pp. 75–163.
- [160] K. Menger, New foundation of Euclidean geometry, American Journal of Mathematics, 53 (1931), pp. 721–745.
- [161] B. MISHRA, Computational real algebraic geometry, in Handbook of Discrete and Computational Geometry, J. Goodman and J. O'Rourke, eds., CRC Press, Boca Raton, 2nd ed., 2004, pp. 743–764.
- [162] J. Moré and Z. Wu, Global continuation for distance geometry problems, SIAM Journal of Optimization, 7 (1997), pp. 814–846.
- [163] ——, Distance geometry optimization for protein structures, Journal of Global Optimization, 15 (1999), pp. 219–234.
- [164] A. MUCHERINO AND C. LAVOR, The branch and prune algorithm for the molecular distance geometry problem with inexact distances, in Proceedings of the International Conference on Computational Biology, vol. 58, World Academy of Science, Engineering and Technology, 2009, pp. 349–353.
- [165] A. MUCHERINO, C. LAVOR, AND L. LIBERTI, A symmetry-driven BP algorithm for the discretizable molecular distance geometry problem, in Proceedings of Computationl Structural Bioinformatics Workshop, IEEE, 2011, pp. 390–395.
- [166] ——, Exploiting symmetry properties of the discretizable molecular distance geometry problem, Journal of Bioinformatics and Computational Biology, 10 (2012), pp. 1242009(1–15).
- [167] ——, The discretizable distance geometry problem, Optimization Letters (DOI:10.1007/s11590-011-0358-3).
- [168] A. MUCHERINO, C. LAVOR, L. LIBERTI, AND N. MACULAN, On the definition of artificial backbones for the discretizable molecular distance geometry problem, Mathematica Balkanica, 23 (2009), pp. 289–302.
- [169] ——, Strategies for solving distance geometry problems with inexact distances by discrete approaches, in Proceedings of the Toulouse Global Optimization workshop, S. Cafieri, E. Hendrix, L. Liberti, and F. Messine, eds., Toulouse, 2010, pp. 93–96.
- [170] ———, On the discretization of distance geometry problems, in Proceedings of the Conference on Mathematics of Distances and Applications, M. Deza et al., ed., Varna, 2012, ITHEA.
- [171] A. MUCHERINO, C. LAVOR, L. LIBERTI, AND N. MACULAN, eds., Distance Geometry: Theory, Methods, and Applications, Springer, New York, to appear.
- [172] A. Mucherino, C. Lavor, L. Liberti, and E-G. Talbi, A parallel version of the branch $\mathcal E$ prune algorithm for the molecular distance geometry problem, in ACS/IEEE International Conference on Computer Systems and Applications (AICCSA10), Hammamet, Tunisia, 2010, IEEE, pp. 1–6.
- [173] A. MUCHERINO, C. LAVOR, AND N. MACULAN, The molecular distance geometry problem applied to protein conformations, in Proceedings of the 8th Cologne-Twente Workshop on Graphs and Combinatorial Optimization, S. Cafieri, A. Mucherino, G. Nannicini, F. Tarissan, and L. Liberti, eds., Paris, 2009, École Polytechnique, pp. 337–340.
- [174] A. MUCHERINO, C. LAVOR, T. MALLIAVIN, L. LIBERTI, M. NILGES, AND N. MACULAN, Influence of pruning devices on the solution of molecular distance geometry problems, in Experimental Algorithms, P. Pardalos and S. Rebennack, eds., vol. 6630 of LNCS, Berlin, 2011, Springer, pp. 206–217.
- [175] A. MUCHERINO, L. LIBERTI, AND C. LAVOR, MD-jeep: an implementation of a branch-and-prune algorithm for distance geometry problems, in Mathematical Software, K. Fukuda, J. van der Hoeven, M. Joswig, and N. Takayama, eds., vol. 6327 of LNCS, New York, 2010, Springer, pp. 186–197.
- [176] A. MUCHERINO, L. LIBERTI, C. LAVOR, AND N. MACULAN, Comparisons between an exact and a metaheuristic algorithm for the molecular distance geometry problem, in Proceedings of the Genetic and Evolutionary Computation Conference, F. Rothlauf, ed., Montreal,

- 2009, ACM, pp. 333-340.
- [177] J. Nielsen and B. Roth, On the kinematic analysis of robotic mechanisms, International Journal of Robotics Research, 18 (1999), pp. 1147–1160.
- [178] M. NILGES, M. MACIAS, S. O'DONOGHUE, AND H. OSCHKINAT, Automated NOESY interpretation with ambiguous distance restraints: The refined NMR solution structure of the Pleckstrin homology domain from β -spectrin, Journal of Molecular Biology, 269 (1997), pp. 408–422.
- [179] P. NUCCI, L. NOGUEIRA, AND C. LAVOR, Solving the discretizable molecular distance geometry problem by multiple realization trees, in Mucherino et al. [171].
- [180] M. Petitjean, Sphere unions and intersections and some of their applications in molecular modeling, in Mucherino et al. [171].
- [181] T.K. PONG AND P. TSENG, (Robust) edge-based semidefinite programming relaxation of sensor network localization, Mathematical Programming A, (DOI:10.1007/s10107-009-0338-x).
- [182] J. PORTA, L. ROS, AND F. THOMAS, Inverse kinematics by distance matrix completion, in Proceedings of the 12th International Workshop on Computational Kinematics, 2005, pp. 1–9.
- [183] J. PORTA, L. ROS, F. THOMAS, AND C. TORRAS, A branch-and-prune solver for distance constraints, IEEE Transactions on Robotics, 21 (2005), pp. 176–187.
- [184] R. RAO, A. ASAITHAMBI, AND S. AGRAWAL, Inverse kinematic solution of robot manipulators using interval analysis, ASME Journal of Mechanical Design, 120 (1998), pp. 147–150.
- [185] R. REAMS, G. CHATHAM, W. GLUNT, D. McDonald, and T. Hayden, Determining protein structure using the distance geometry program APA, Computers and Chemistry, 23 (1999), pp. 153–163.
- [186] A. RECSKI, A network theory approach to the rigidity of skeletal structures. Part 2. Laman's theorem and topological formulae, Discrete Applied Mathematics, 8 (1984), pp. 63–68.
- [187] N. ROJAS, Distance-based formulations for the position analysis of kinematic chains, PhD thesis, Universitat Politecnica de Catalunya, 1989.
- [188] D. ROSE, R. TARJAN, AND G. LUEKER, Algorithmic aspects of vertex elimination on graphs, SIAM Journal on Computing, 5 (1976), pp. 266–283.
- [189] B. ROTH, Rigid and flexible frameworks, American Mathematical Monthly, 88 (1981), pp. 6–21.
- [190] B. ROTH AND F. FREUDENSTEIN, Synthesis of path-generating mechanisms by numerical methods, Journal of Engineering for Industry, 85 (1963), pp. 298–307.
- [191] S. SALLAUME, S. MARTINS, L. OCHI, W. GRAMACHO, C. LAVOR, AND L. LIBERTI, A discrete search algorithm for finding the structure of protein backbones and side chains, International Journal of Bioinformatics Research and Applications, (accepted).
- [192] R. SANTANA, P. LARRA NAGA, AND J. LOZANO, Side chain placement using estimation of distribution algorithms, Artificial Intelligence in Medicine, 39 (2007), pp. 49–63.
- [193] C. SAVIOTTI, Nouvelles méthodes pour le calcul des travures réticulaires, in Appendix to L. Cremona, "Les figures réciproques en statique graphique", Gauthier-Villars, Paris, 1885, pp. 37–100.
- [194] ———, La statica grafica: Lezioni, U. Hoepli, Milano, 1888.
- [195] A. SAVVIDES, C.-C. HAN, AND M. STRIVASTAVA, Dynamic fine-grained localization in ad-hoc networks of sensors, in Proceedings of the 7th annual international conference on Mobile computing and networking, MobiCom '01, New York, NY, USA, 2001, ACM, pp. 166–179.
- [196] J. SAXE, Embeddability of weighted graphs in k-space is strongly NP-hard, Proceedings of 17th Allerton Conference in Communications, Control and Computing, (1979), pp. 480–489.
- [197] T. SCHLICK, Molecular modelling and simulation: an interdisciplinary guide, Springer, New York, 2002.
- [198] I. Schoenberg, Remarks to Maurice Fréchet's article "Sur la définition axiomatique d'une classe d'espaces distanciés vectoriellement applicable sur l'espace de Hilbert", Annals of Mathematics, 36 (1935), pp. 724-732.
- [199] B. Servatius and H. Servatius, Generic and abstract rigidity, in Rigidity Theory and Applications, M. Thorpe and P. Duxbury, eds., Fundamental Materials Research, Springer, New York, 2002, pp. 1–19.
- [200] R. Shepard, The analysis of proximities: multidimensional scaling with an unknown distance function, Part I, Psychometrika, 27 (1962), pp. 125–140.
- [201] ——, The analysis of proximities: multidimensional scaling with an unknown distance function, Part II, Psychometrika, 27 (1962), pp. 219–246.
- [202] ——, Metric structures in ordinal data, Journal of Mathematical Psychology, 3 (1966), pp. 287–315.
- [203] A. SINGER, Angular synchronization by eigenverctors and semidefinite programming, Applied

- and Computational Harmonic Analysis, 30 (2011), pp. 20-36.
- [204] A. SINGER AND M. CUCURINGU, Uniqueness of low-rank matrix completion by rigidity theory, SIAM Journal of Matrix Analysis and Applications, 31 (2010), pp. 1621–1641.
- [205] A. SINGER, Z. ZHAO, Y. SHKOLNISKY, AND R. HADANI, Viewing angle classification of cryoelectron microscopy images using eigenvectors, SIAM Journal on Imaging Sciences, 4 (2011), pp. 543-572.
- [206] M. SIPPL AND H. SCHERAGA, Solution of the embedding problem and decomposition of symmetric matrices, Proceedings of the National Academy of Sciences, 82 (1985), pp. 2197–2201.
- [207] ——, Cayley-Menger coordinates, Proceedings of the National Academy of Sciences, 83 (1986), pp. 2283–2287.
- [208] M. SITHARAM AND Y. ZHOU, A tractable, approximate, combinatorial 3D rigidity characterization, in Fifth Workshop on Automated Deduction in Geometry, 2004.
- [209] A. Man-Cho So and Y. Ye, Theory of semidefinite programming for sensor network localization, Mathematical Programming B, 109 (2007), pp. 367–384.
- [210] M. SOUZA, A. XAVIER, C. LAVOR, AND N. MACULAN, Hyperbolic smoothing and penalty techniques applied to molecular structure determination, Operations Research Letters, 39 (2011), pp. 461–465.
- [211] C. Stumpf, Tonpsychologie, vol. I, Hirzel, Leipzig, 1883.
- [212] ——, Tonpsychologie, vol. II, Hirzel, Leipzig, 1890.
- [213] J. Sylvester, Chemistry and algebra, Nature, 17 (1877), pp. 284-284.
- [214] Y. TAKANE, F. YOUNG, AND J. DE LEEUW, Nonmetric individual differences in multidimensional scaling: an alternating least squares method with optimal scaling features, Psychometrika, 42 (1977), pp. 7–67.
- [215] T.-S. Tay, On the generic rigidity of bar-frameworks, Advances in Applied Mathematics, 23 (1999), pp. 14–28.
- [216] T.-S. TAY AND W. WHITELEY, Generating isostatic frameworks, Structural Topology, 11 (1985), pp. 21–69.
- [217] J. TENENBAUM, V. DE SILVA, AND J. LANGFORD, A global geometric framework for nonlinear dimensionality reduction, Science, 290 (2000), pp. 2319–2322.
- [218] F. THOMAS, J. PORTA, AND L. ROS, Distance constraints solved geometrically, in Advances in Robot Kinematics, G. Galletti and J. Lenarcic, eds., Kluwer, Dordrecht, 2004, pp. 123– 132
- [219] C. THOMASSEN, The graph genus problem is NP-complete, Journal of Algorithms, 10 (1989), pp. 568–576.
- [220] D. TOLANI, A. GOSWAMI, AND N. BADLER, Real-time inverse kinematics techniques for anthropomorphic limbs, Graphical Models, 62 (2000), pp. 353–388.
- [221] W. Torgerson, Theory and Methods of Scaling, Wiley, New York, 1958.
- [222] L. TSAI AND A. MORGAN, Solving the kinematics of the most general six- and five-degree-of-freedom manipulators by continuation methods, Journal of Mechanisms, Transmissions, and Automation in Design, 107 (1985), pp. 189–200.
- [223] P. TSENG, Convergence of a Block Coordinate Descent Method for Nondifferentiable Minimization, Journal of Optimization Theory and Applications, 109 (2001), pp. 475–494.
- [224] P. TSENG, Second-order cone programming relaxations of sensor network localizations, SIAM Journal of Optimization, 18 (2007), pp. 156–185.
- [225] A. ŽILINSKAS AND J. ŽILINSKAS, Branch and bound algorithm for multidimensional scaling with city-block metric, Journal of Global Optimization, 43 (2009), pp. 357–372.
- [226] P. Varignon, Nouvelle Mécanique, Claude Jombert, Paris, 1725.
- [227] Z. VOLLER AND Z. Wu, Distance geometry methods for protein structure determination, in Mucherino et al. [171].
- [228] P. VON RAGUE, P. SCHREINER, N. ALLINGER, T. CLARK, J. GASTEIGER, P. KOLLMAN, AND H. SCHAEFER, eds., Distance geometry: theory, algorithms, and chemical applications, Wiley, 1988.
- [229] C. Wampler, A. Morgan, and A. Sommese, Numerical continuation methods for solving polynomial systems arising in kinematics, Journal of Mechanical Design, 112 (1990), pp. 59-68.
- [230] Z. WANG, S. ZHENG, Y. YE, AND S. BOYD, Further relaxations of the semidefinite programming approach to sensor network localization, SIAM Journal of Optimization, 19 (2008), pp. 655–673.
- [231] M. WEISER, Some computer science issues in ubiquitous computing, Communications of the ACM, 36 (1993), pp. 75–84.
- [232] W. WHITELEY, Infinitesimally rigid polyhedra. I. Statics of frameworks, Transactions of the American Mathematical Society, 285 (1984), pp. 431–465.

- [233] ———, Rigidity and scene analysis, in Handbook of Discrete and Computational Geometry, J. Goodman and J. O'Rourke, eds., CRC Press, 2004.
- [234] G. WILLIAMS, J. DUGAN, AND R. ALTMAN, Constrained global optimization for estimating molecular structure from atomic distances, Journal of Computational Biology, 8 (2001), pp. 523–547.
- [235] D. Wu And Z. Wu, An updated geometric build-up algorithm for solving the molecular distance geometry problem with sparse distance data, Journal of Global Optimization, 37 (2007), pp. 661–673.
- [236] D. Wu, Z. Wu, and Y. Yuan, Rigid versus unique determination of protein structures with geometric buildup, Optimization Letters, 2 (2008), pp. 319–331.
- [237] K. WÜTHRICH, Protein structure determination in solution by nuclear magnetic resonance spectroscopy, Science, 243 (1989), pp. 45–50.
- [238] K. WÜTHRICH, M. BILLETER, AND W. BRAUN, Pseudo-structures for the 20 common amino acids for use in studies of protein conformations by measurements of intramolecular proton-proton distance constraints with nuclear magnetic resonance, Journal of Molecular Biology, 169 (1983), pp. 949–961.
- [239] H. Xu, S. Izrailev, and D. Agrafiotis, Conformational sampling by self-organization, Journal of Chemical Information and Computer Sciences, 43 (2003), pp. 1186–1191.
- [240] L. YANG, Solving spatial constraints with global distance coordinate system, Journal of Computational Geometry and Applications, 16 (2006), pp. 533–547.
- [241] Y. Yemini, The positioning problem a draft of an intermediate summary, in Proceedings of the Conference on Distributed Sensor Networks, Pittsburgh, 1978, Carnegie-Mellon University, pp. 137–145.
- [242] ———, Some theoretical aspects of position-location problems, in Proceedings of the 20th Annual Symposium on the Foundations of Computer Science, IEEE, 1979, pp. 1–8.
- [243] M. ZHANG, R. WHITE, L. WANG, R. GOLDMAN, L. KAVRAKI, AND B. HASSETT, Improving conformational searches by geometric screening, Bioinformatics, 21 (2005), pp. 624–630.
- [244] Z. Zhu, A. Man-Cho So, and Y. Ye, Universal rigidity and edge sparsification for sensor network localization, SIAM Journal on Optimization, 20 (2010), pp. 3059–3081.